

Data Analytics

Superstore

Search

Tables

- right for profit top 1
- right for quantity top 1
- Row ID
- Segment
- Set 1
- Set 2
- Set 3
- Set 4
- Ship Date
- Ship Mode
- State
- Sub-Category
- union for profit b
- union for sales b
- Measure Names
- calculation 1
- calculation 2
- Discount
- Profit
- Quantity
- Sales

Pages

Columns

SUM(Sales)

Rows

Product Name

Filters

Product Name

Marks

Automatic

Color

Size

Label

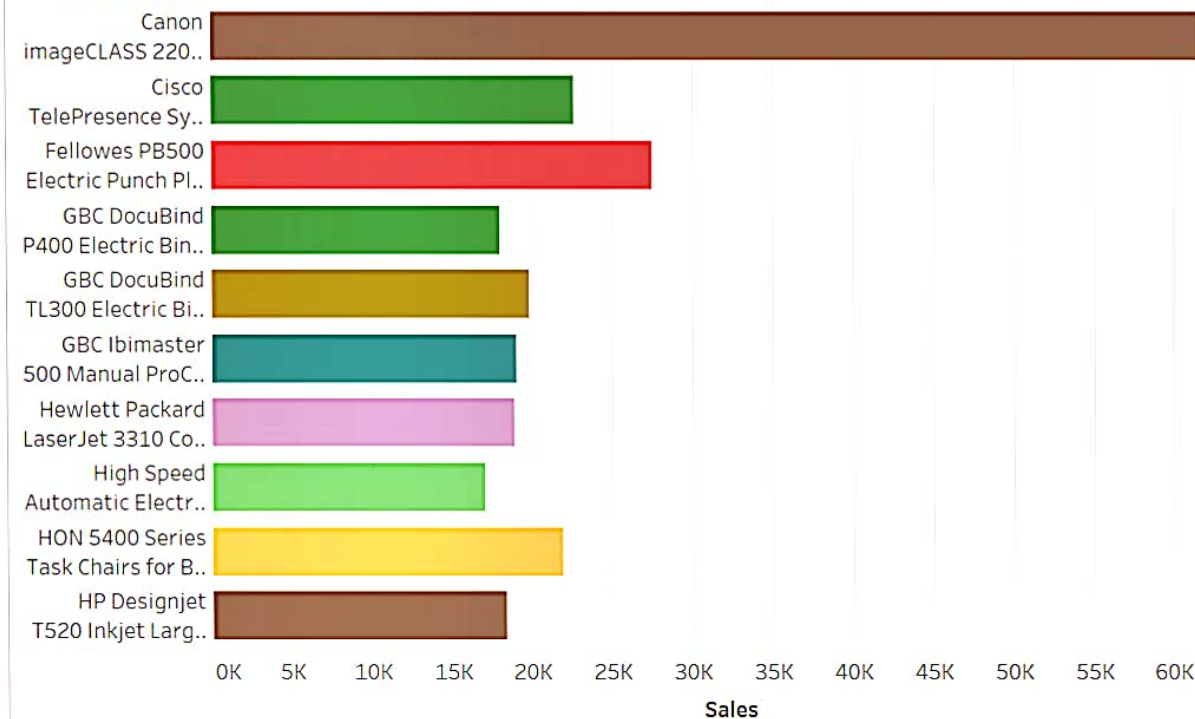
Detail

Tooltip

Product Name

top performing sales

Product Name



Product Name

- Canon imageCLASS 22..
- Cisco TelePresence Sy..
- Fellowes PB500 Electr..
- GBC DocuBind P400 El..
- GBC DocuBind TL300 ..
- GBC Ibimaster 500 Ma..
- Hewlett Packard Lase..
- High Speed Automatic..
- HON 5400 Series Task..
- HP Designjet T520 Ink..

Data Source

top performing sales

high value customers

calculation field

calculation field 2

percentage total

running total

rank

union

intersect

left

right

10 marks 10 rows by 1 column SUM(Sales): 244,620

Type here to search

35°C Partly sunny

05:00 PM
04-03-2024

Data Analytics

Superstore

Search

Tables

right for profit top 1

right for quantity top 1

Row ID

Segment

Set 1

Set 2

Set 3

Set 4

Ship Date

Ship Mode

State

Sub-Category

union for profit by top 10

union for sales by top 10

Measure Names

calculation 1

calculation 2

Discount

Profit

Quantity

Sales

Pages

Columns

SUM(Quantity)

Rows

Customer Name

Filters

Customer Name

Marks

Automatic

Color

Size

Label

Detail

Tooltip

Customer Name

high value customers

Customer Name

Cassandra Brandow

Chloris Kastensmidt

Edward Hooks

Emily Phan

John Lee

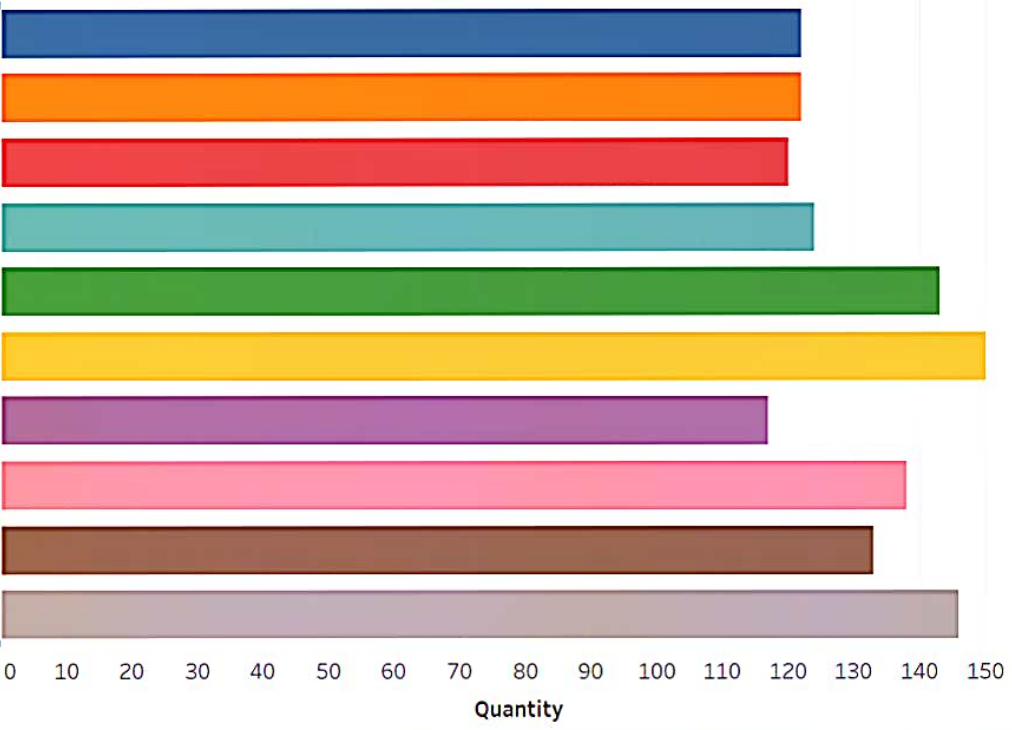
Jonathan Doherty

Matt Abelman

Paul Prost

Steven Cartwright

William Brown

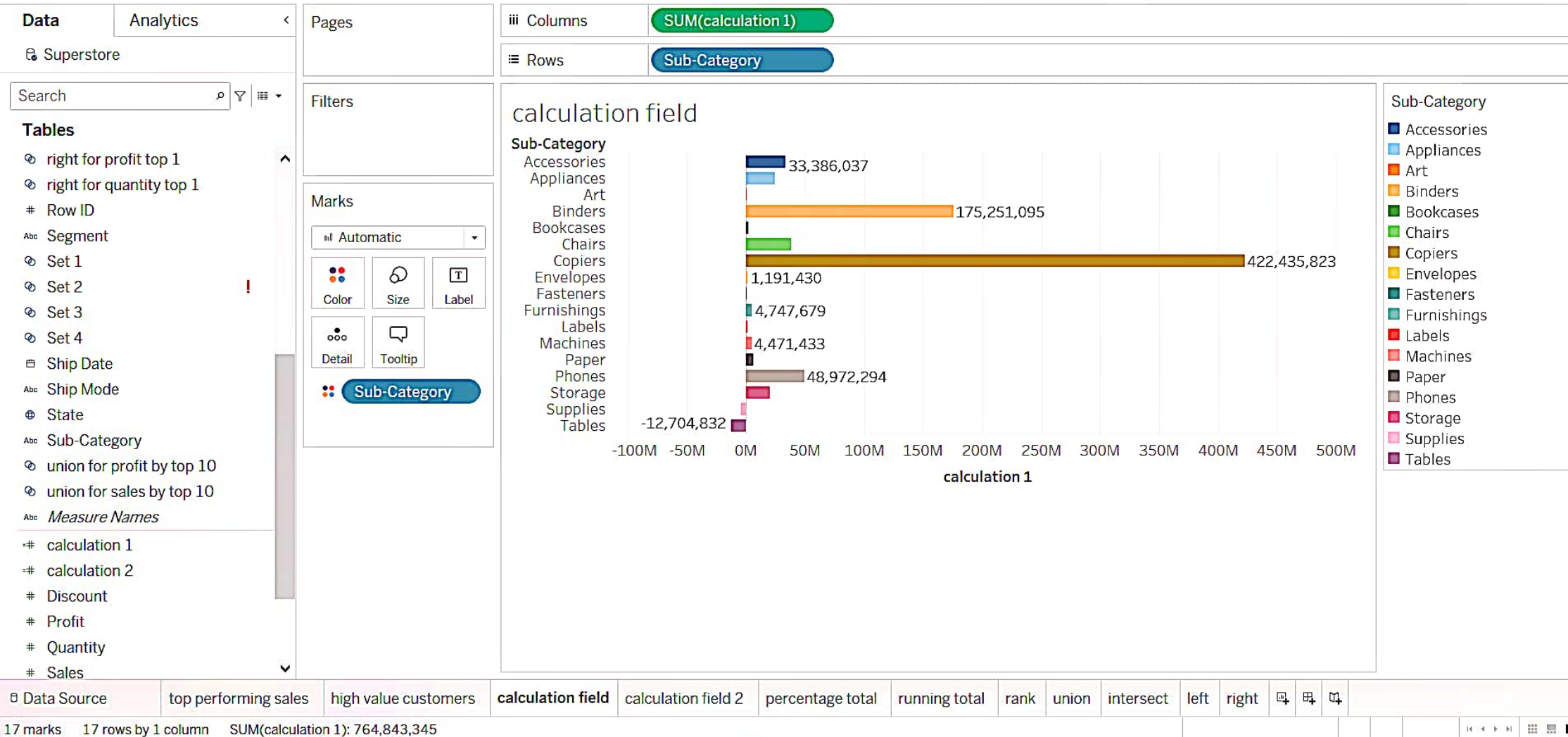


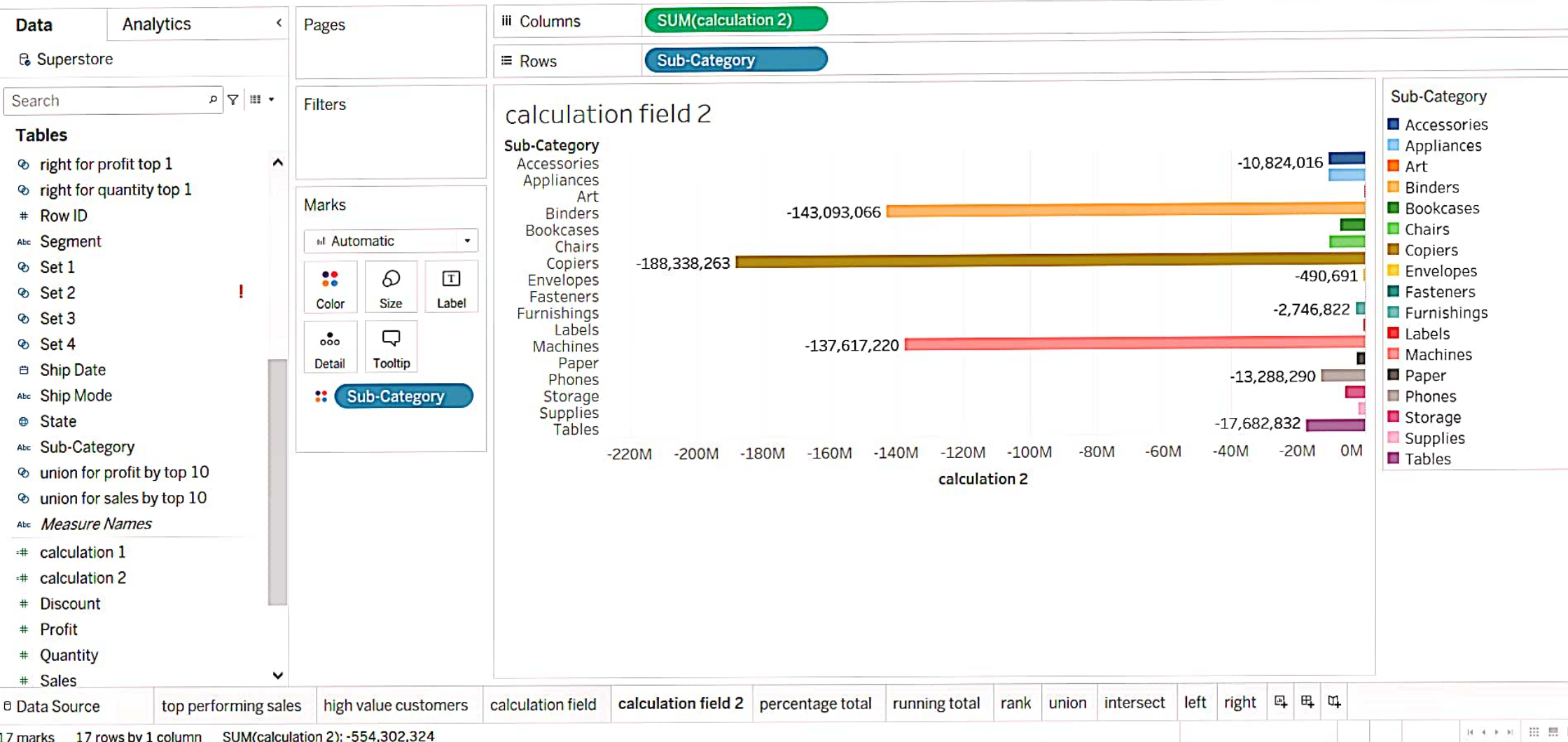
Customer Name

- Cassandra Brandow
- Chloris Kastensmidt
- Edward Hooks
- Emily Phan
- John Lee
- Jonathan Doherty
- Matt Abelman
- Paul Prost
- Steven Cartwright
- William Brown

Data Source top performing sales high value customers calculation field calculation field 2 percentage total running total rank union intersect left right

10 marks 10 rows by 1 column SUM(Quantity): 1,315





Data Analytics

Superstore

Search

Tables

- right for profit top 1
- right for quantity top 1
- Row ID
- Segment
- Set 1
- Set 2
- Set 3
- Set 4
- Ship Date
- Ship Mode
- State
- Sub-Category
- union for profit by top 10
- union for sales by top 10
- Measure Names
- calculation 1
- calculation 2
- Discount
- Profit
- Quantity
- Sales

Pages

Filters

Marks

All

SUM(Sales)

SUM(Sales) (2)

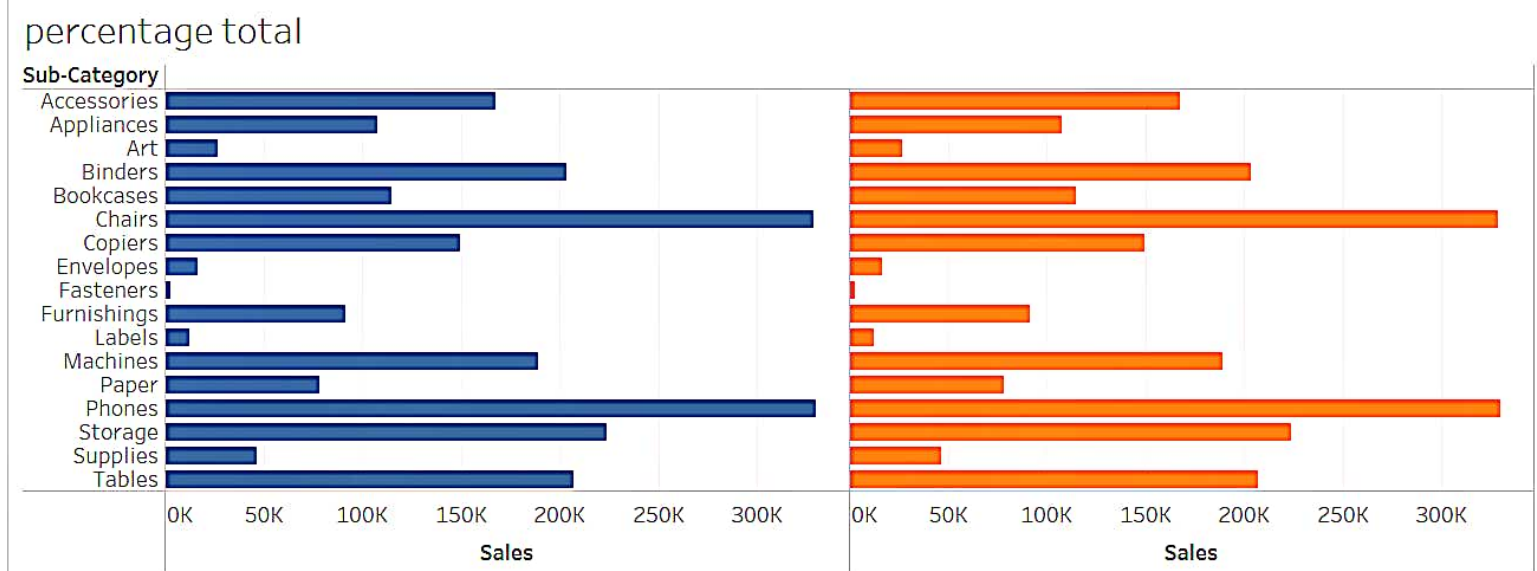
Automatic

Color Size Label

Detail Tooltip

Columns SUM(Sales) SUM(Sales)

Rows Sub-Category



Data Analytics

Superstore

Search

Tables

- right for profit top 1
- right for quantity top 1
- Row ID
- Segment
- Set 1
- Set 2
- Set 3
- Set 4
- Ship Date
- Ship Mode
- State
- Sub-Category
- union for profit by top 10
- union for sales by top 10
- Measure Names
- calculation 1
- calculation 2
- Discount
- Profit
- Quantity
- Sales

Pages

Columns

Measure Names

Rows

YEAR(Order Date)

Filters

Measure Names

Marks

Automatic

Color

Size

Text

Detail

Tooltip

SUM(Profit)

Measure Values

Measure Values

SUM(Profit)

SUM(Sales)

running total

Year of..	Profit	Running Sum of Sales along Year of Orde..
2014	49,544	484,247
2015	61,619	954,780
2016	81,795	1,563,986
2017	93,439	2,297,201

Data Source

top performing sales

high value customers

calculation field

calculation field 2

percentage total

running total


rank

union

intersect

left

right



3 marks 4 rows by 2 columns SUM of Measure Values: 5,586,611

Pages

Filters

Measure Names

Marks

Automatic

Color

Size

Text

Detail

Tooltip

Measure Values

Measure Values

SUM(Profit)

SUM(Profit)

iii Columns

Measure Names

Rows

Sub-Category

rank

Sub-Catego..	Profit	Rank o..
Accessories	41,937	3
Appliances	18,138	8
Art	6,528	11
Binders	30,222	5
Bookcases	-3,473	16
Chairs	26,590	6
Copiers	55,618	1
Envelopes	6,964	10
Fasteners	950	14
Furnishings	13,059	9
Labels	5,546	12
Machines	3,385	13
Paper	34,054	4
Phones	44,516	2
Storage	21,279	7
Supplies	-1,189	15
Tables	-17,725	17

Data Analytics

Superstore

Search

Tables

- right for profit top 1
- right for quantity top 1

Row ID

Segment

Set 1

Set 2

Set 3

Set 4

Ship Date

Ship Mode

State

Sub-Category

union for profit by top 10

union for sales by top 10

Measure Names

calculation 1

calculation 2

Discount

Profit

Quantity

Sales

Pages

Filters

IN/OUT(Set 1): In

Marks

All

Automatic

Color

Size

Label

Detail

Tooltip

SUM(Profit)

SUM(Sales)

SUM(Profit)

Columns

SUM(Sales)

SUM(Profit)

Rows

Customer Name

union

Customer Name

Sean Miller

Tamara Chand

Raymond Buch

Tom Ashbrook

Adrian Barton

Ken Lonsdale

Sanjit Chand

Hunter Lopez

Sanjit Engle

Christopher Con..

Christopher Mar..

Daniel Raglin

Keith Dawkins

Andy Reiter

0K

5K

10K

15K

20K

25K

-2K

0K

2K

4K

6K

8K

Sales

Profit

SUM(Profit)

-1,981

8,981

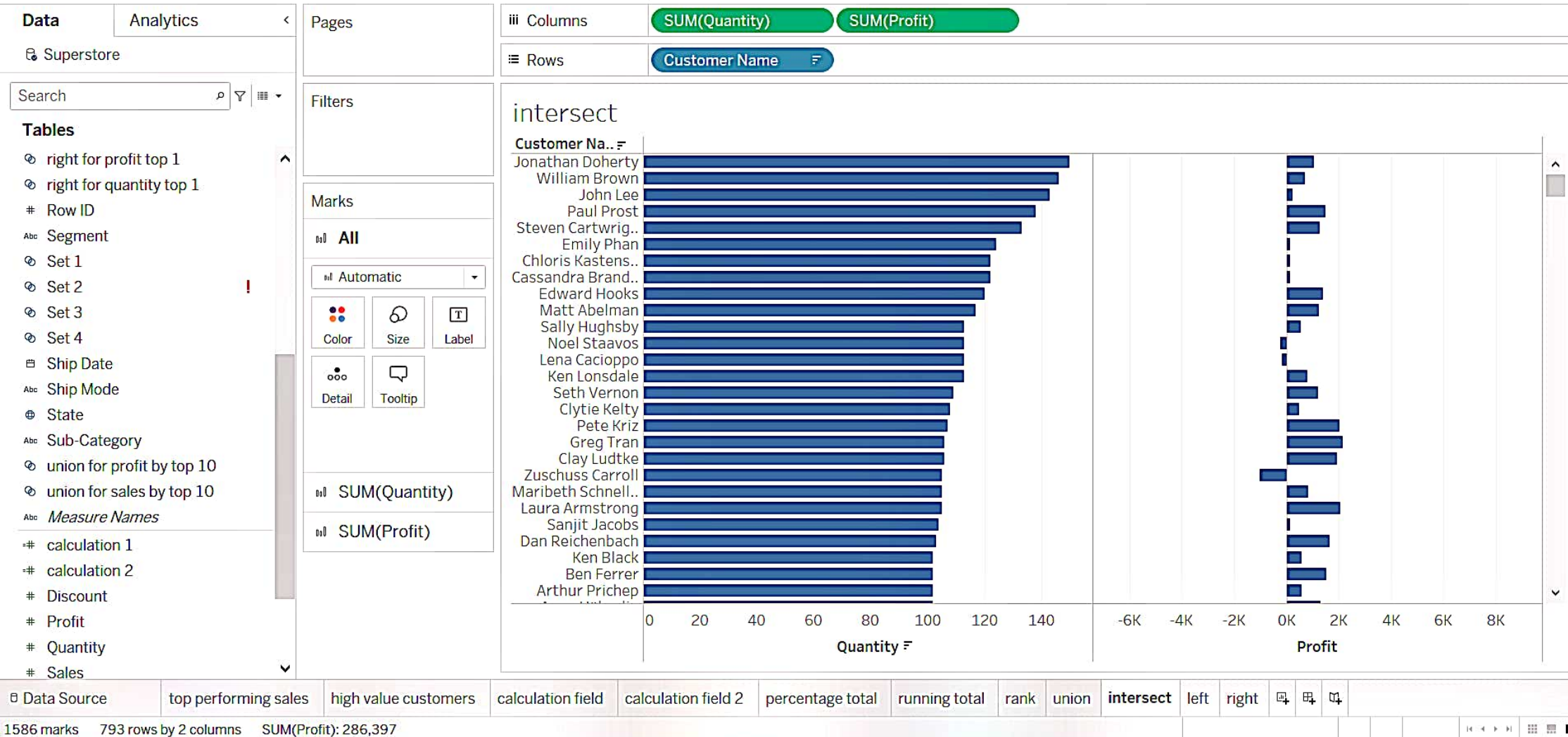
Data Source top performing sales high value customers calculation field calculation field 2 percentage total running total rank union intersect left right

28 marks 14 rows by 2 columns SUM(Profit): 53,832

Type here to search

35°C Partly sunny

05:12 PM
04-03-2024



Data Analytics

Superstore

Search

Tables

- Row ID
- Segment
- Set 1
- Set 2
- Set 3
- Set 4
- Set 5
- Ship Date
- Ship Mode
- State
- Sub-Category
- union for profit by top 10
- union for sales by top 10
- Measure Names
- calculation 1
- calculation 2
- Discount
- Profit
- Quantity
- Sales
- Latitude (generated)

Pages

Filters

IN/OUT(Set 5): In

Marks

All

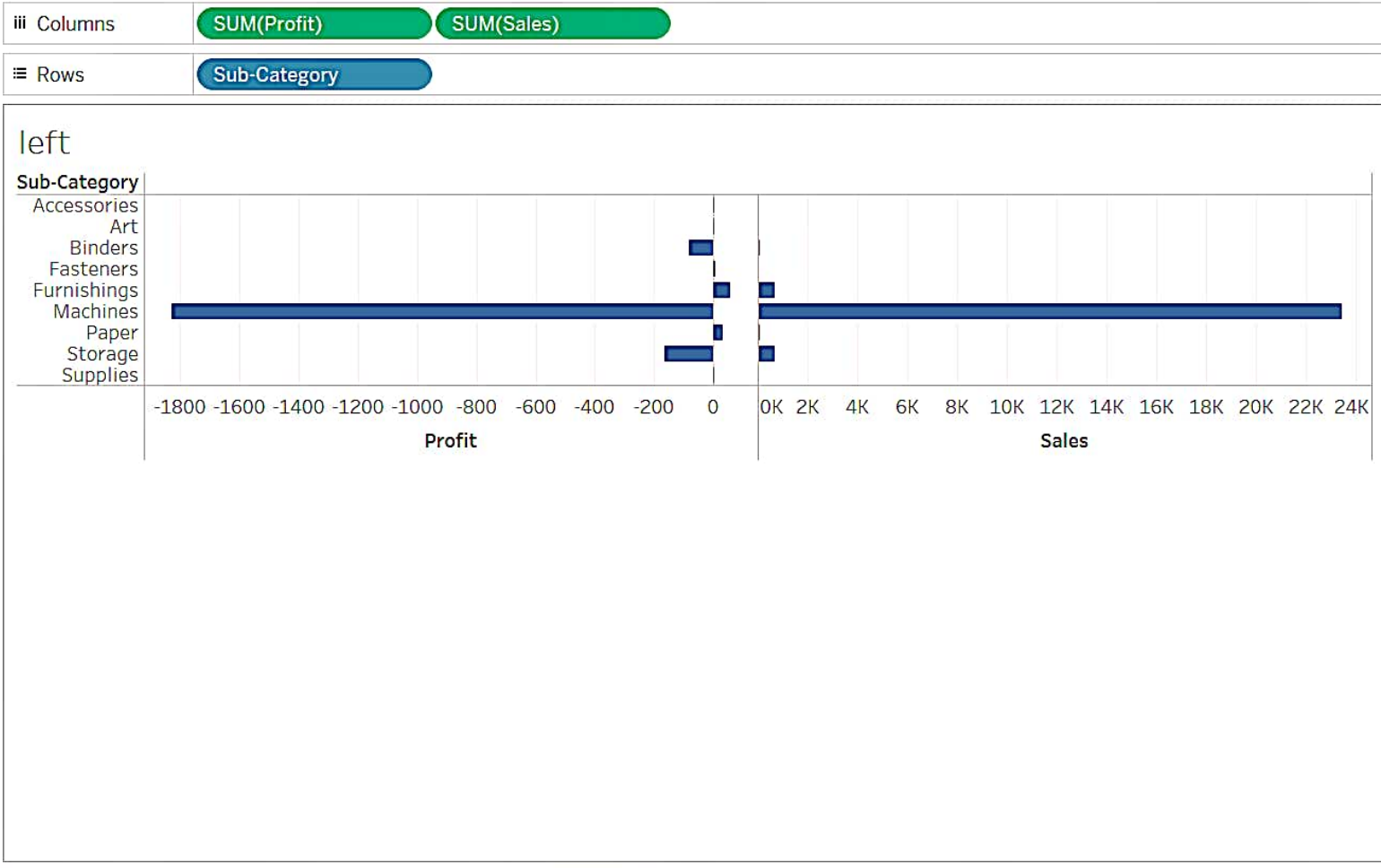
Automatic

Color Size Label

Detail Tooltip

SUM(Profit)

SUM(Sales)



Data Analytics Pages Columns SUM(Profit) SUM(Quantity) Rows Category

Superstore

Search

Tables

right for profit top 1
right for quantity top 1

Row ID
Segment
Set 1
Set 2
Set 3
Set 4
Ship Date
Ship Mode
State
Sub-Category
union for profit by top 10
union for sales by top 10
Measure Names
calculation 1
calculation 2
Discount
Profit
Quantity
Sales

Filters

IN/OUT(Set 4): In

Marks

All

Automatic

Color Size Label

Detail Tooltip

SUM(Profit)

SUM(Quantity)

right

Category
Furniture
Office Supplies
Technology

Profit
Quantity

Data Source top performing sales high value customers calculation field calculation field 2 percentage total running total rank union intersect left right

5 marks 3 rows by 2 columns SUM(Profit): 1,050.3