

MD Sarkar Project HR Analytics Dashboard

Human Resources

Research &
Development

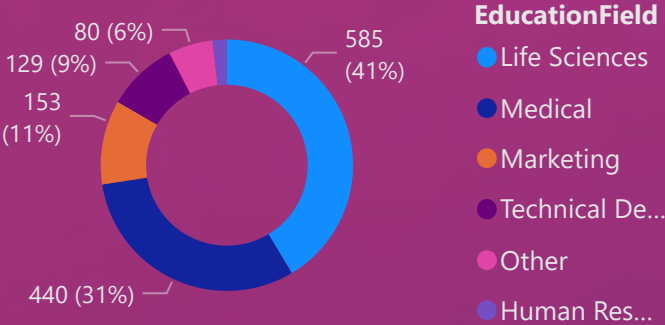
Sales

Count of employee	Attrition	Attrition Rate	Avg Monthly Salary	Avg years	Avg Age Employee
1413	229	16.2%	6.5K	7	37

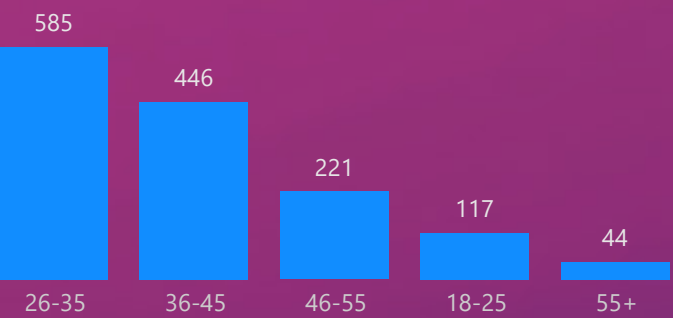
Attrition by Gender

Male	Female
763	496

Attrition by Education

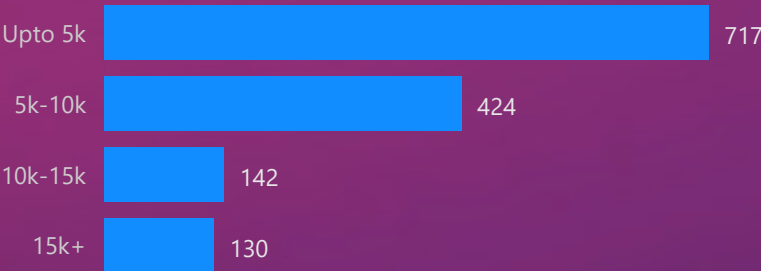


Attrition by Age

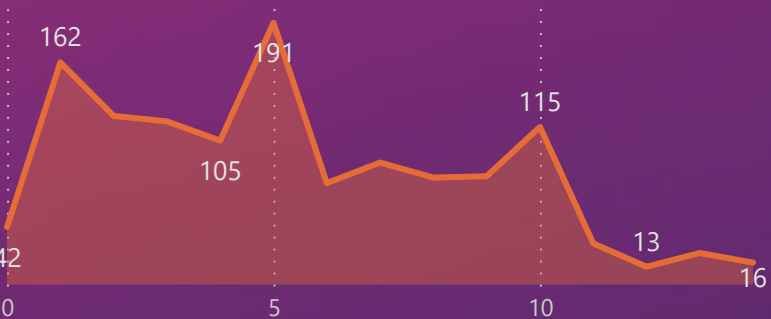


JobRole	1	2	3	4	Total
Healthcare Representative	2	2	1	4	9
Human Resources	5	2	3	2	12
Laboratory Technician	18	8	21	13	60
Manager	1	2	1	1	5
Manufacturing Director	2	2	3	2	9
Research Director	0	1	1	0	2
Research Scientist	11	10	14	9	44
Sales Executive	16	9	18	12	55
Sales Representative	7	10	9	7	33
Total	62	46	71	50	229

Attrition by Salary Slab



Attrition by Year At Company



Attrition by Job Role

