

## Laporan Tugas Akhir



Kelompok : KELOMPOKIN

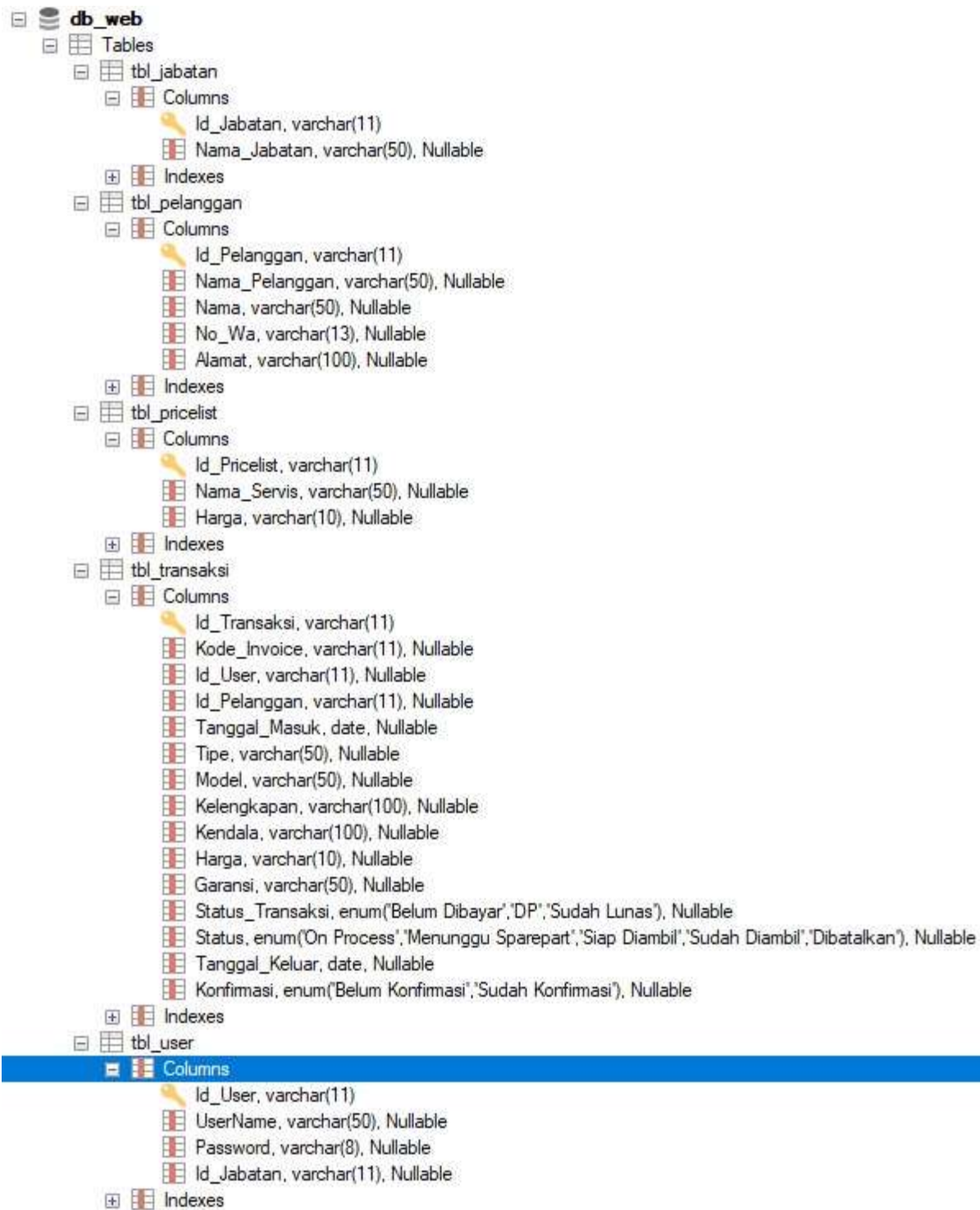
DISUSUN OLEH :

1. SABDA ADJIE SAPUTRA – 20312040
2. SETIAWAN RIFALDO - 20312006
3. DHIMAS RIZALDY – 20312030

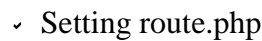
**PROGRAM STUDI S1 INFORMATIKA FAKULTAS  
TEKNIK DAN ILMU KOMPUTER UNIVERSITAS  
TEKNOKRAT INDONESIA  
2022/2023**

## Penjelasan Project Tahap 1 (30%)

### 1. DataBase

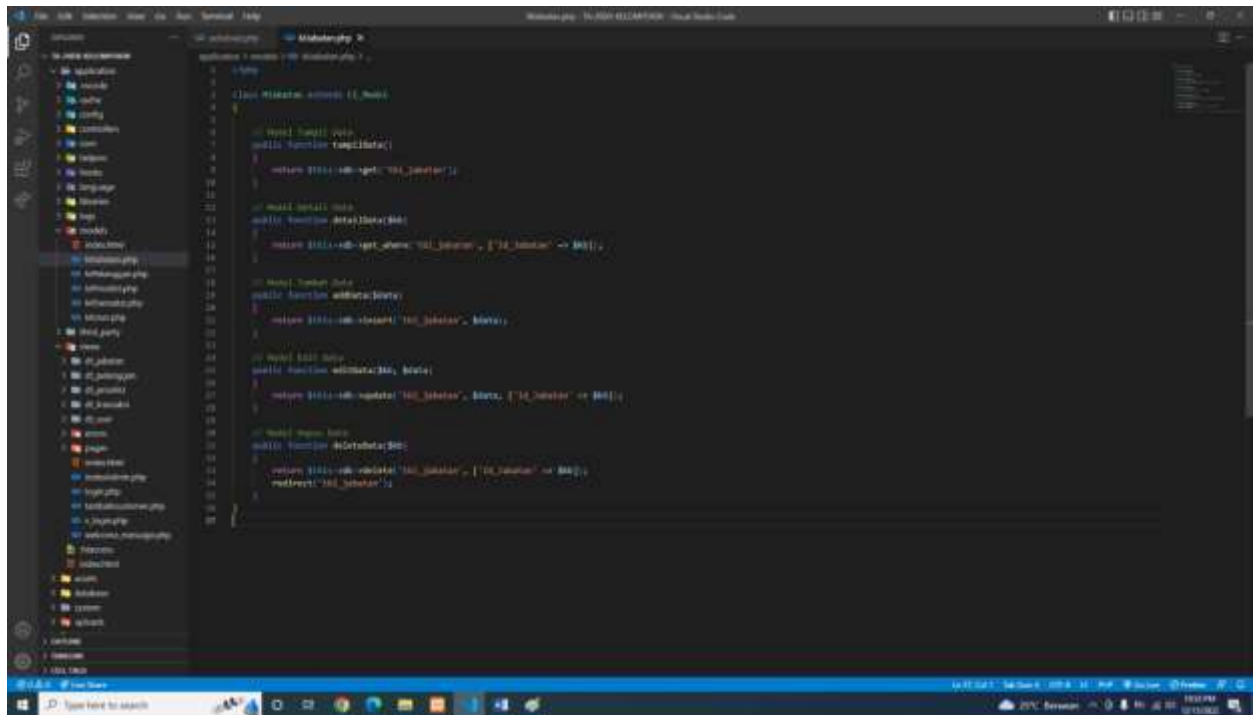






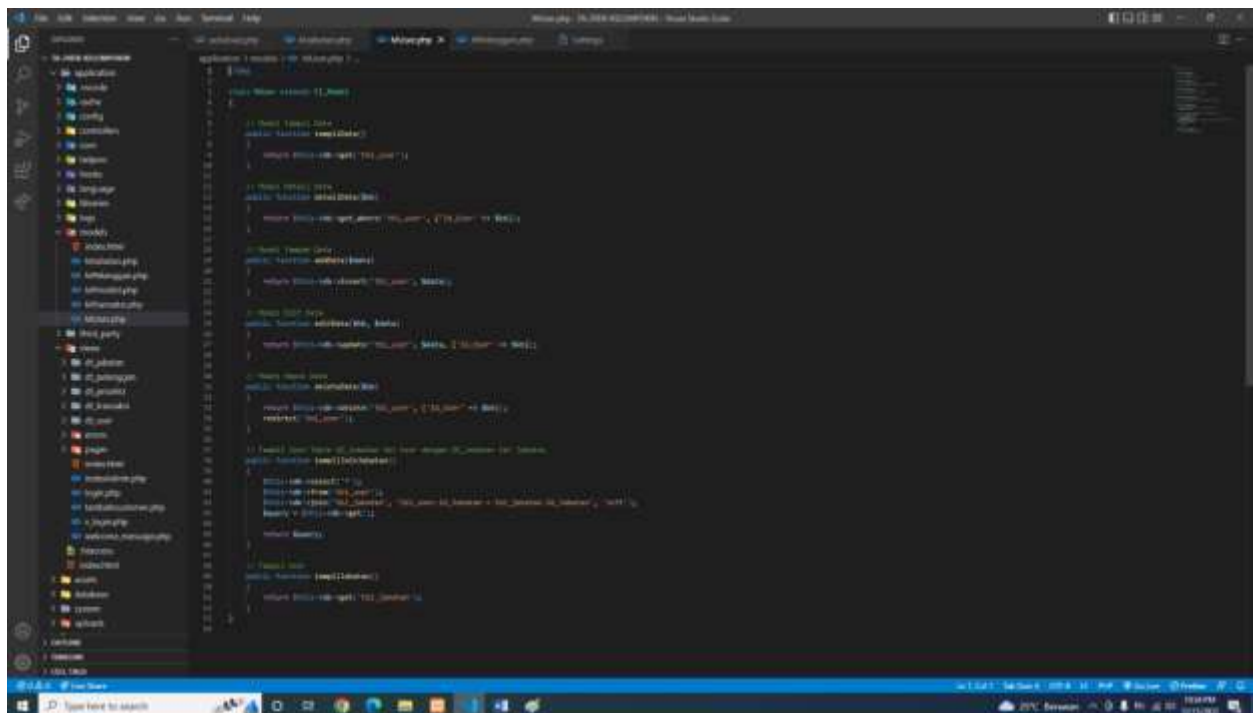
## ✓ Setting Model

### 1. MJabatan.php



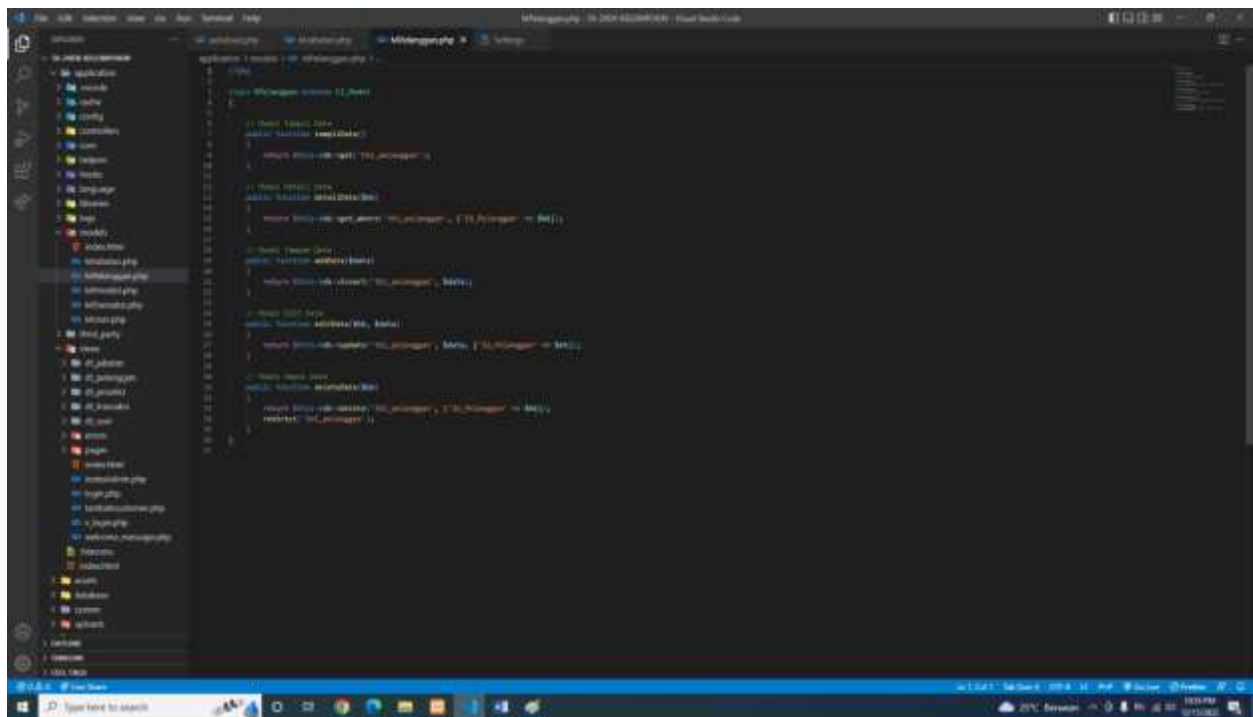
```
1 <?php
2
3 class MJabatan extends CI_Model
4 {
5     // Method Tampil Data
6     public function tampilData()
7     {
8         return $this->db->get('tbl_jabatan');
9     }
10
11     // Method Detail Data
12     public function detailData($id)
13     {
14         return $this->db->get_where('tbl_jabatan', ['tbl_jabatan' => $id]);
15     }
16
17     // Method Tambah Data
18     public function tambahData($data)
19     {
20         return $this->db->insert('tbl_jabatan', $data);
21     }
22
23     // Method Edit Data
24     public function editData($id, $data)
25     {
26         return $this->db->update('tbl_jabatan', $data, ['tbl_jabatan' => $id]);
27     }
28
29     // Method Hapus Data
30     public function hapusData($id)
31     {
32         return $this->db->delete('tbl_jabatan', ['tbl_jabatan' => $id]);
33         return 'tbl_jabatan';
34     }
35 }
```

### 2. MUser.php

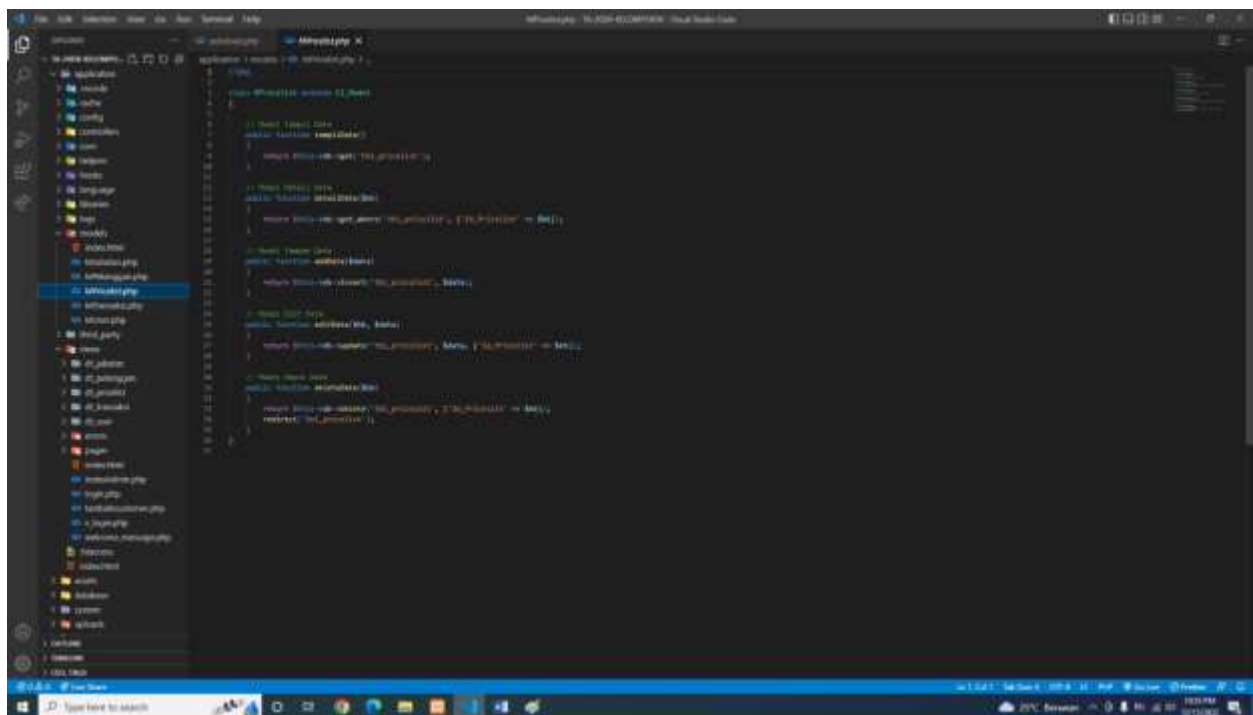


```
1 <?php
2
3 class MUser extends CI_Model
4 {
5     // Method Tampil Data
6     public function tampilData()
7     {
8         return $this->db->get('tbl_user');
9     }
10
11     // Method Detail Data
12     public function detailData($id)
13     {
14         return $this->db->get_where('tbl_user', ['tbl_user' => $id]);
15     }
16
17     // Method Tambah Data
18     public function tambahData($data)
19     {
20         return $this->db->insert('tbl_user', $data);
21     }
22
23     // Method Edit Data
24     public function editData($id, $data)
25     {
26         return $this->db->update('tbl_user', $data, ['tbl_user' => $id]);
27     }
28
29     // Method Hapus Data
30     public function hapusData($id)
31     {
32         return $this->db->delete('tbl_user', ['tbl_user' => $id]);
33         return 'tbl_user';
34     }
35
36     // Method Login
37     public function login($username, $password)
38     {
39         $data = $this->db->get_where('tbl_user', ['tbl_user' => $username, 'tbl_password' => $password]);
40         if ($data) {
41             return $data;
42         } else {
43             return false;
44         }
45     }
46
47     // Method Logout
48     public function logout()
49     {
50         return $this->db->get('tbl_user');
51     }
52 }
```

### 3. MPelanggan.php

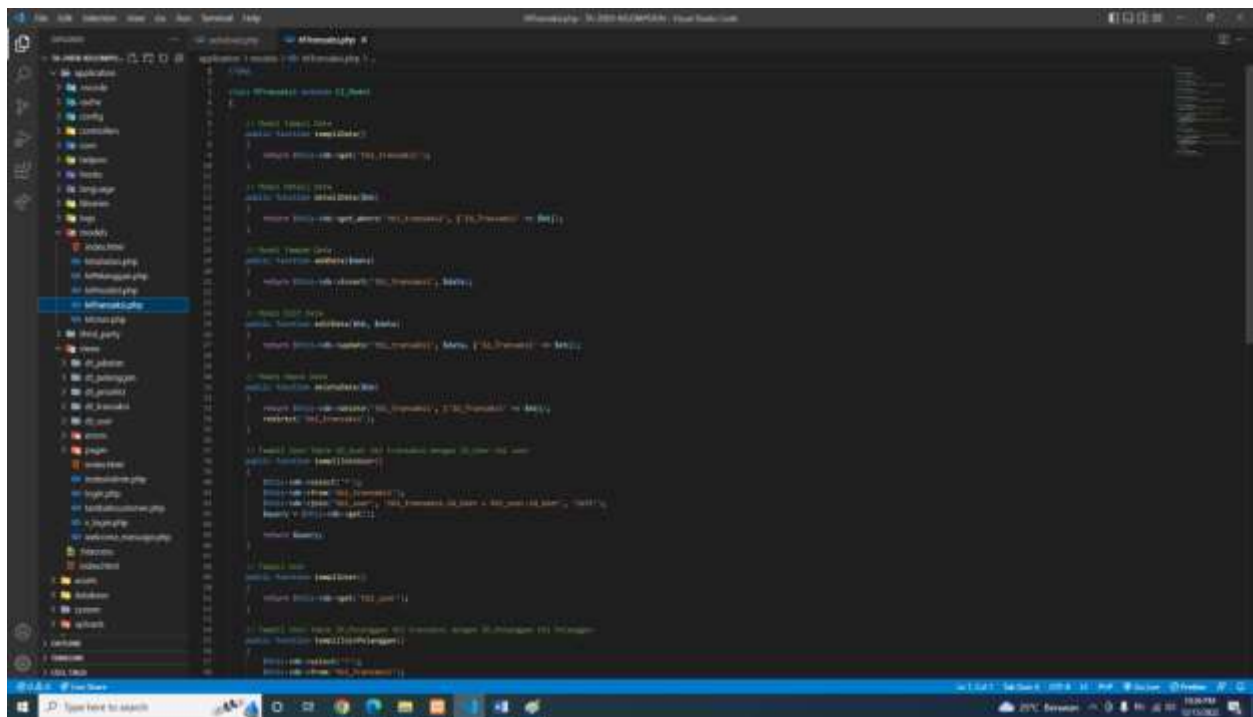


#### 4. Mpricelist.php



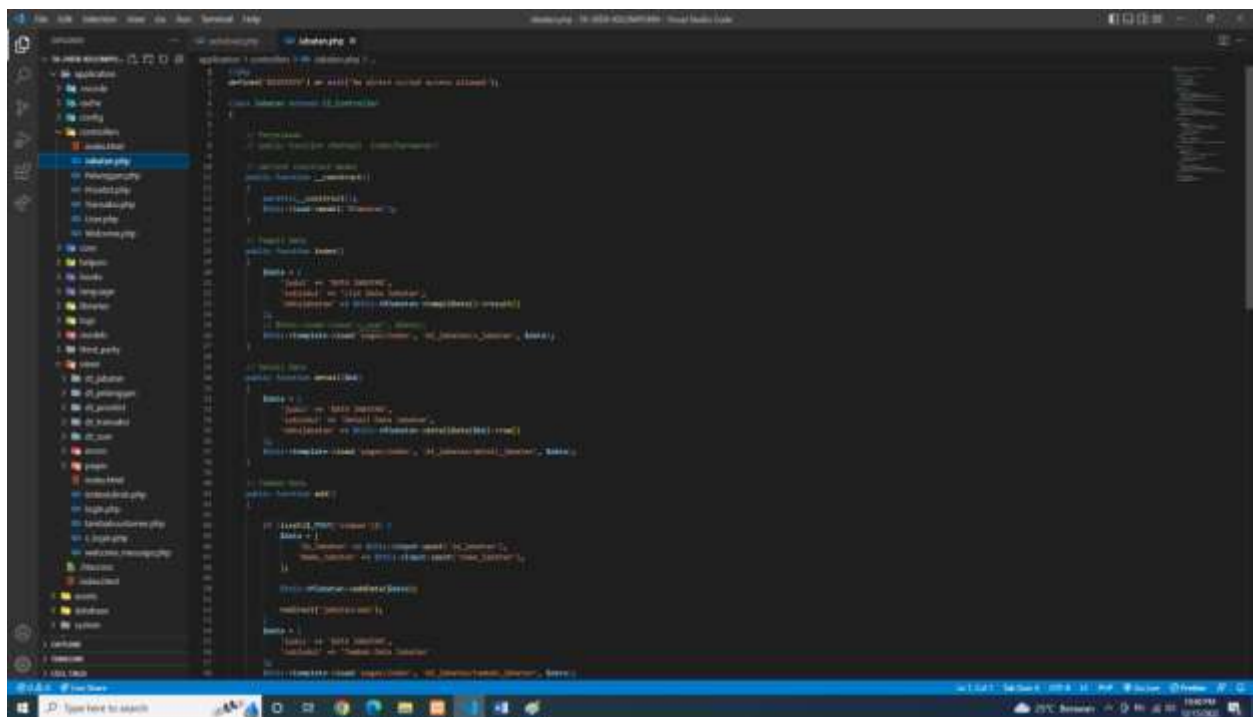
## 5. MTransaksi.php

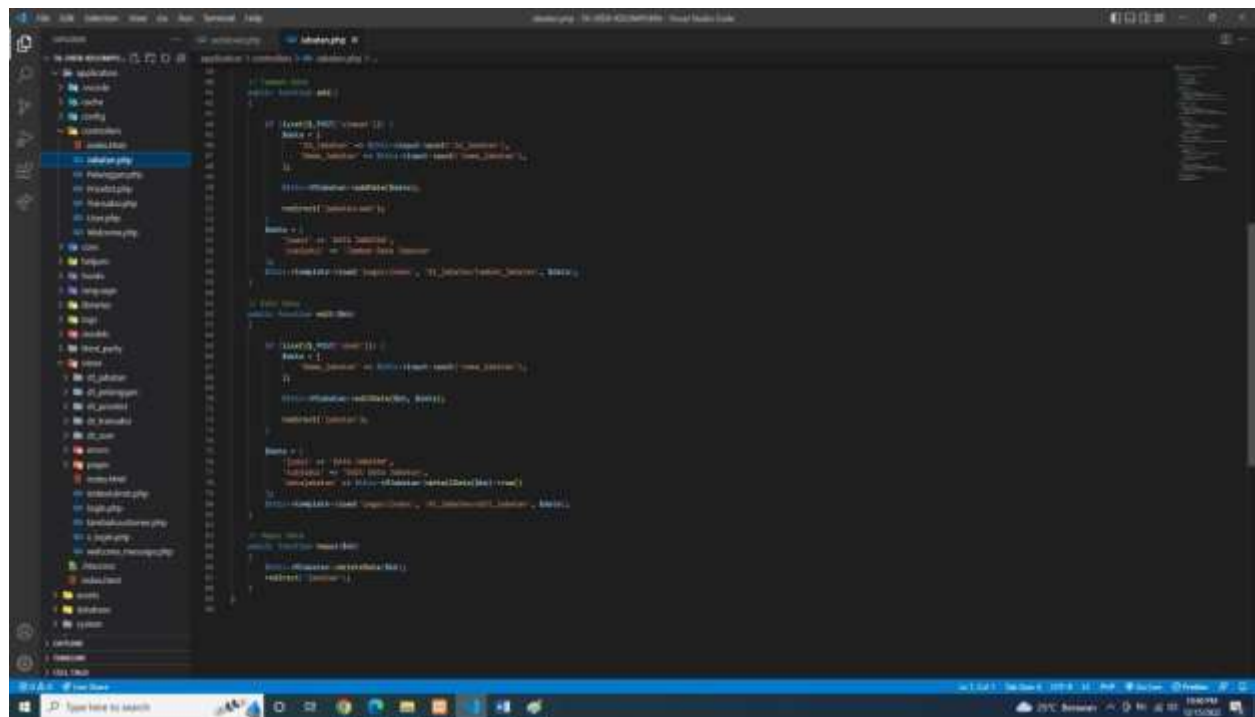




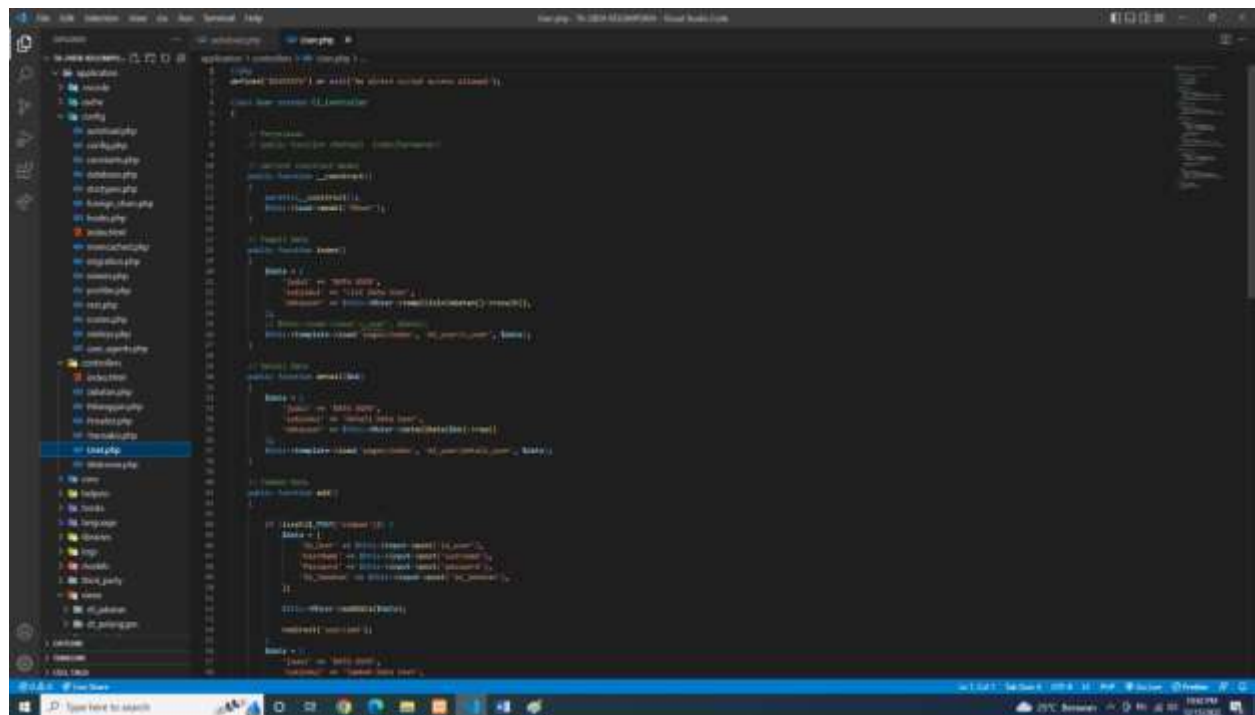
## ✓ Setting Controller

### 1. Jabatan.php





## 2. User.php





The screenshot shows a code editor with a file explorer on the left. The file 'tipe.php' is selected. The code in the editor is as follows:

```

<?php
require_once('koneksi.php');

// Fungsi untuk menampilkan data dari tabel 'tipe'
function tampilkan_data_tipe() {
    $query = "SELECT * FROM tipe";
    $result = mysqli_query($koneksi, $query);

    if (!$result) {
        die("Gagal mengambil data dari tabel tipe: " . mysqli_error($koneksi));
    }

    // Menampilkan data ke dalam array
    $data_tipe = array();
    while ($row = mysqli_fetch_assoc($result)) {
        $data_tipe[] = $row;
    }

    return $data_tipe;
}

// Fungsi untuk menambahkan data ke tabel 'tipe'
function tambah_data_tipe($nama_tipe) {
    $query = "INSERT INTO tipe (nama_tipe) VALUES ('$nama_tipe')";
    $result = mysqli_query($koneksi, $query);

    if (!$result) {
        die("Gagal menambahkan data ke tabel tipe: " . mysqli_error($koneksi));
    }

    echo "Data berhasil ditambahkan!";
}

// Fungsi untuk mengupdate data di tabel 'tipe'
function update_data_tipe($id_tipe, $nama_tipe_baru) {
    $query = "UPDATE tipe SET nama_tipe = '$nama_tipe_baru' WHERE id_tipe = $id_tipe";
    $result = mysqli_query($koneksi, $query);

    if (!$result) {
        die("Gagal mengupdate data di tabel tipe: " . mysqli_error($koneksi));
    }

    echo "Data berhasil diupdate!";
}

// Fungsi untuk menghapus data dari tabel 'tipe'
function hapus_data_tipe($id_tipe) {
    $query = "DELETE FROM tipe WHERE id_tipe = $id_tipe";
    $result = mysqli_query($koneksi, $query);

    if (!$result) {
        die("Gagal menghapus data dari tabel tipe: " . mysqli_error($koneksi));
    }

    echo "Data berhasil dihapus!";
}

// Menampilkan data dari tabel 'tipe'
echo "<h3>Daftar Tipe</h3>";
tampilkan_data_tipe();

// Menambahkan data ke tabel 'tipe'
echo "<br>";
echo "<form>";
echo "<input type='text' value='Nama Tipe:'>";
echo "<input type='button' value='Tambah'>";
echo "</form>";

// Mengupdate data di tabel 'tipe'
echo "<br>";
echo "<form>";
echo "<input type='text' value='ID Tipe:'>";
echo "<input type='text' value='Nama Tipe Baru:'>";
echo "<input type='button' value='Update'>";
echo "</form>";

// Menghapus data dari tabel 'tipe'
echo "<br>";
echo "<form>";
echo "<input type='text' value='ID Tipe:'>";
echo "<input type='button' value='Hapus'>";
echo "</form>";

```

### 3. Pelanggan.php

The screenshot shows a code editor with a file explorer on the left. The file 'Pelanggan.php' is selected. The code in the editor is as follows:

```

<?php
require_once('koneksi.php');

// Fungsi untuk menampilkan data dari tabel 'pelanggan'
function tampilkan_data_pelanggan() {
    $query = "SELECT * FROM pelanggan";
    $result = mysqli_query($koneksi, $query);

    if (!$result) {
        die("Gagal mengambil data dari tabel pelanggan: " . mysqli_error($koneksi));
    }

    // Menampilkan data ke dalam array
    $data_pelanggan = array();
    while ($row = mysqli_fetch_assoc($result)) {
        $data_pelanggan[] = $row;
    }

    return $data_pelanggan;
}

// Fungsi untuk menambahkan data ke tabel 'pelanggan'
function tambah_data_pelanggan($nama_pelanggan) {
    $query = "INSERT INTO pelanggan (nama_pelanggan) VALUES ('$nama_pelanggan')";
    $result = mysqli_query($koneksi, $query);

    if (!$result) {
        die("Gagal menambahkan data ke tabel pelanggan: " . mysqli_error($koneksi));
    }

    echo "Data berhasil ditambahkan!";
}

// Fungsi untuk mengupdate data di tabel 'pelanggan'
function update_data_pelanggan($id_pelanggan, $nama_pelanggan_baru) {
    $query = "UPDATE pelanggan SET nama_pelanggan = '$nama_pelanggan_baru' WHERE id_pelanggan = $id_pelanggan";
    $result = mysqli_query($koneksi, $query);

    if (!$result) {
        die("Gagal mengupdate data di tabel pelanggan: " . mysqli_error($koneksi));
    }

    echo "Data berhasil diupdate!";
}

// Fungsi untuk menghapus data dari tabel 'pelanggan'
function hapus_data_pelanggan($id_pelanggan) {
    $query = "DELETE FROM pelanggan WHERE id_pelanggan = $id_pelanggan";
    $result = mysqli_query($koneksi, $query);

    if (!$result) {
        die("Gagal menghapus data dari tabel pelanggan: " . mysqli_error($koneksi));
    }

    echo "Data berhasil dihapus!";
}

// Menampilkan data dari tabel 'pelanggan'
echo "<h3>Daftar Pelanggan</h3>";
tampilkan_data_pelanggan();

// Menambahkan data ke tabel 'pelanggan'
echo "<br>";
echo "<form>";
echo "<input type='text' value='Nama Pelanggan:'>";
echo "<input type='button' value='Tambah'>";
echo "</form>";

// Mengupdate data di tabel 'pelanggan'
echo "<br>";
echo "<form>";
echo "<input type='text' value='ID Pelanggan:'>";
echo "<input type='text' value='Nama Pelanggan Baru:'>";
echo "<input type='button' value='Update'>";
echo "</form>";

// Menghapus data dari tabel 'pelanggan'
echo "<br>";
echo "<form>";
echo "<input type='text' value='ID Pelanggan:'>";
echo "<input type='button' value='Hapus'>";
echo "</form>";

```



The screenshot shows a code editor with a file explorer on the left. The file 'Transaksi.php' is selected. The code is in PHP and includes a header, a function 'transaksi', and a main execution block. The code uses PDO for database connections and includes comments in Indonesian.

```
<?php
require_once 'koneksi.php';

function transaksi($data) {
    // Validasi data
    if (empty($data['nama'])) {
        return false;
    }

    // Cek apakah nama sudah ada
    $stmt = $pdo->prepare("SELECT * FROM transaksi WHERE nama = ?");
    $stmt->execute($data['nama']);
    if ($stmt->rowCount() > 0) {
        return false;
    }

    // Simpan data ke database
    $stmt = $pdo->prepare("INSERT INTO transaksi (nama) VALUES (?)");
    $stmt->execute($data['nama']);

    return true;
}

// Proses form
if (isset($_POST['nama'])) {
    $nama = $_POST['nama'];
    $data = array('nama' => $nama);
    $result = transaksi($data);

    if ($result) {
        echo "Berhasil menambahkan transaksi";
    } else {
        echo "Gagal menambahkan transaksi";
    }
}
```

## 5. Transaksi.php

The screenshot shows a code editor with a file explorer on the left. The file 'Transaksi.php' is selected. The code is in PHP and includes a header, a function 'transaksi', and a main execution block. The code uses PDO for database connections and includes comments in Indonesian.

```
<?php
require_once 'koneksi.php';

function transaksi($data) {
    // Validasi data
    if (empty($data['nama'])) {
        return false;
    }

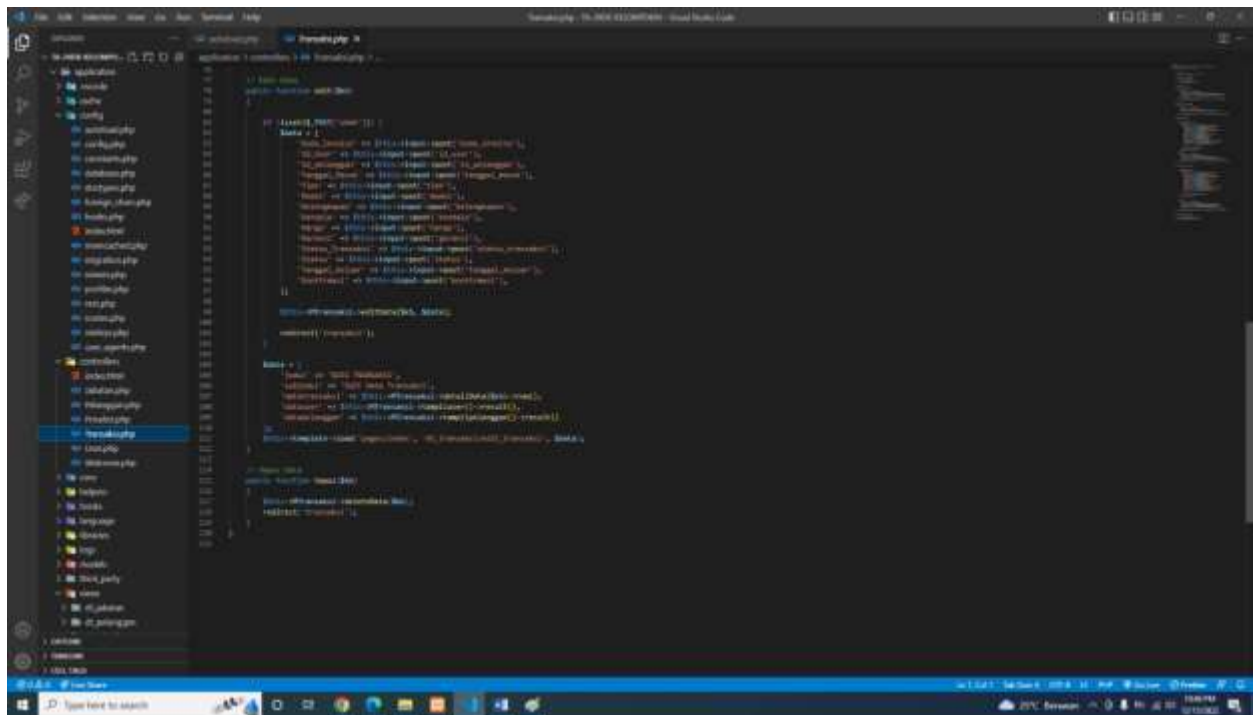
    // Cek apakah nama sudah ada
    $stmt = $pdo->prepare("SELECT * FROM transaksi WHERE nama = ?");
    $stmt->execute($data['nama']);
    if ($stmt->rowCount() > 0) {
        return false;
    }

    // Simpan data ke database
    $stmt = $pdo->prepare("INSERT INTO transaksi (nama) VALUES (?)");
    $stmt->execute($data['nama']);

    return true;
}

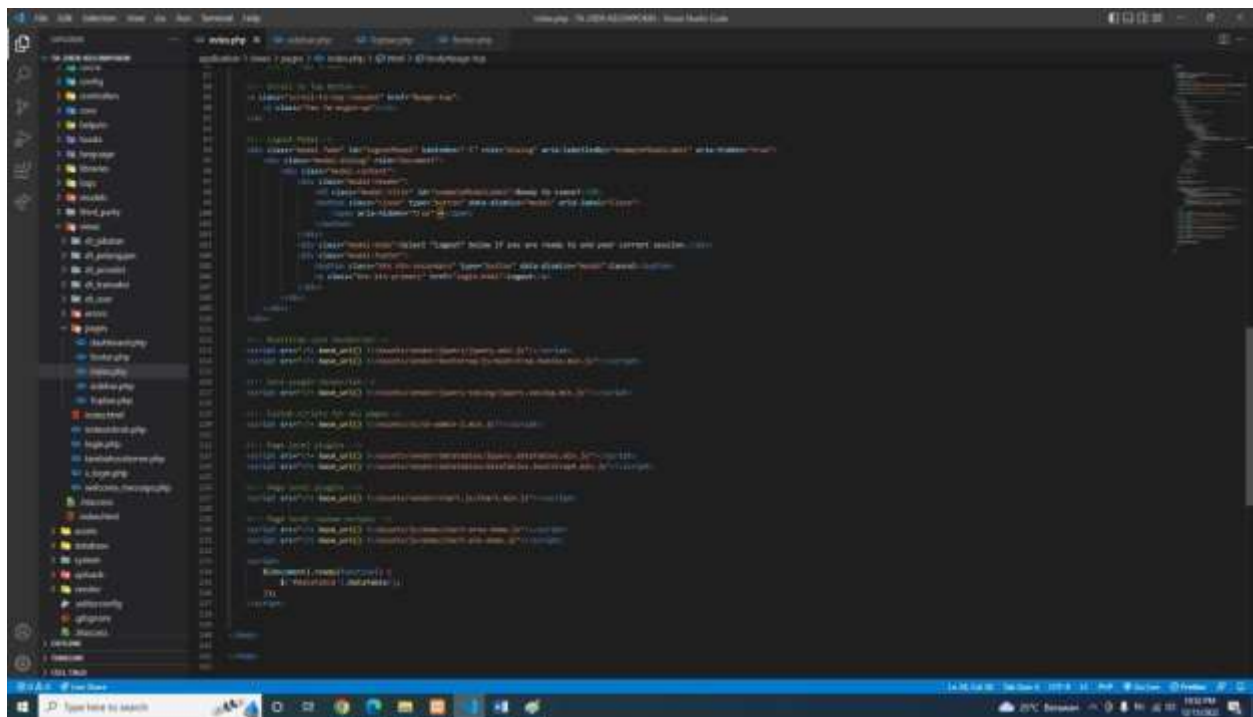
// Proses form
if (isset($_POST['nama'])) {
    $nama = $_POST['nama'];
    $data = array('nama' => $nama);
    $result = transaksi($data);

    if ($result) {
        echo "Berhasil menambahkan transaksi";
    } else {
        echo "Gagal menambahkan transaksi";
    }
}
```

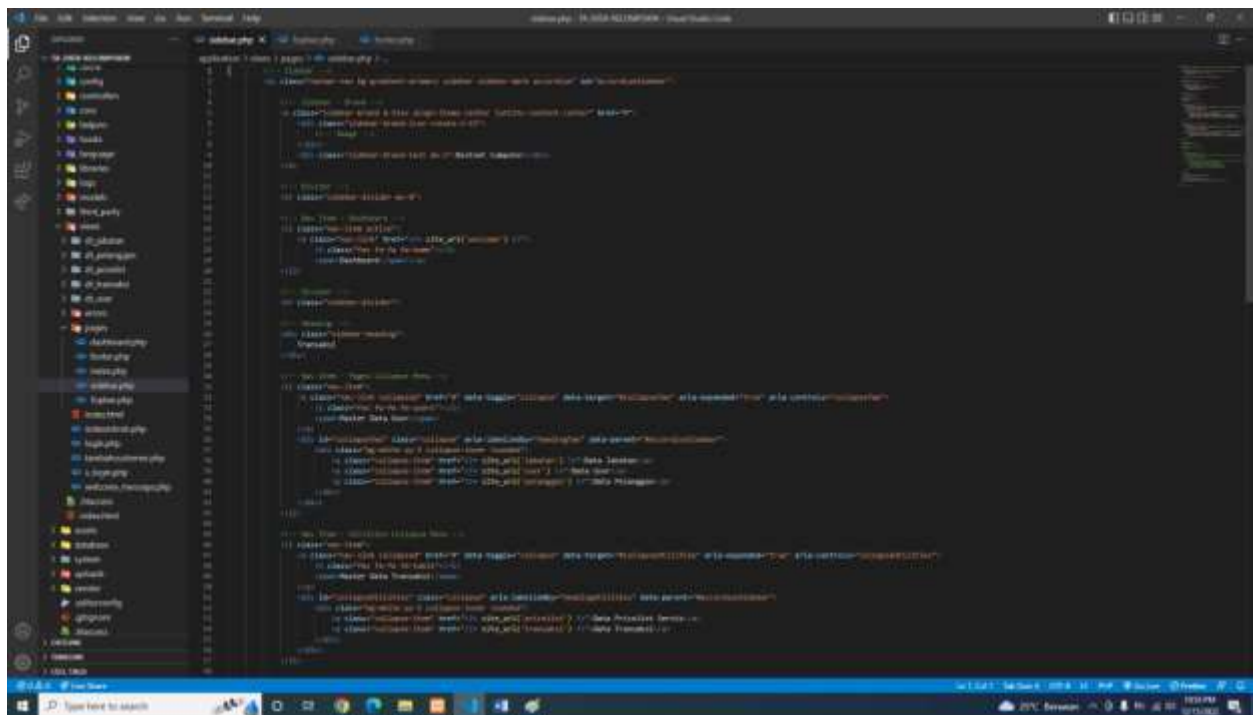


## 1. Index.php



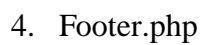


## 2. Sidebar.php





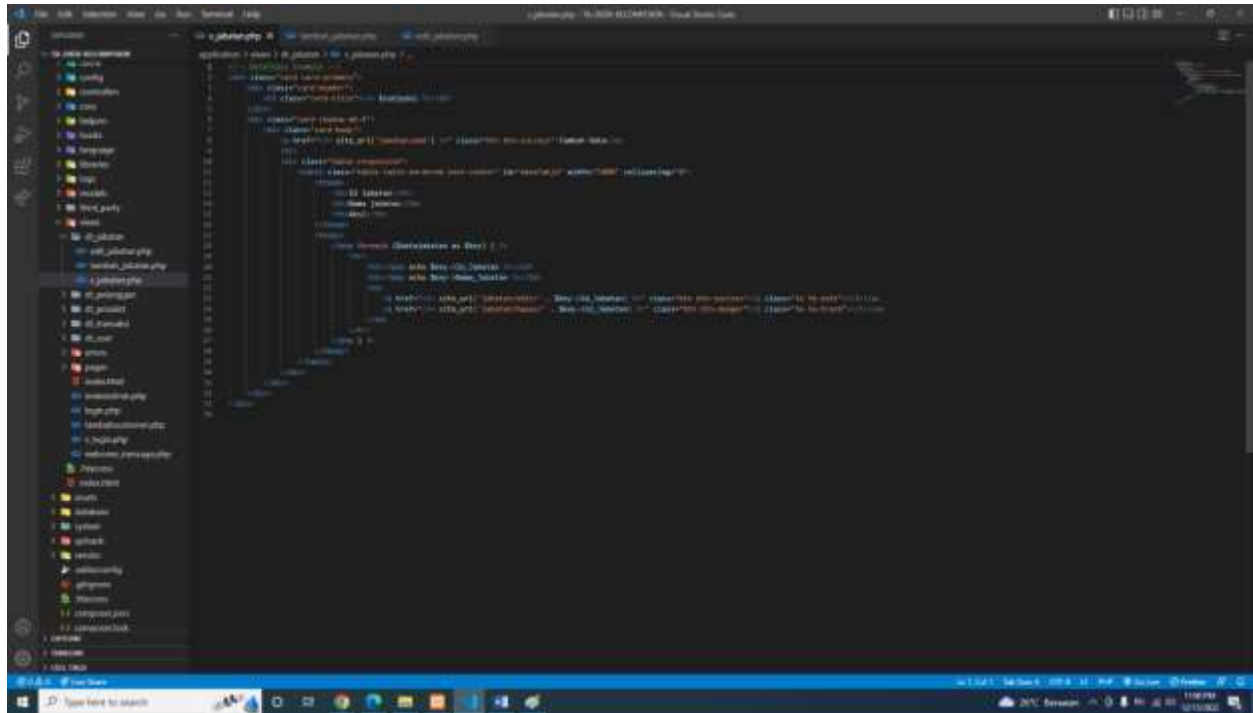




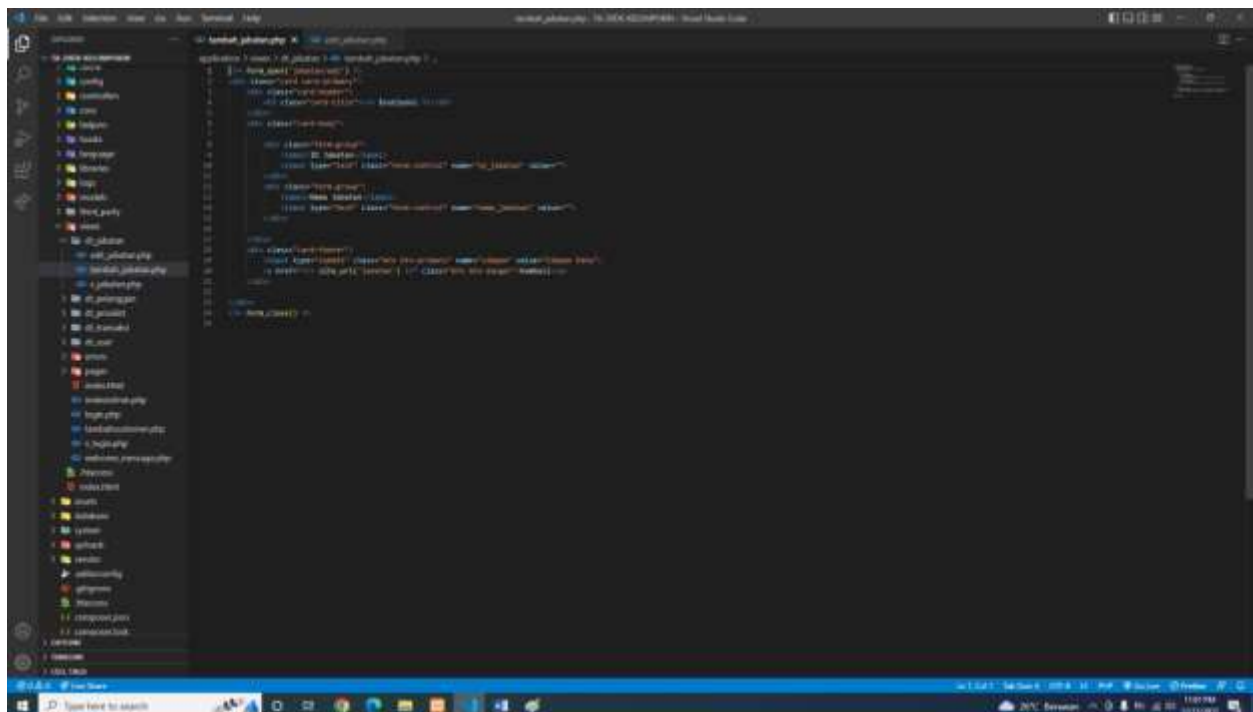
## ✓ Setting View

1. Didalam folder dt\_jabatan berisi :

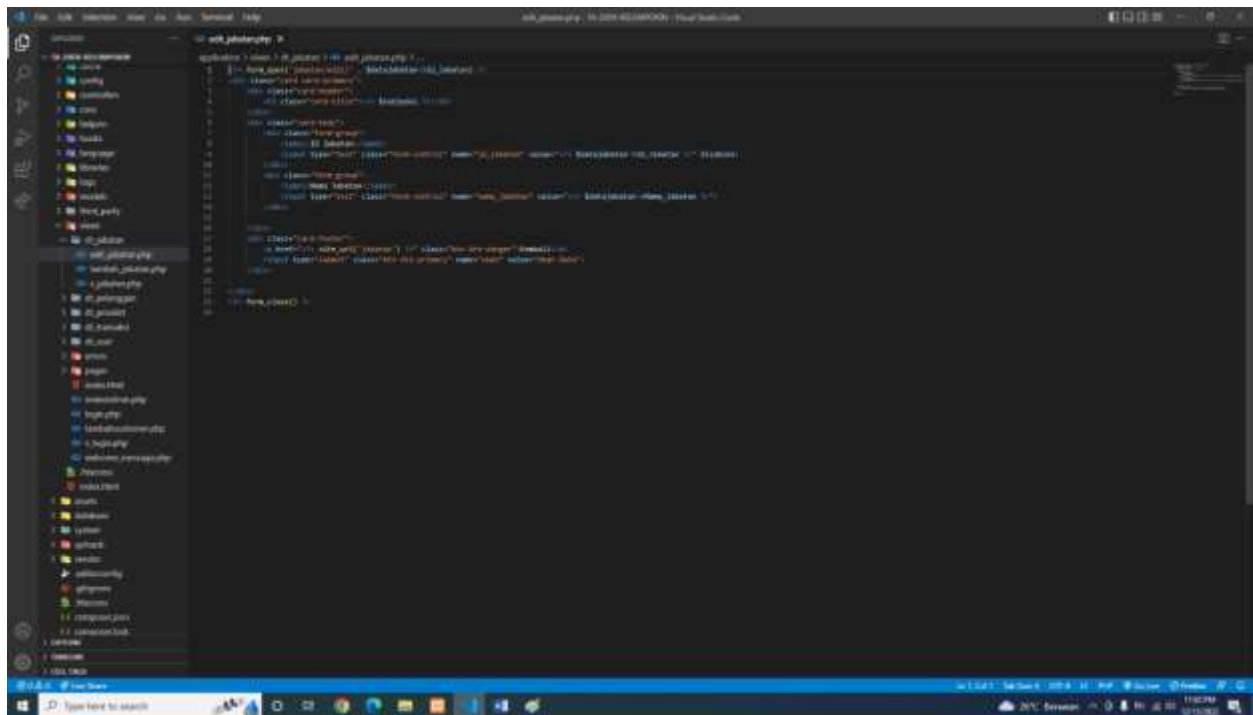
✓ v\_jabatan.php yaitu view untuk menampilkan data jabatan :



✓ tambah\_jabatan.php yaitu page untuk menambahkan data jabatan :

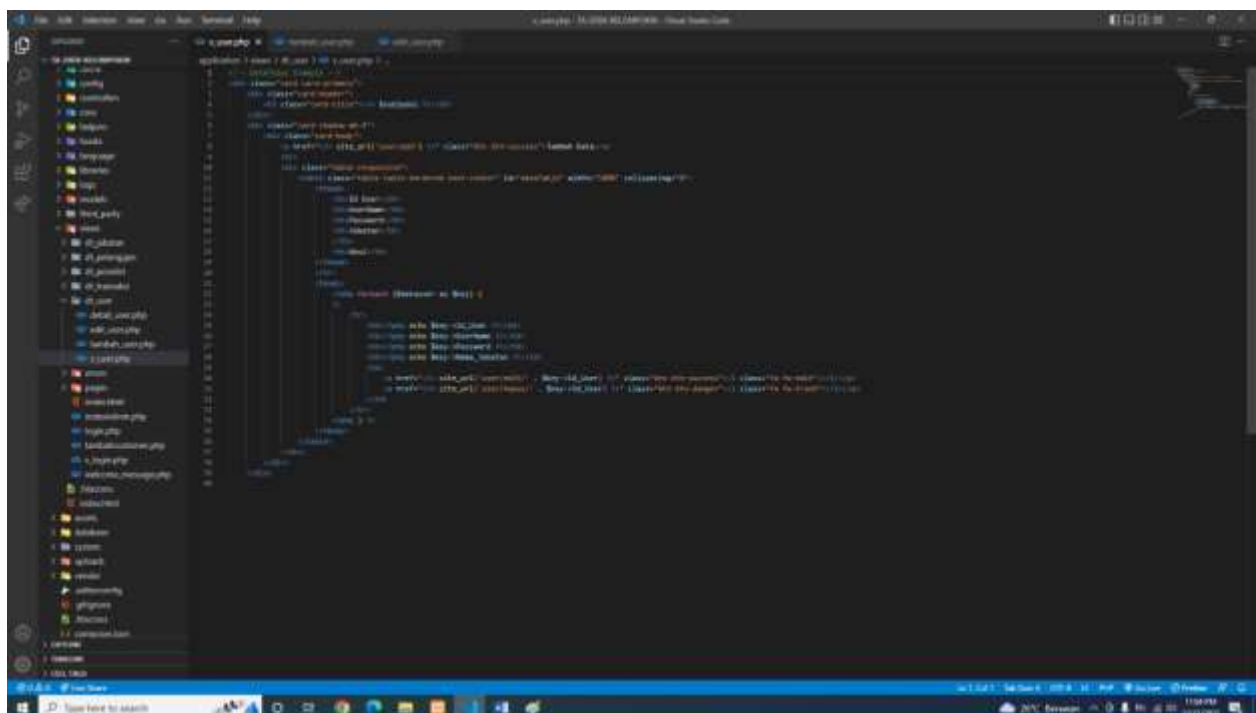


- ✓ edit\_jabatan.php yaitu page untuk mengubah data jabatan :

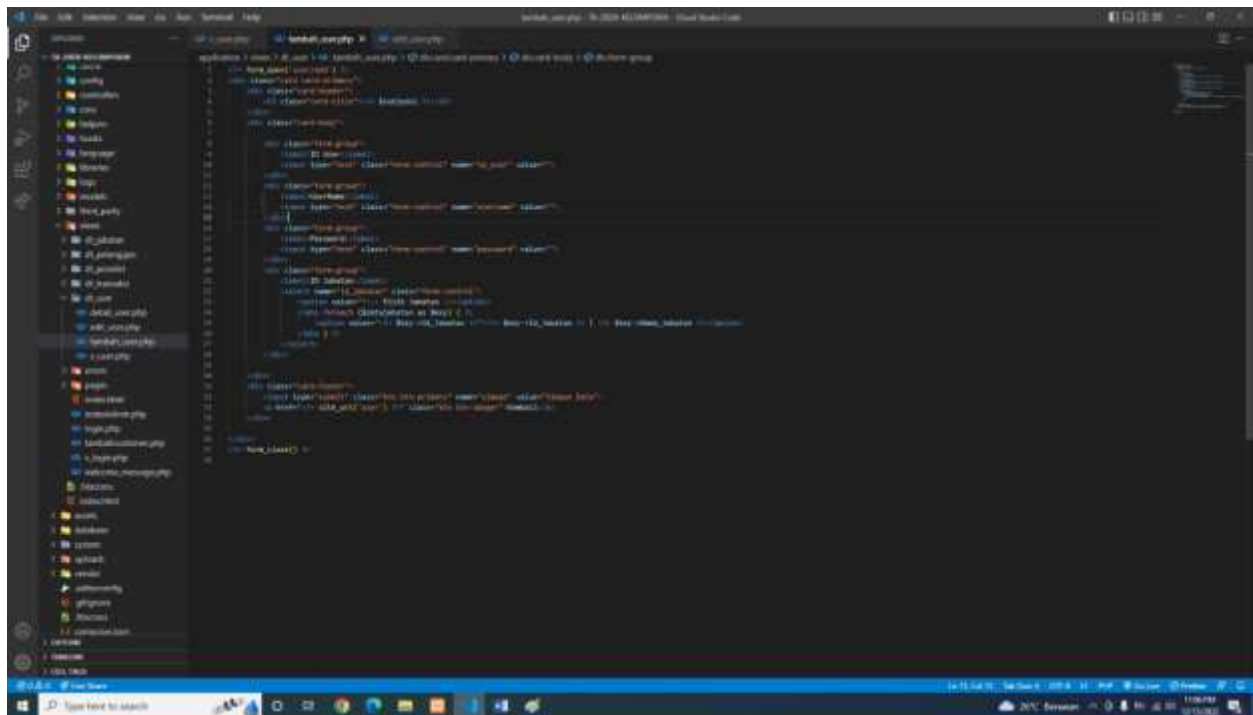


## 2. Didalam folder dt\_user berisi :

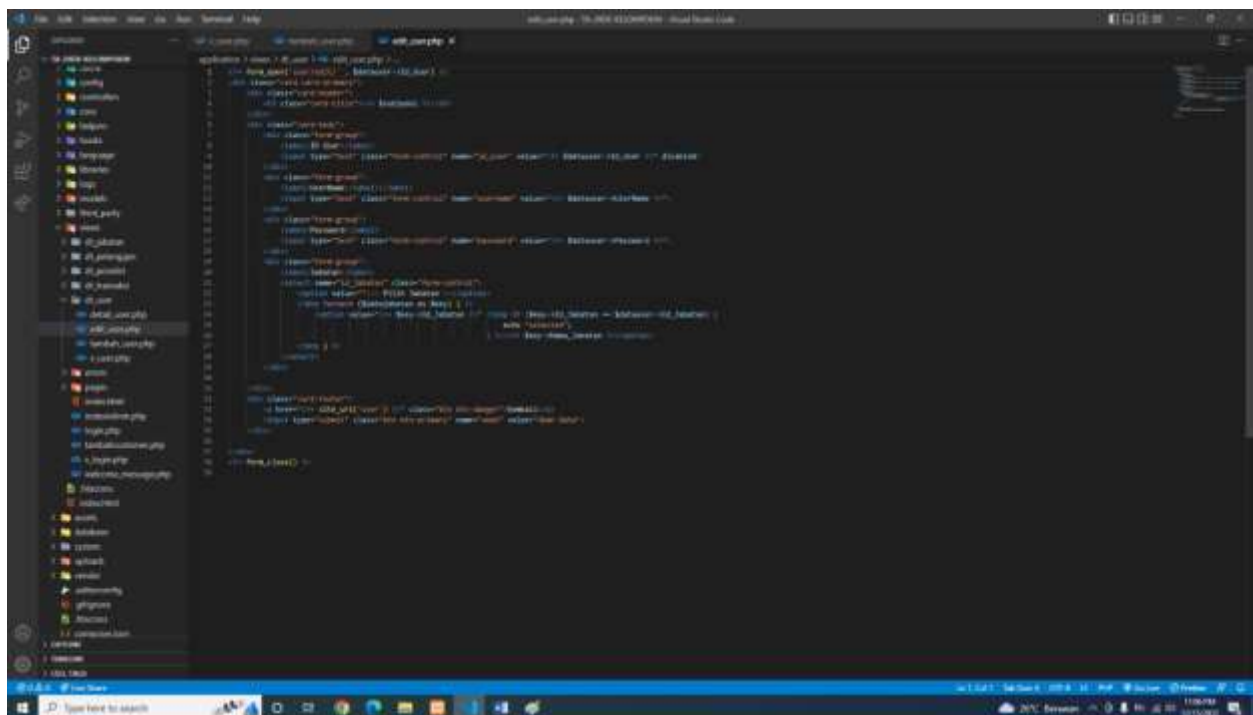
- ✓ v\_user.php yaitu view untuk menampilkan data user :



- ✓ tambah\_user.php yaitu page untuk menambahkan data user :

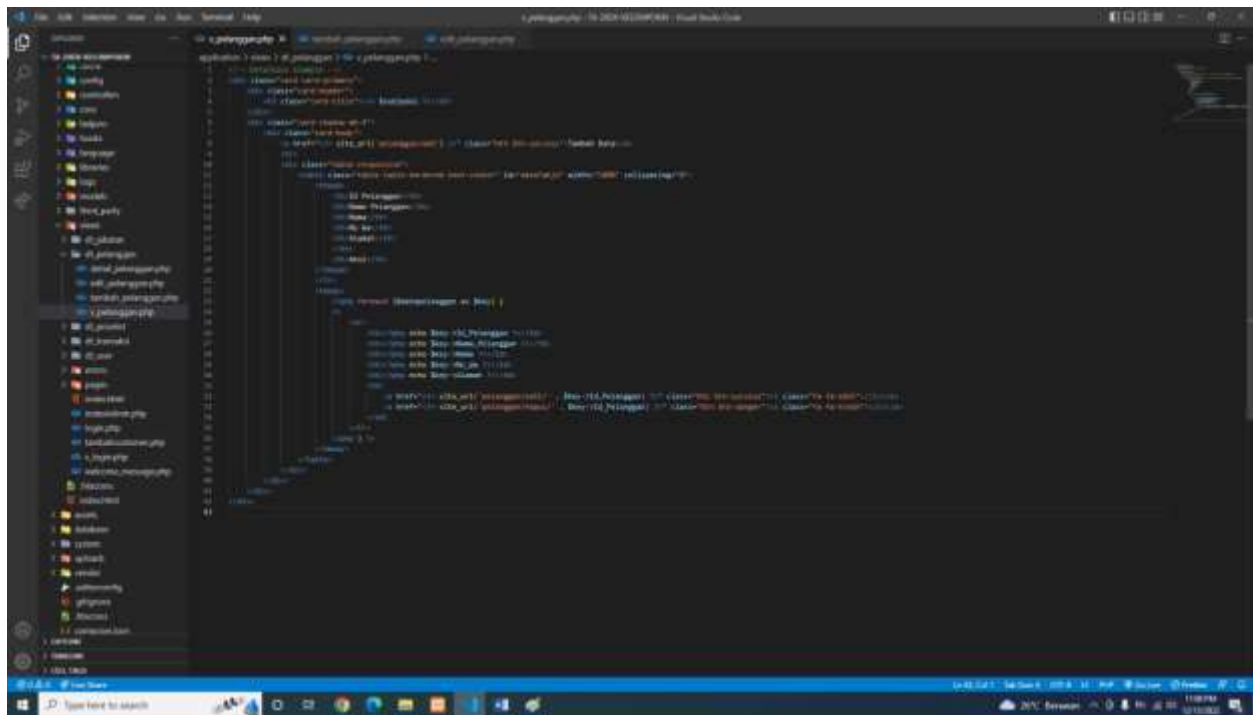


- ✓ edit\_user.php yaitu page untuk mengubah data user :



3. Didalam folder dt\_pelanggan berisi :

- ✓ v\_pelanggan.php yaitu view untuk menampilkan data pelanggan :



```

<?php
require_once('koneksi.php');

// Query untuk mengambil data pelanggan
$query = "SELECT * FROM pelanggan";

// Eksekusi query
$result = mysqli_query($koneksi, $query);

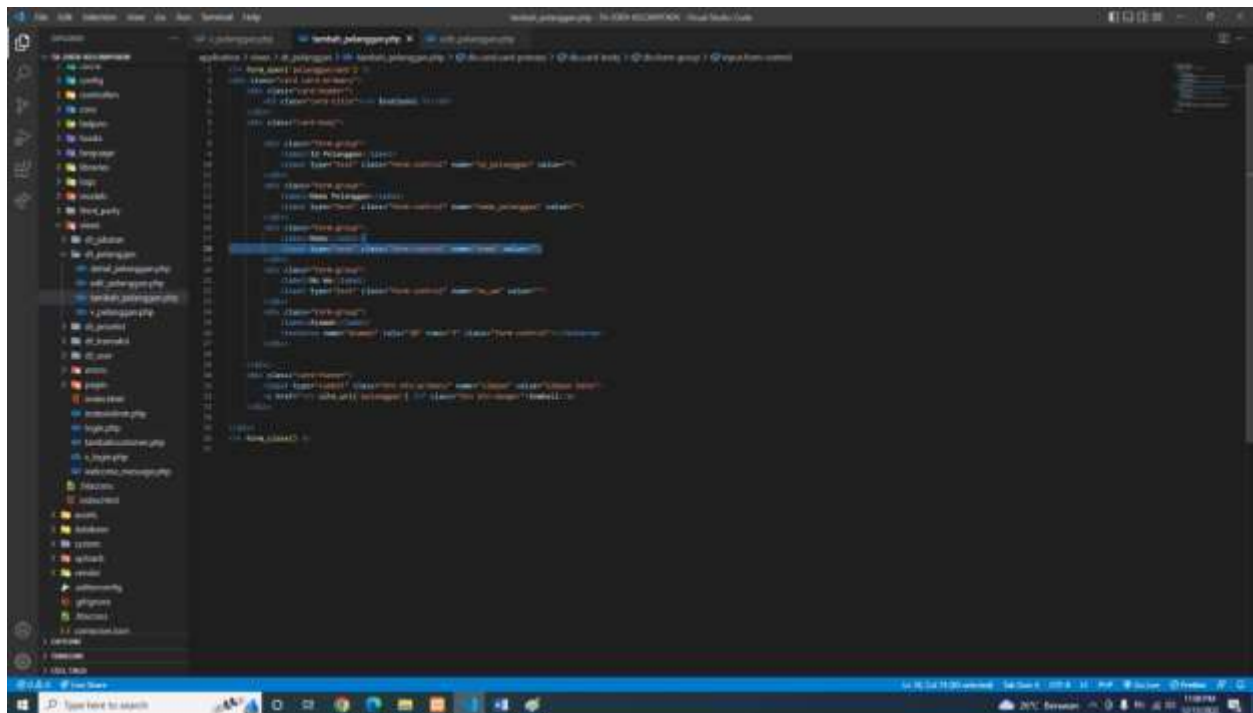
// Cek apakah query berhasil
if (!$result) {
    die("Gagal mengambil data pelanggan: " . mysqli_error($koneksi));
}

// Menampilkan data pelanggan dalam tabel
<table border="1">
| No | Nama | Alamat | No. HP | Email |
| --- | --- | --- | --- | --- |

<?php
    $no = 1;
    while($row = mysqli_fetch_assoc($result)) {
        <tr>
            <td><?php echo $no;></td>
            <td><?php echo $row['nama'];></td>
            <td><?php echo $row['alamat'];></td>
            <td><?php echo $row['no_hp'];></td>
            <td><?php echo $row['email'];></td>
        </tr>
        <?php $no++;>
    }
    </tbody>
</table>

```

- ✓ tambah\_pelanggan.php yaitu page untuk menambahkan data pelanggan :



```

<?php
require_once('koneksi.php');

// Validasi input
if (isset($_POST['nama']) & !empty($_POST['nama']) &
    isset($_POST['alamat']) & !empty($_POST['alamat']) &
    isset($_POST['no_hp']) & !empty($_POST['no_hp']) &
    isset($_POST['email']) & !empty($_POST['email'])) {

    // Query untuk menambahkan data pelanggan
    $query = "INSERT INTO pelanggan (nama, alamat, no_hp, email) VALUES ('<?php echo $_POST['nama'];>', '<?php echo $_POST['alamat'];>', '<?php echo $_POST['no_hp'];>', '<?php echo $_POST['email'];>')";

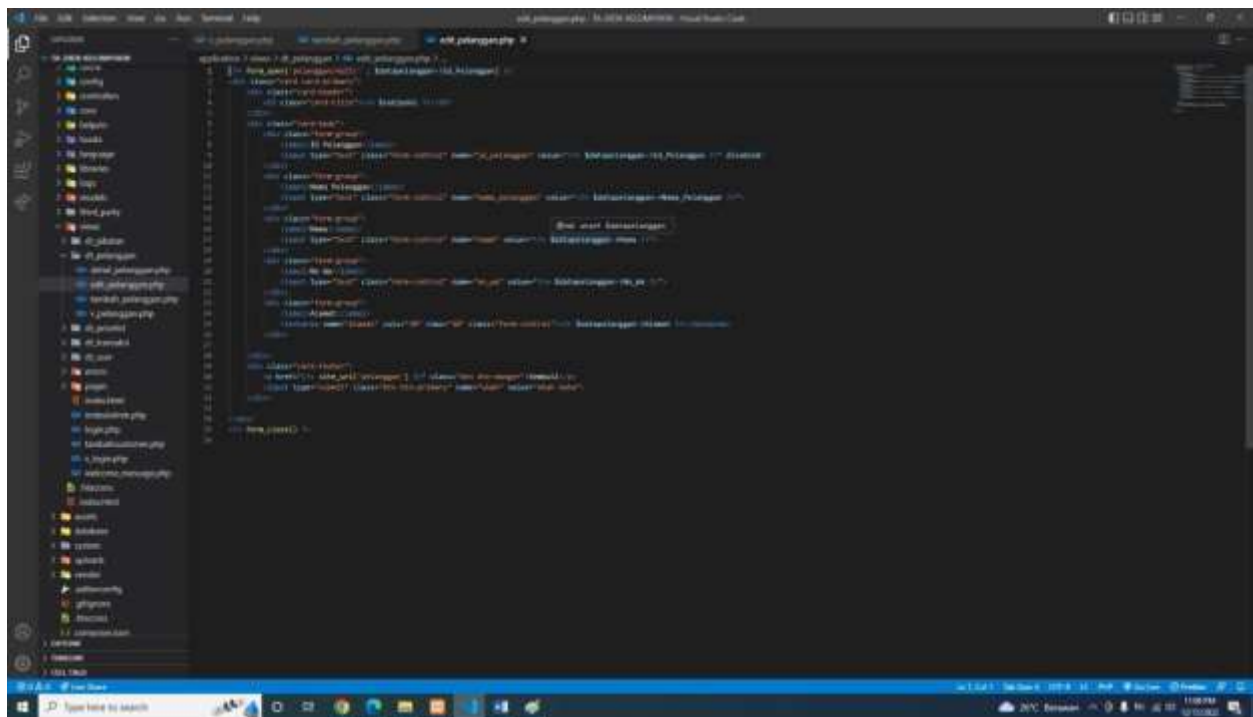
    // Eksekusi query
    $result = mysqli_query($koneksi, $query);

    // Cek apakah query berhasil
    if ($result) {
        // Redirect ke halaman view
        header("Location: v_pelanggan.php");
        exit();
    } else {
        die("Gagal menambahkan data pelanggan: " . mysqli_error($koneksi));
    }
}

```

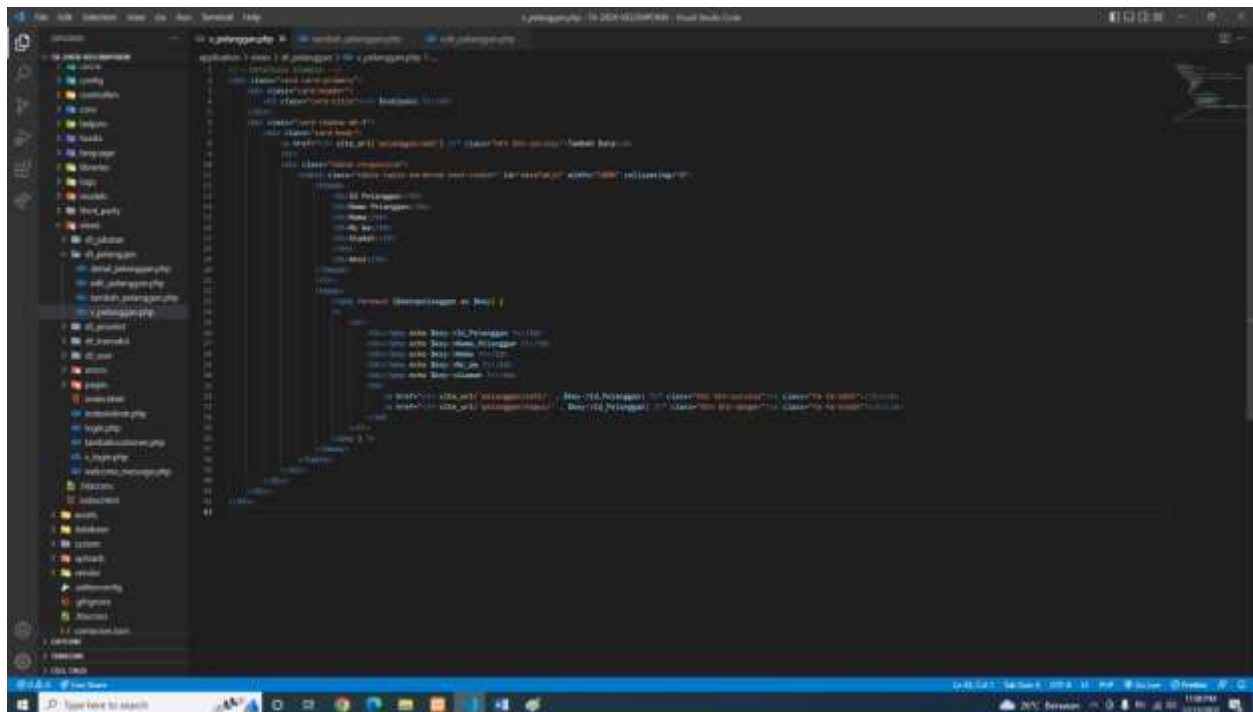
- ✓ edit\_pelanggan.php yaitu page untuk mengubah data pelanggan :



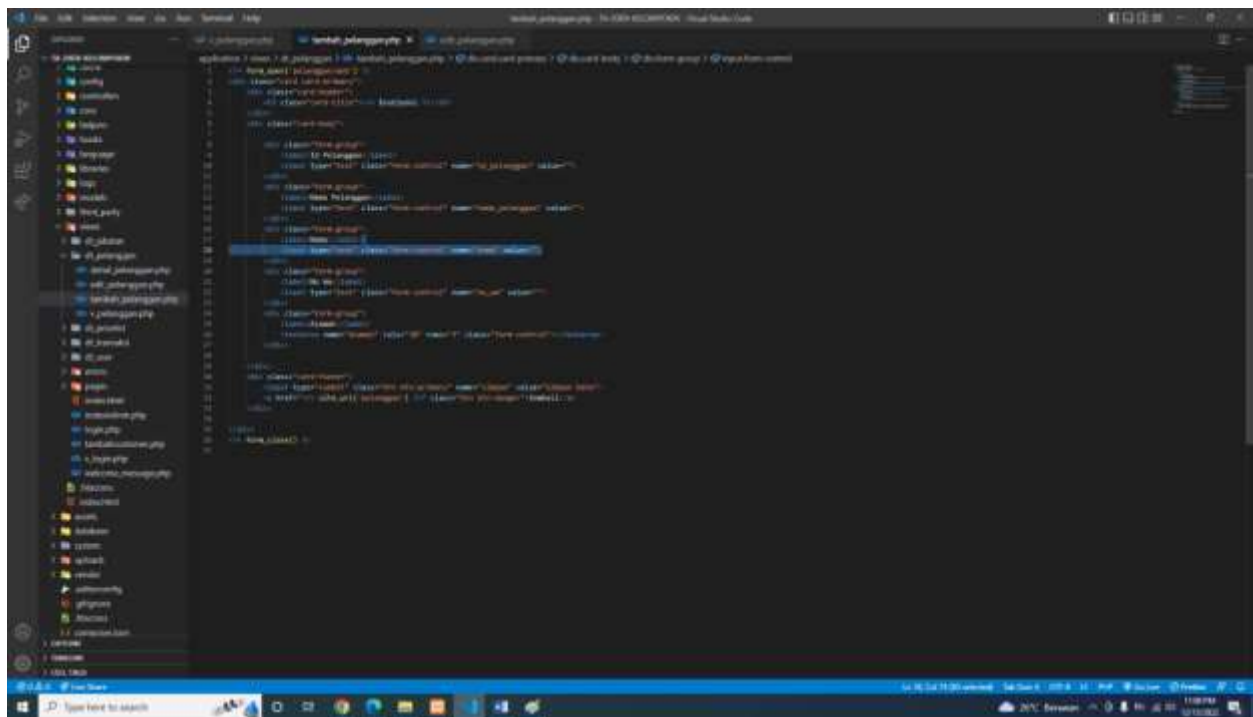


4. Didalam folder dt\_pricelist berisi :

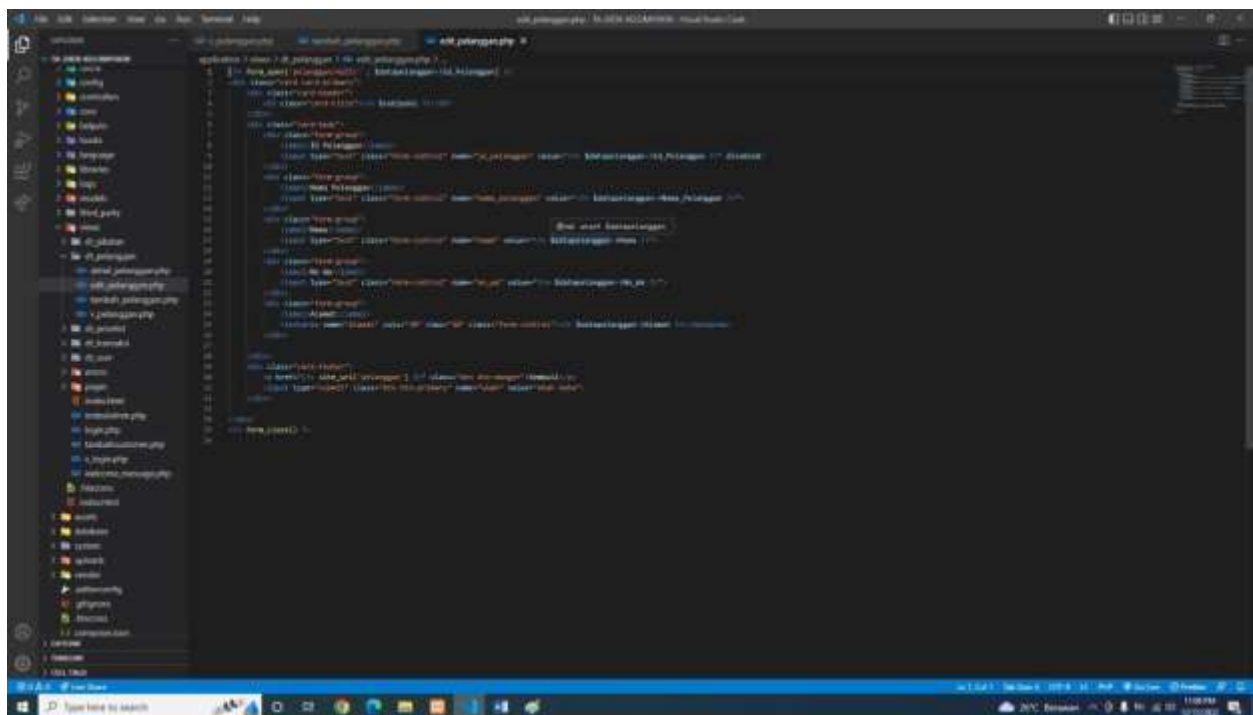
- ✓ v\_pricelist.php yaitu view untuk menampilkan data pricelist :



- ✓ tambah\_pricelist.php yaitu page untuk menambahkan data pricelist :

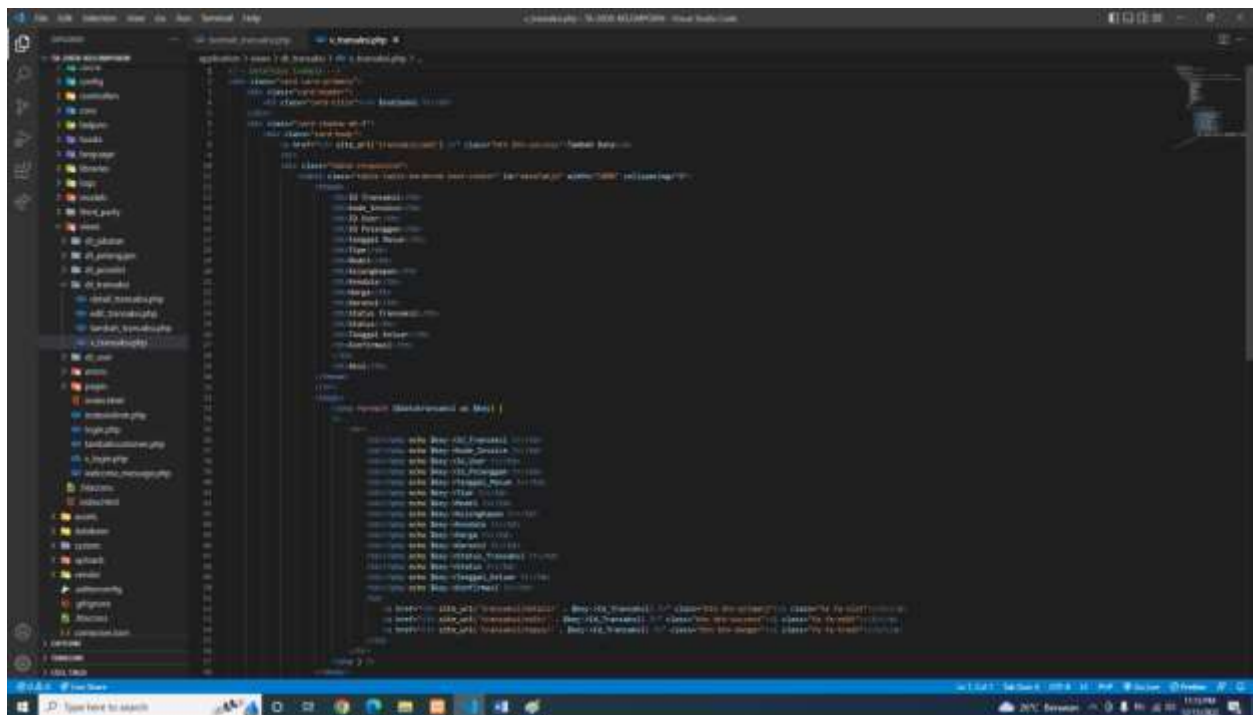


- ✧ edit\_pricelist.php yaitu page untuk mengubah data pricelist :



## 5. Didalam folder dt\_transaksi berisi :

- ✧ v\_trasnsaksi.php yaitu view untuk menampilkan data transaksi :



```

<?php
require_once('koneksi.php');

// Validasi form
if ($_POST) {
    $nama_barang = $_POST['nama_barang'];
    $jumlah_barang = $_POST['jumlah_barang'];
    $tanggal_transaksi = $_POST['tanggal_transaksi'];
    $nama_pelanggan = $_POST['nama_pelanggan'];

    // Cek apakah barang sudah ada di tbl_barang
    $query_barang = "SELECT * FROM tbl_barang WHERE nama_barang = '$nama_barang'";
    $result_barang = mysqli_query($koneksi, $query_barang);

    if (mysqli_num_rows($result_barang) > 0) {
        // Barang sudah ada, tambahkan ke tbl_transaksi
        $query_transaksi = "INSERT INTO tbl_transaksi (nama_barang, jumlah_barang, tanggal_transaksi, nama_pelanggan) VALUES ('$nama_barang', '$jumlah_barang', '$tanggal_transaksi', '$nama_pelanggan')";
        $result_transaksi = mysqli_query($koneksi, $query_transaksi);

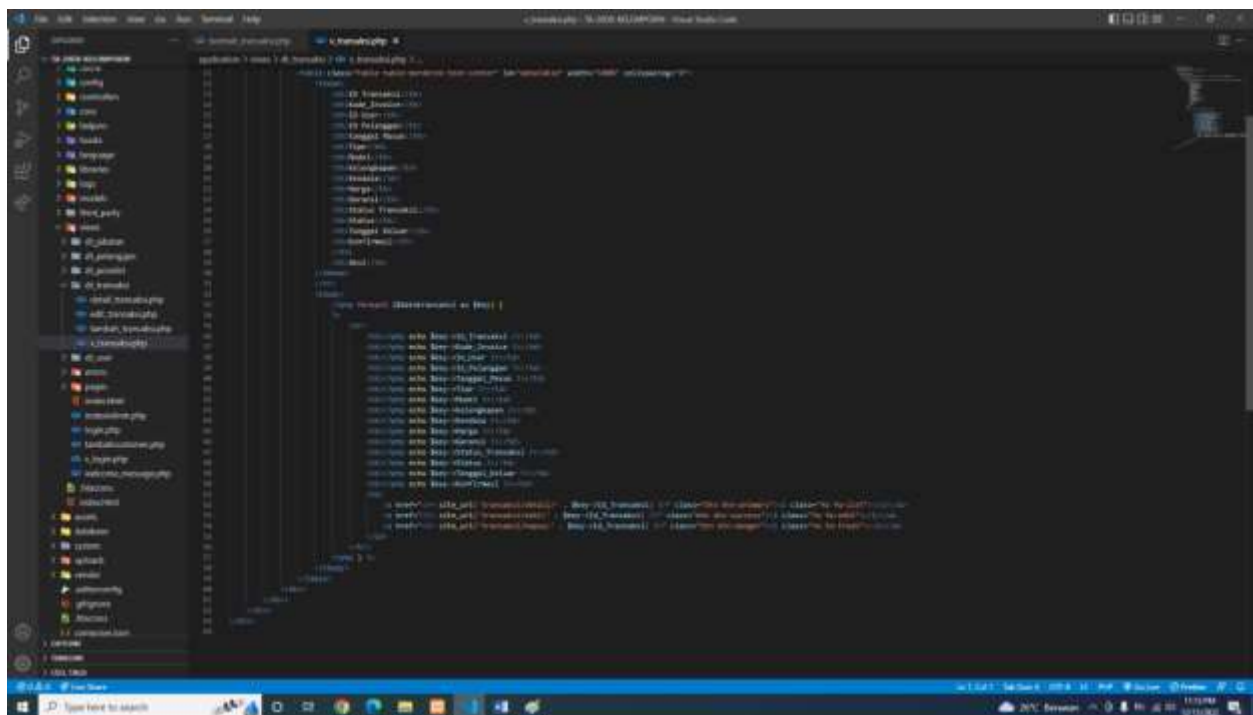
        if ($result_transaksi) {
            // Barang berhasil ditambahkan ke tbl_transaksi
            echo "Berhasil menambahkan barang ke tbl_transaksi";
        } else {
            // Gagal menambahkan barang ke tbl_transaksi
            echo "Gagal menambahkan barang ke tbl_transaksi";
        }
    } else {
        // Barang belum ada, tambahkan ke tbl_barang
        $query_barang = "INSERT INTO tbl_barang (nama_barang, jumlah_barang) VALUES ('$nama_barang', '$jumlah_barang')";
        $result_barang = mysqli_query($koneksi, $query_barang);

        if ($result_barang) {
            // Barang berhasil ditambahkan ke tbl_barang
            echo "Berhasil menambahkan barang ke tbl_barang";
        } else {
            // Gagal menambahkan barang ke tbl_barang
            echo "Gagal menambahkan barang ke tbl_barang";
        }
    }
}

// Tampilkan data transaksi
$query_transaksi = "SELECT * FROM tbl_transaksi";
$result_transaksi = mysqli_query($koneksi, $query_transaksi);

if (mysqli_num_rows($result_transaksi) > 0) {
    echo "Berhasil menampilkan data transaksi";
} else {
    echo "Gagal menampilkan data transaksi";
}

```



```

<?php
require_once('koneksi.php');

// Validasi form
if ($_POST) {
    $nama_barang = $_POST['nama_barang'];
    $jumlah_barang = $_POST['jumlah_barang'];
    $tanggal_transaksi = $_POST['tanggal_transaksi'];
    $nama_pelanggan = $_POST['nama_pelanggan'];

    // Cek apakah barang sudah ada di tbl_barang
    $query_barang = "SELECT * FROM tbl_barang WHERE nama_barang = '$nama_barang'";
    $result_barang = mysqli_query($koneksi, $query_barang);

    if (mysqli_num_rows($result_barang) > 0) {
        // Barang sudah ada, tambahkan ke tbl_transaksi
        $query_transaksi = "INSERT INTO tbl_transaksi (nama_barang, jumlah_barang, tanggal_transaksi, nama_pelanggan) VALUES ('$nama_barang', '$jumlah_barang', '$tanggal_transaksi', '$nama_pelanggan')";
        $result_transaksi = mysqli_query($koneksi, $query_transaksi);

        if ($result_transaksi) {
            // Barang berhasil ditambahkan ke tbl_transaksi
            echo "Berhasil menambahkan barang ke tbl_transaksi";
        } else {
            // Gagal menambahkan barang ke tbl_transaksi
            echo "Gagal menambahkan barang ke tbl_transaksi";
        }
    } else {
        // Barang belum ada, tambahkan ke tbl_barang
        $query_barang = "INSERT INTO tbl_barang (nama_barang, jumlah_barang) VALUES ('$nama_barang', '$jumlah_barang')";
        $result_barang = mysqli_query($koneksi, $query_barang);

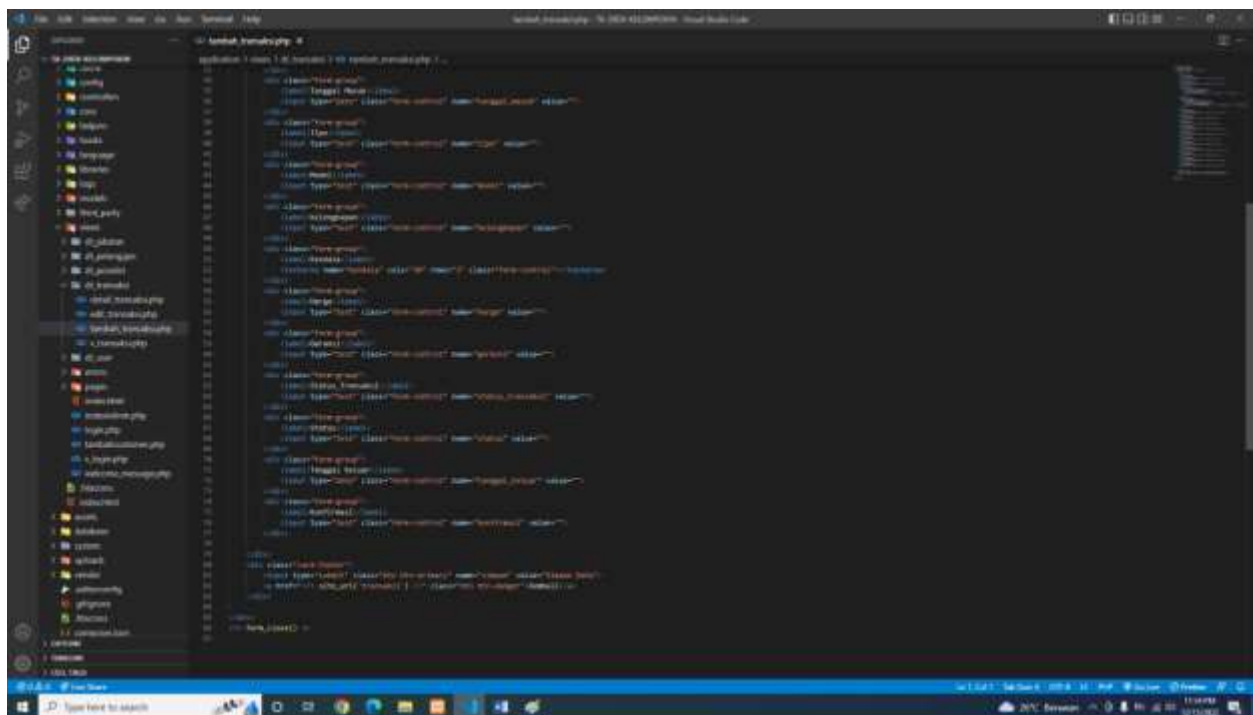
        if ($result_barang) {
            // Barang berhasil ditambahkan ke tbl_barang
            echo "Berhasil menambahkan barang ke tbl_barang";
        } else {
            // Gagal menambahkan barang ke tbl_barang
            echo "Gagal menambahkan barang ke tbl_barang";
        }
    }
}

// Tampilkan data transaksi
$query_transaksi = "SELECT * FROM tbl_transaksi";
$result_transaksi = mysqli_query($koneksi, $query_transaksi);

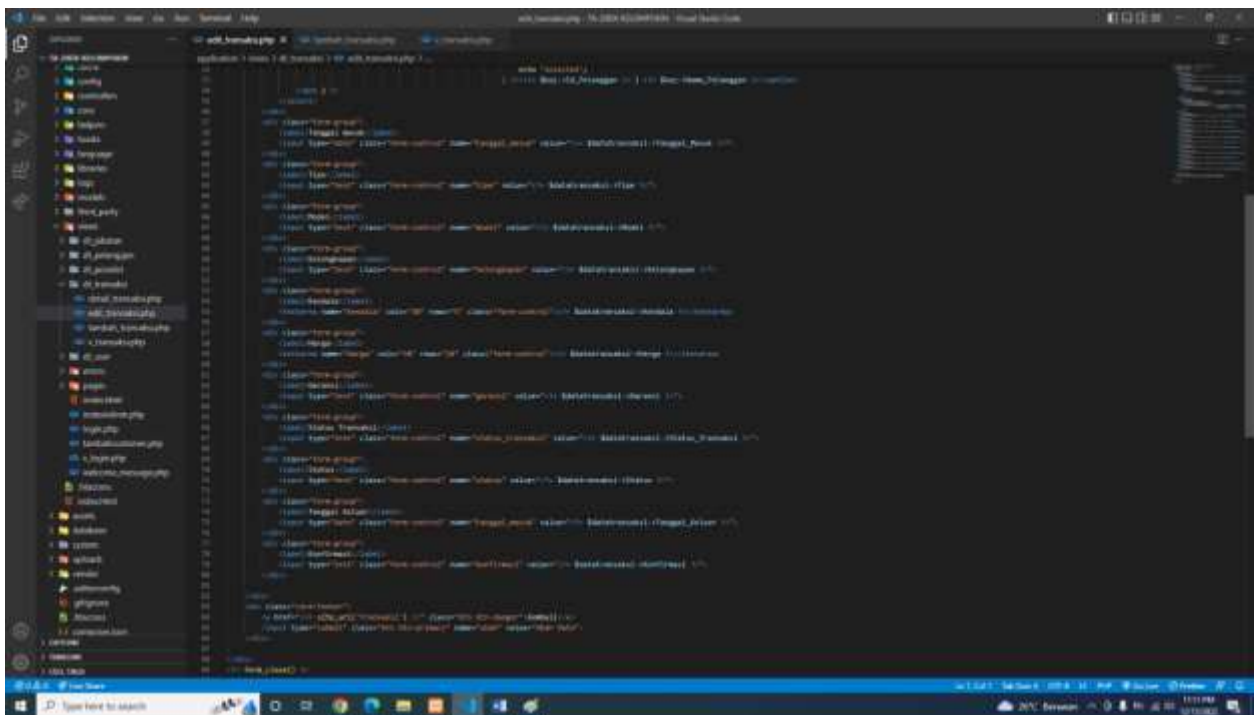
if (mysqli_num_rows($result_transaksi) > 0) {
    echo "Berhasil menampilkan data transaksi";
} else {
    echo "Gagal menampilkan data transaksi";
}

```

✓ tambah\_transaksi.php yaitu page untuk menambahkan data transaksi :



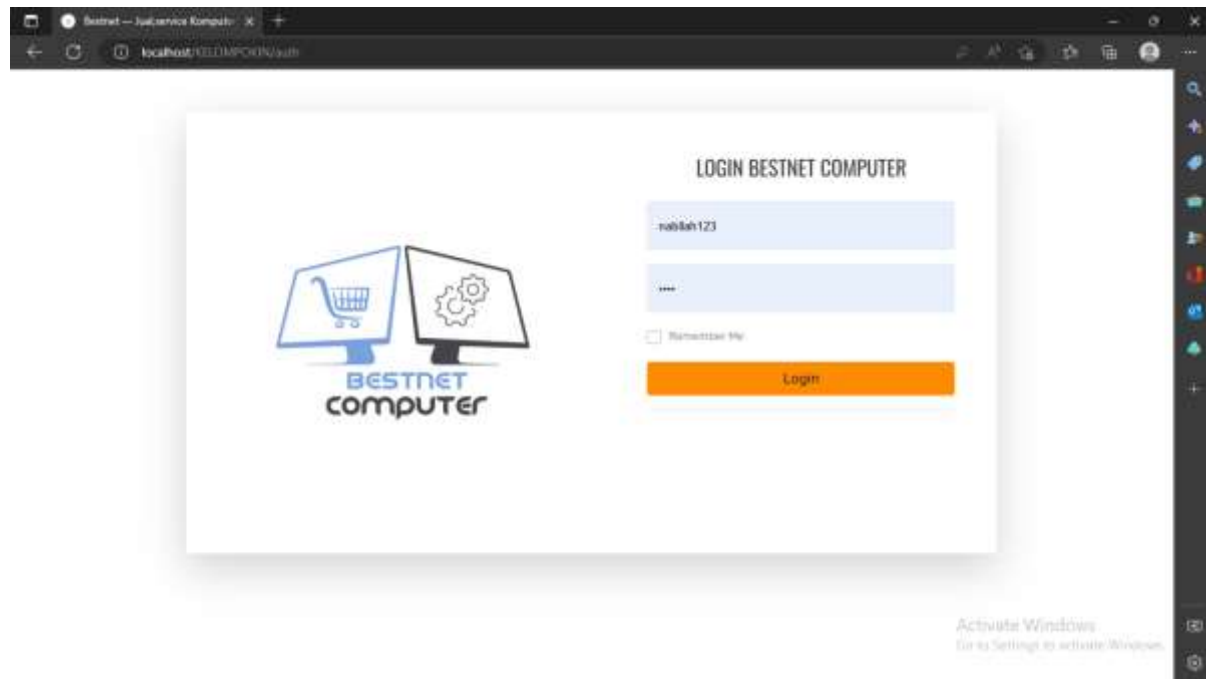
- ✓ edit\_transaksi.php yaitu page untuk mengubah data transaksi :



## Penjelasan Project Tahap 2 (60%)

### Hasil Tampilan Website :

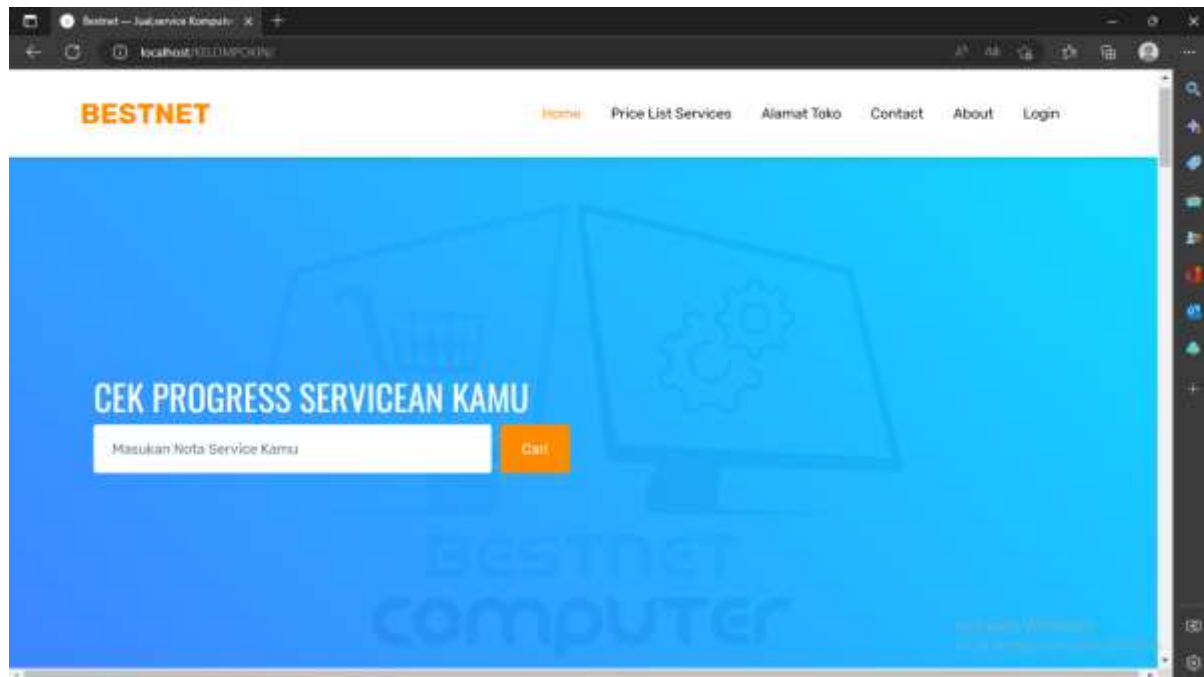
#### 1. Tampilan Login :



Tampilan Halaman Login yang berisi Username dan Password.

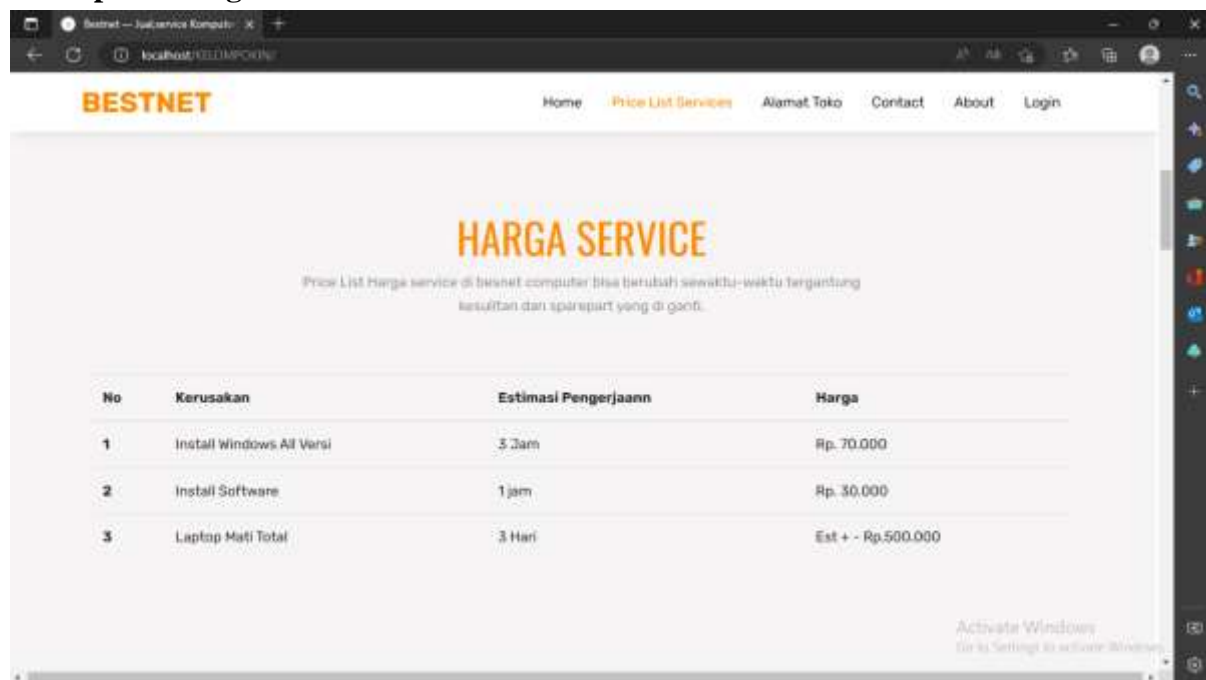


## 2. Tampilan Home :



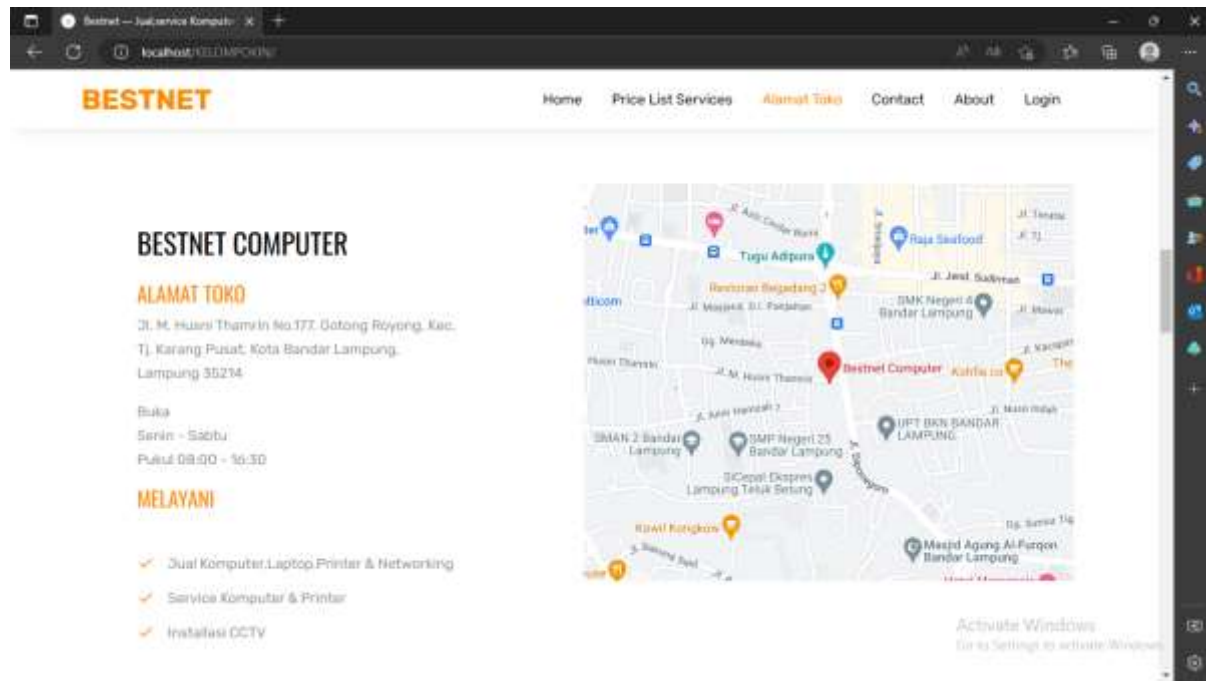
Tampilan Menu Home yang berisi CEK PROGRES SERVICE untuk mengecek status progress servicean.

## 3. Tampilan Harga Service :



Menu Harga Service menampilkan data harga servicean sesuai dengan kerusakannya

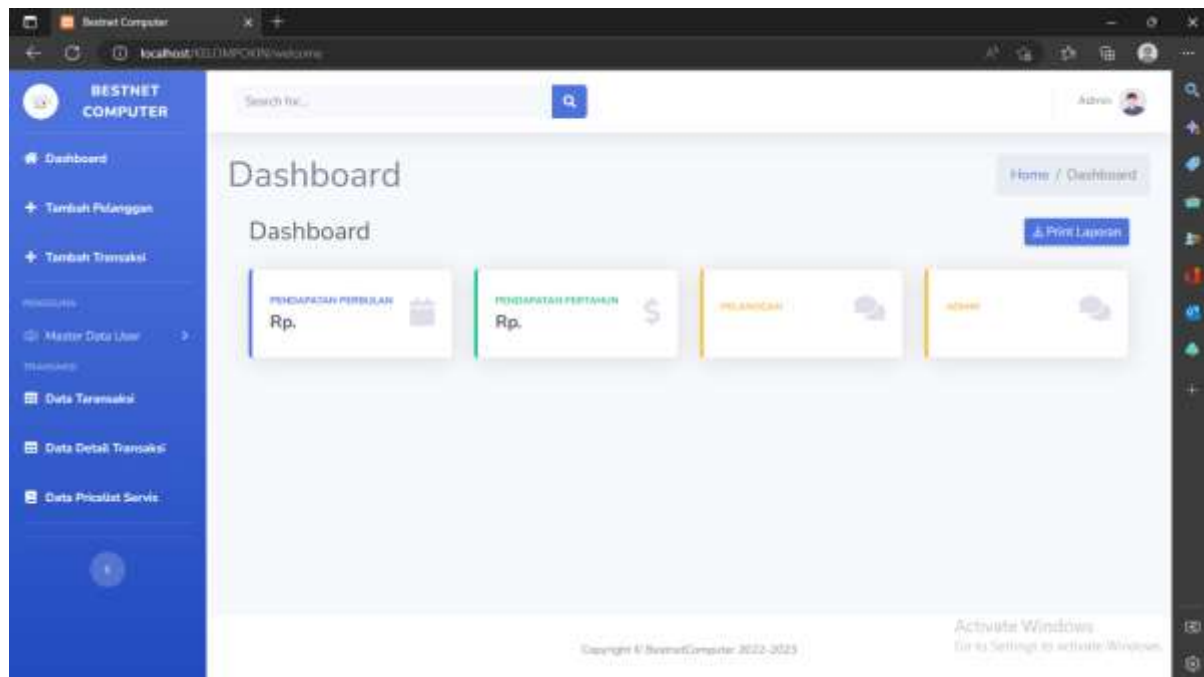
#### 4. Tampilan Alamat Toko :



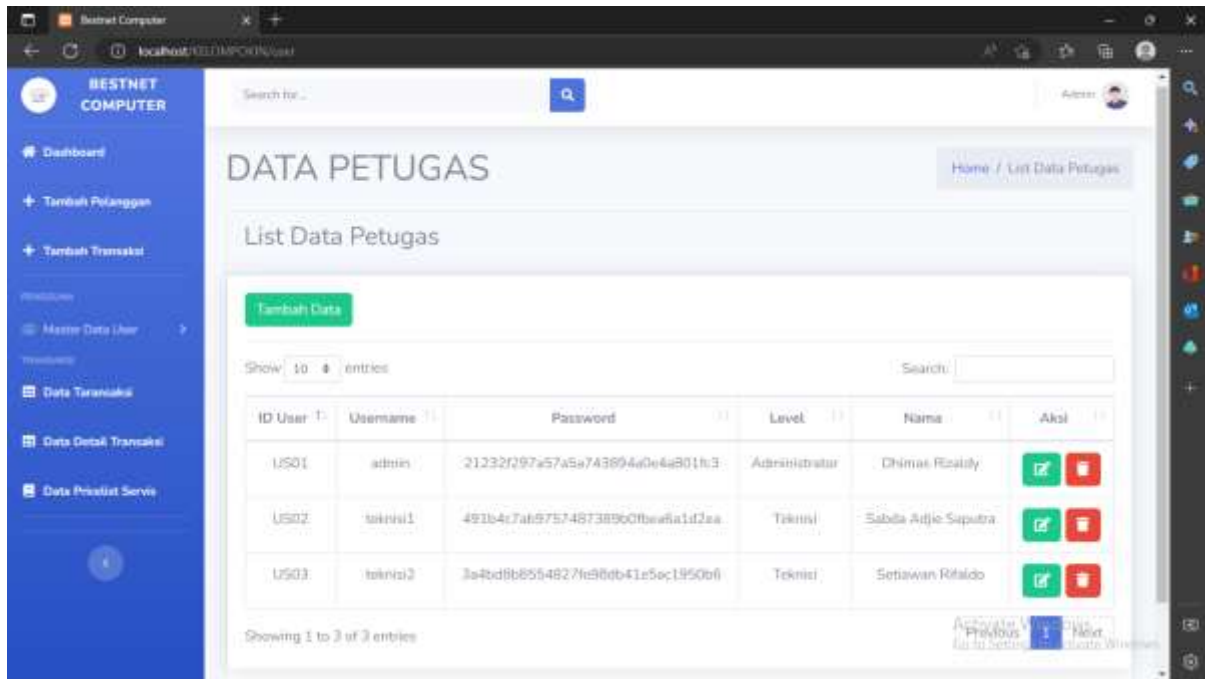
Alamat Toko menampilkan alamat toko sesuai dengan lokasi dimaps.

#### Hasil Tampilan Admin:

##### 1. Tampilan Dashboard



## 2. Tampilan Data Petugas :



DATA PETUGAS

Home / List Data Petugas

List Data Petugas

Tambah Data

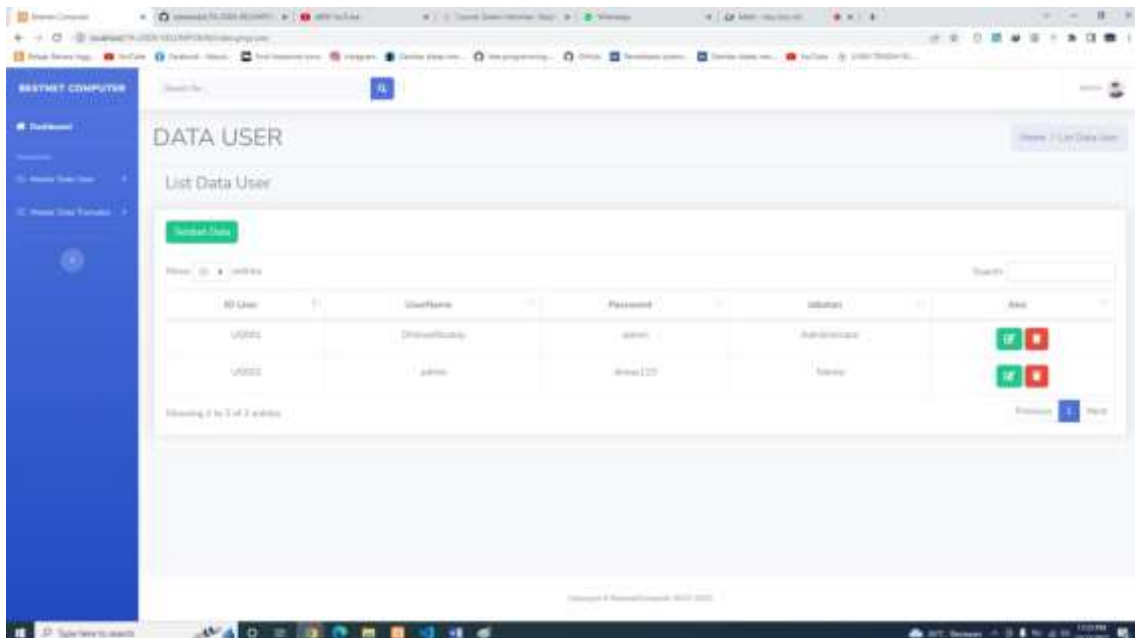
Show 10 entries

| ID User | Username | Password                          | Level         | Nama                | Aksi  |
|---------|----------|-----------------------------------|---------------|---------------------|---|
| US01    | admin    | 21232f297a57a5a743894a0e4a801fc3  | Administrator | Dhimas Rizaldi      | <a href="#">Edit</a> <a href="#">Delete</a> |
| US02    | teknisi1 | 491b4c7ab575748738960fbaef1a1d2aa | Teknisi       | Sabda Adjie Saputra | <a href="#">Edit</a> <a href="#">Delete</a> |
| US03    | teknisi2 | 3a4bcd8b8554827fd98db41e5ec1950b6 | Teknisi       | Setiawan Rivaldo    | <a href="#">Edit</a> <a href="#">Delete</a> |

Showing 1 to 3 of 3 entries

Menampilkan Data Petugas Admin yang terdaftar.

## 3. Tampilan User :



DATA USER

Home / List Data User

List Data User

Tambah Data

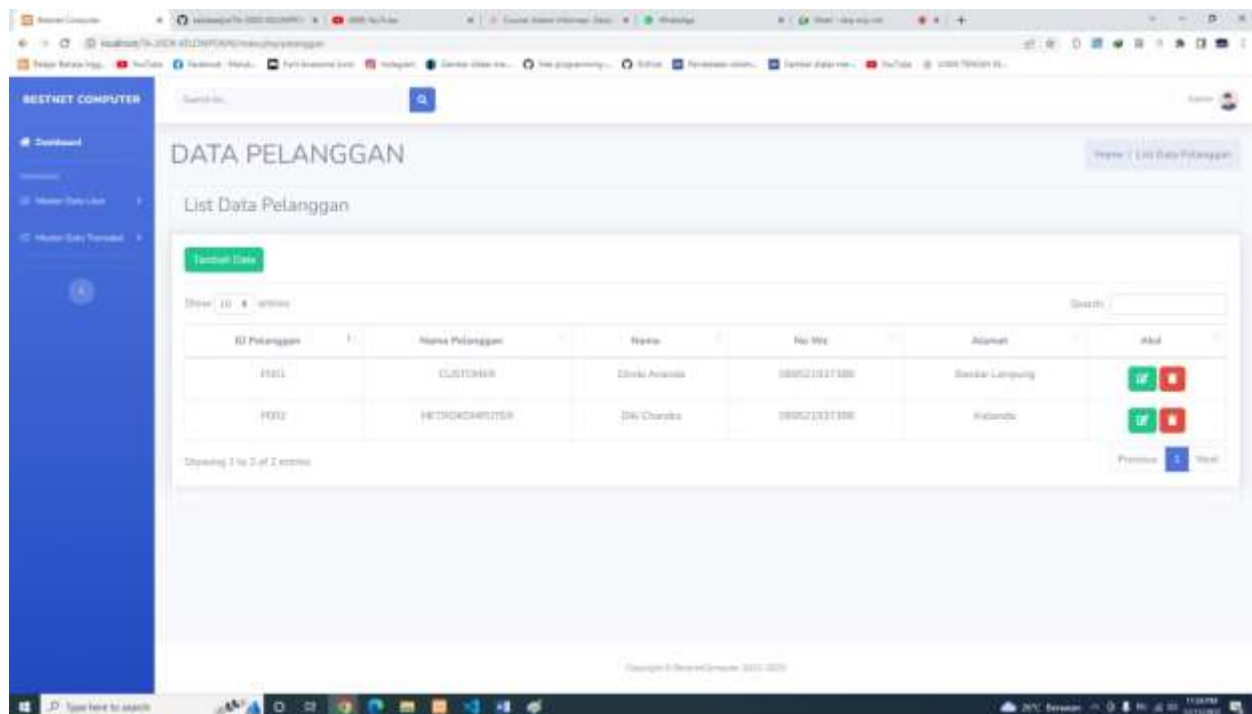
Show 10 entries

| ID User | Username      | Password | Status        | Aksi  |
|---------|---------------|----------|---------------|---|
| US01    | DhimasRizaldi | admin    | Administrator | <a href="#">Edit</a> <a href="#">Delete</a> |
| US02    | admin         | Admin123 | Teknisi       | <a href="#">Edit</a> <a href="#">Delete</a> |

Showing 2 to 2 of 2 entries

Menampilkan Data User service.

#### 4. Tampilan Pelanggan :







**DATA PELANGGAN**

List Data Pelanggan

Toggle Data

Show: 10 entries

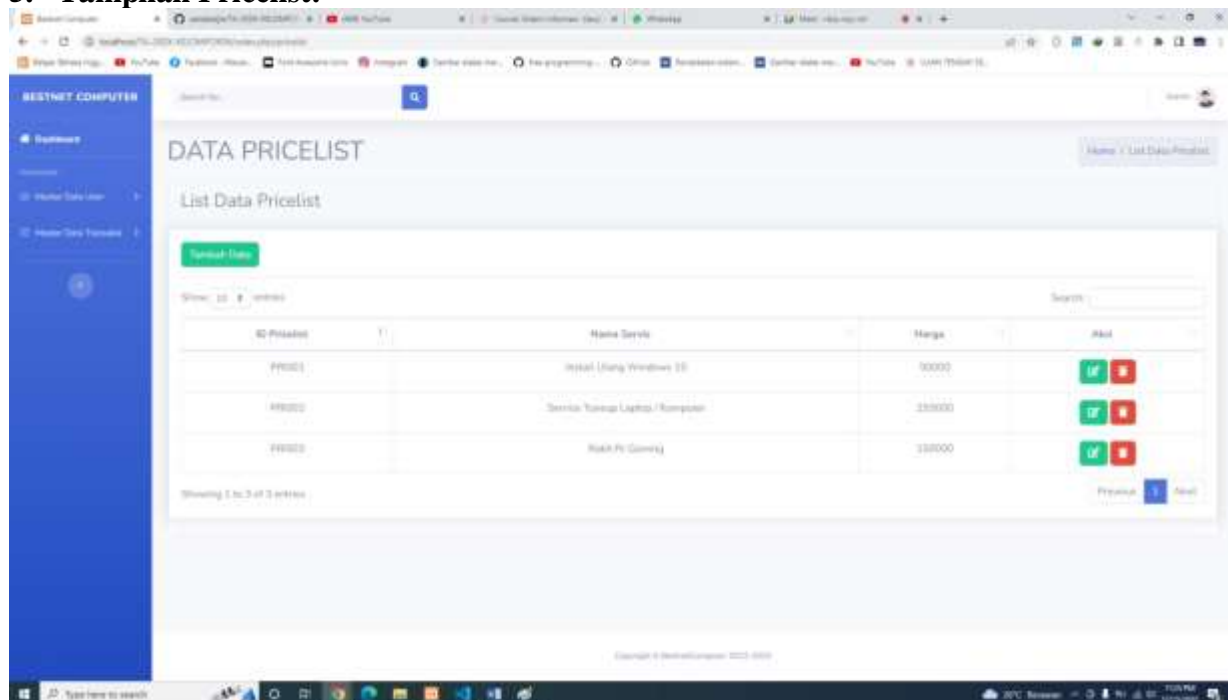
| ID Pelanggan | Nama Pelanggan | Status          | No. Wa       | Alamat         | Aksi  |
|--------------|----------------|-----------------|--------------|----------------|---|
| P001         | CUSTOMER       | Dirisk Asuransi | 089521017188 | Bondar Lampung |   |
| P002         | NETRODASRUTER  | Dikl Chandra    | 089521017188 | Kabanda        |   |

Showing 1 to 2 of 2 entries

Previous Next

Menampilkan Data Pelanggan toko.

#### 5. Tampilan Pricelist:









**DATA PRICELIST**

List Data Pricelist

Toggle Data

Show: 10 entries

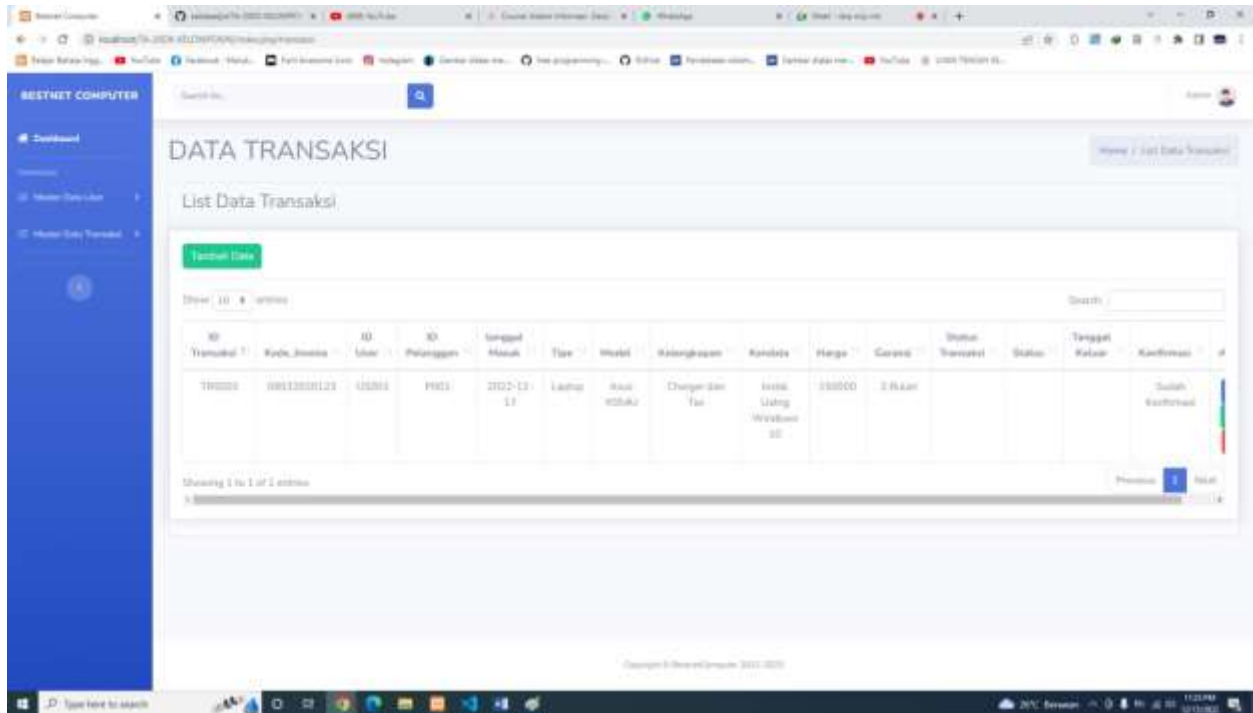
| ID Pricelist | Nama Servis                      | Harga  | Aksi  |
|--------------|----------------------------------|--------|---|
| P0001        | Instal Ulang Windows 10          | 10000  |   |
| P0002        | Servis Tenggol Laptop / Komputer | 150000 |   |
| P0003        | Reparasi Gaming                  | 150000 |   |

Showing 1 to 3 of 3 entries

Previous Next

Menampilkan data list harga toko.

## 6. Tampilan Transaksi :



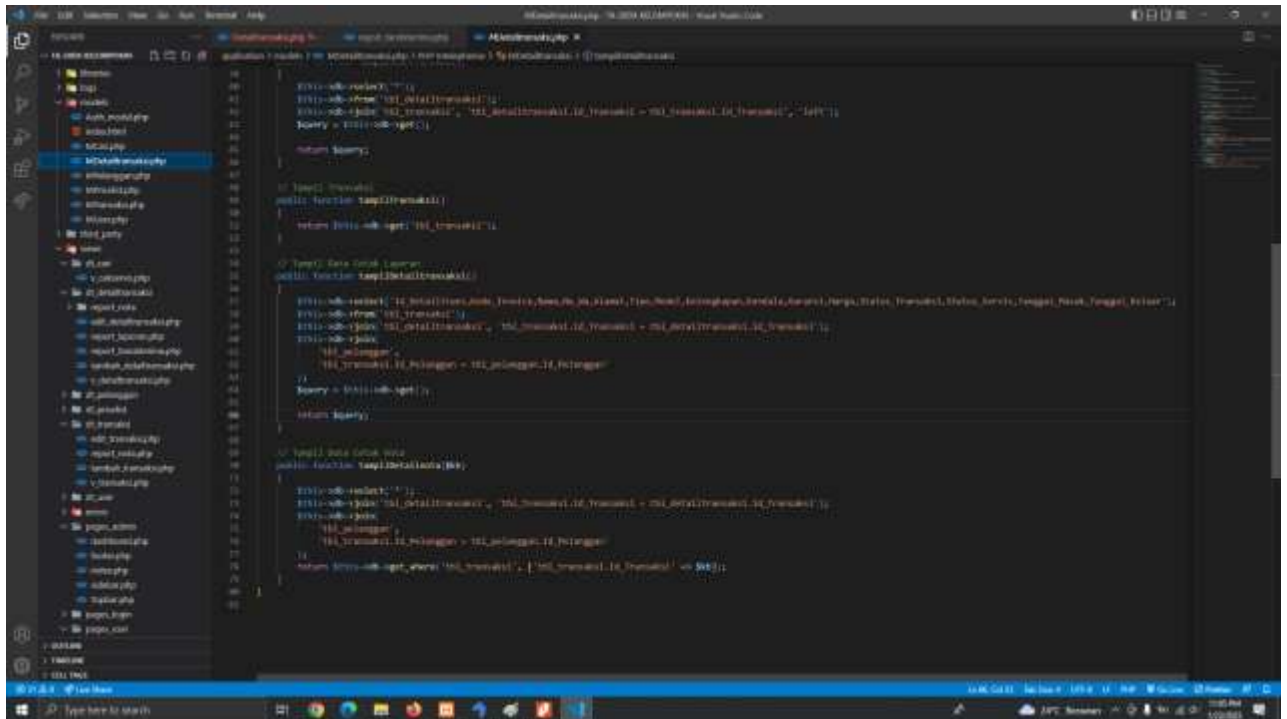
The screenshot displays a web application interface for 'BESTNET COMPUTER'. The main heading is 'DATA TRANSAKSI' with a sub-heading 'List Data Transaksi'. A green button labeled 'Tambah Data' is visible. Below the heading is a table with 14 columns: ID Transaksi, Kode Invoice, ID User, ID Pelanggan, Tanggal Masuk, Tipe, Model, Kelengkapan, Kondisi, Harga, Garansi, Status Transaksi, Status, Tanggal Keluar, and Kuantitas. A single transaction is listed with the following details: ID Transaksi: TR0001, Kode Invoice: INV123456789, ID User: U0001, ID Pelanggan: P001, Tanggal Masuk: 2022-12-11, Tipe: Laptop, Model: Asus ROG Zephyrus G14, Kelengkapan: Charger dan Tas, Kondisi: Masih Menggunakan Windows 11, Harga: 2500000, Garansi: 2 Tahun, Status Transaksi: (empty), Status: (empty), Tanggal Keluar: (empty), and Kuantitas: 1. The table footer indicates 'Showing 1 to 1 of 1 entries'. The bottom of the screen shows a Windows taskbar with the date and time 11:20 AM on 12/12/2022.

| ID Transaksi | Kode Invoice | ID User | ID Pelanggan | Tanggal Masuk | Tipe   | Model                 | Kelengkapan     | Kondisi                      | Harga   | Garansi | Status Transaksi | Status | Tanggal Keluar | Kuantitas |
|--------------|--------------|---------|--------------|---------------|--------|-----------------------|-----------------|------------------------------|---------|---------|------------------|--------|----------------|-----------|
| TR0001       | INV123456789 | U0001   | P001         | 2022-12-11    | Laptop | Asus ROG Zephyrus G14 | Charger dan Tas | Masih Menggunakan Windows 11 | 2500000 | 2 Tahun |                  |        |                | 1         |

Menampilkan Data Transaksi

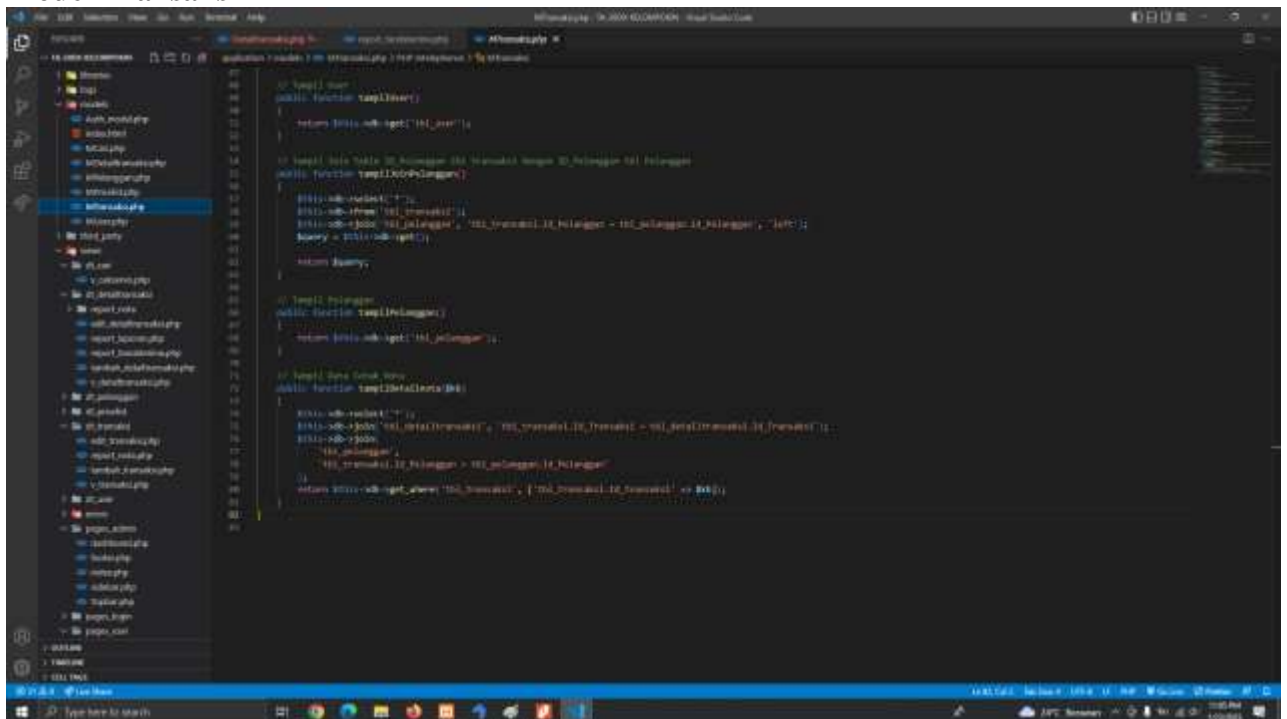
## 1. Model Detail Transaksi

## 1. Model Detail Transaksi



Menambahkan function tampilDetailtransaksi() dan function tampilDetailnota()

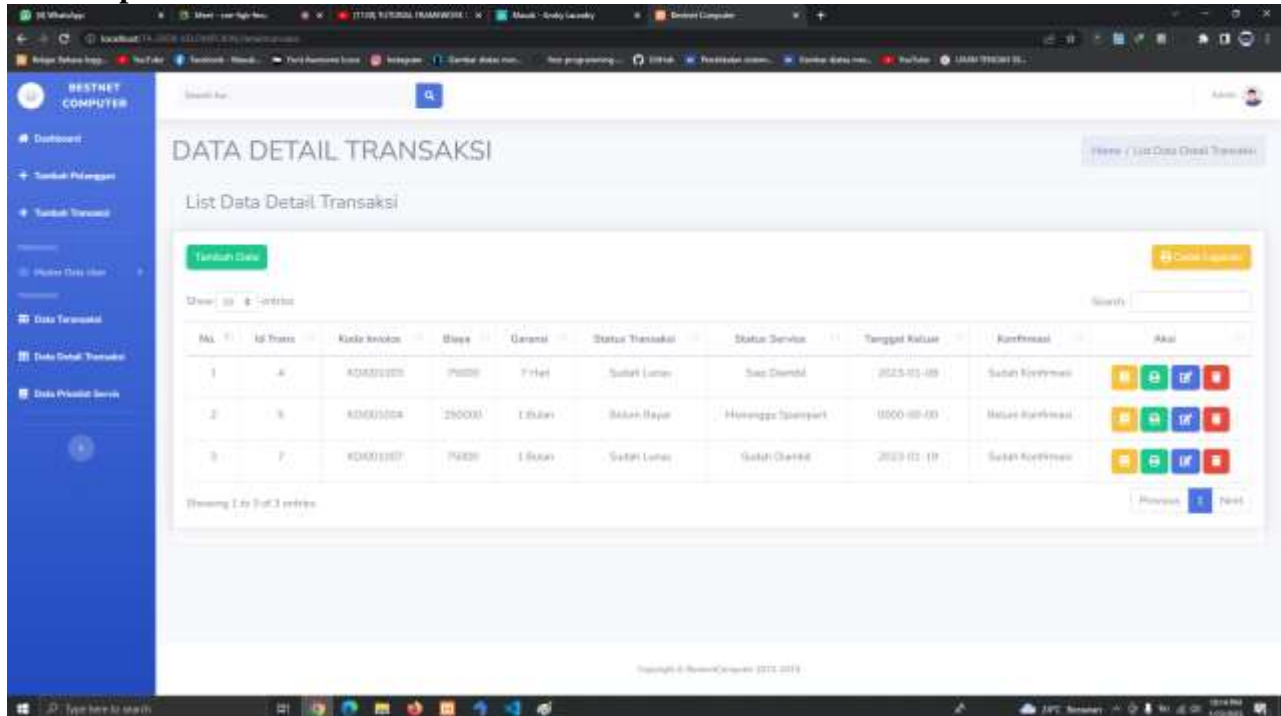
## 2. Model Transaksi



Menambahkan function tampilUser(), tampilJoinPelanggan(), tampilPelanggan(), dan tampilDetailnota().

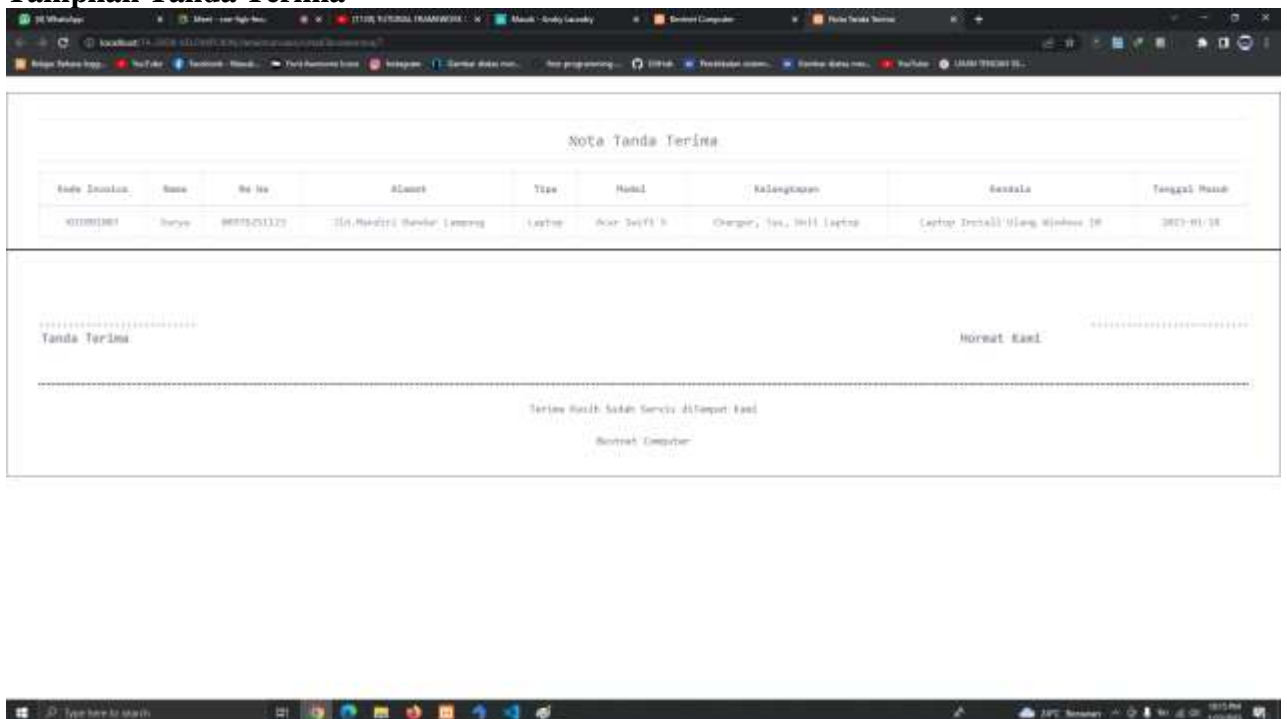


### 3. Tampilan Data Detail Transaksi



Menampilkan List Detail Transaksi sesuai dengan data yang diinputkan.

#### 4. Tampilan Tanda Terima



Tampilan Nota Tanda Terima yang siap untuk dicetak.

## 5. Tampilan Laporan Transaksi

30 WhatsApp

Meet - via Google

11120 101200 1000000000

Meet - Andy Lasky

Barotrah Computer

Ceklist Lemas Transaksi

Barotrah Computer

Barotrah Computer

Barotrah Computer

Barotrah Computer

Barotrah Computer

Barotrah Computer

Barotrah Computer

Barotrah Computer

Barotrah Computer

Barotrah Computer

Barotrah Computer

Barotrah Computer

Barotrah Computer

Barotrah Computer

Barotrah Computer

Barotrah Computer

Barotrah Computer

Barotrah Computer

Barotrah Computer

Barotrah Computer

Barotrah Computer

Barotrah Computer

Barotrah Computer

Barotrah Computer

Barotrah Computer

Barotrah Computer

Barotrah Computer

Barotrah Computer

Barotrah Computer

Barotrah Computer

Barotrah Computer

Barotrah Computer

Barotrah Computer

Barotrah Computer

Barotrah Computer

Barotrah Computer

Barotrah Computer

Barotrah Computer

Barotrah Computer

Barotrah Computer

Barotrah Computer

Barotrah Computer

Barotrah Computer

Barotrah Computer

Barotrah Computer

Barotrah Computer

Barotrah Computer

Barotrah Computer

Barotrah Computer

Barotrah Computer

Barotrah Computer

Barotrah Computer

Barotrah Computer

Barotrah Computer

Barotrah Computer

Barotrah Computer

Barotrah Computer

Barotrah Computer

Barotrah Computer

Barotrah Computer

Barotrah Computer

Barotrah Computer

Barotrah Computer

Barotrah Computer

Barotrah Computer

Barotrah Computer

Barotrah Computer

Barotrah Computer

Barotrah Computer

Barotrah Computer

Barotrah Computer

Barotrah Computer

Barotrah Computer

Barotrah Computer

Barotrah Computer

Barotrah Computer

Barotrah Computer

Barotrah Computer

Barotrah Computer

Barotrah Computer

Barotrah Computer

Barotrah Computer

Barotrah Computer

Barotrah Computer

Barotrah Computer

Barotrah Computer

Barotrah Computer

Barotrah Computer

Barotrah Computer

Barotrah Computer

Barotrah Computer

Barotrah Computer

Barotrah Computer

Barotrah Computer

Barotrah Computer

Barotrah Computer

Barotrah Computer

Barotrah Computer

Barotrah Computer

Barotrah Computer

Barotrah Computer

Barotrah Computer

Barotrah Computer

Barotrah Computer

Barotrah Computer

Barotrah Computer

Barotrah Computer

Barotrah Computer

Barotrah Computer

Barotrah Computer

Barotrah Computer

Barotrah Computer

Barotrah Computer

Barotrah Computer

Barotrah Computer

Barotrah Computer

Barotrah Computer

Barotrah Computer

Barotrah Computer

Barotrah Computer

Barotrah Computer

Barotrah Computer

Barotrah Computer

Barotrah Computer

Barotrah Computer

Barotrah Computer

Barotrah Computer

Barotrah Computer

Barotrah Computer

Barotrah Computer

Barotrah Computer

Barotrah Computer

Barotrah Computer

Barotrah Computer

Barotrah Computer

Barotrah Computer

Barotrah Computer

Barotrah Computer

Barotrah Computer

Barotrah Computer

Barotrah Computer

Barotrah Computer

Barotrah Computer

Barotrah Computer

Barotrah Computer

Barotrah Computer

Barotrah Computer

Barotrah Computer

Barotrah Computer

Barotrah Computer

Barotrah Computer

Barotrah Computer

Barotrah Computer

Barotrah Computer

Barotrah Computer

Barotrah Computer

Barotrah Computer

Barotrah Computer

Barotrah Computer

Barotrah Computer

Barotrah Computer

Barotrah Computer

Barotrah Computer

Barotrah Computer

Barotrah Computer

Barotrah Computer

Barotrah Computer

Barotrah Computer

Barotrah Computer

Barotrah Computer

Barotrah Computer

Barotrah Computer

Barotrah Computer

Barotrah Computer

Barotrah Computer

Barotrah Computer

Barotrah Computer

Barotrah Computer

Barotrah Computer

Barotrah Computer

Barotrah Computer

Barotrah Computer

Barotrah Computer

Barotrah Computer

Barotrah Computer

Barotrah Computer

Barotrah Computer

Barotrah Computer

Barotrah Computer

Barotrah Computer

Barotrah Computer

Barotrah Computer

Barotrah Computer

Barotrah Computer

Barotrah Computer

Barotrah Computer

Barotrah Computer

Barotrah Computer

Barotrah Computer

Barotrah Computer

Barotrah Computer

Barotrah Computer

Barotrah Computer

Barotrah Computer

Barotrah Computer

Barotrah Computer

Barotrah Computer

Barotrah Computer

Barotrah Computer

Barotrah Computer

Barotrah Computer

Barotrah Computer

Barotrah Computer

Barotrah Computer

Barotrah Computer

Barotrah Computer

Barotrah Computer

Barotrah Computer

Barotrah Computer

Barotrah Computer

Barotrah Computer

Barotrah Computer

Barotrah Computer

Barotrah Computer

Barotrah Computer

Barotrah Computer

Barotrah Computer

Barotrah Computer

Barotrah Computer

Barotrah Computer

Barotrah Computer

Barotrah Computer

Barotrah Computer

Barotrah Computer

Barotrah Computer

Barotrah Computer

Barotrah Computer

Barotrah Computer

Barotrah Computer

Barotrah Computer

Barotrah Computer

Barotrah Computer

Barotrah Computer

Barotrah Computer

Barotrah Computer

Barotrah Computer

Barotrah Computer

Barotrah Computer

Barotrah Computer

Barotrah Computer

Barotrah Computer

Barotrah Computer

Barotrah Computer

Barotrah Computer

Barotrah Computer

Barotrah Computer

Barotrah Computer

Barotrah Computer

Barotrah Computer

Barotrah Computer

Barotrah Computer

Barotrah Computer

Barotrah Computer

Barotrah Computer

Barotrah Computer

Barotrah Computer

Barotrah Computer

Barotrah Computer

Barotrah Computer

Barotrah Computer

Barotrah Computer

Barotrah Computer

Barotrah Computer

Barotrah Computer

Barotrah Computer

Barotrah Computer

Barotrah Computer

Barotrah Computer

Barotrah Computer

Barotrah Computer

Barotrah Computer

Barotrah Computer

Barotrah Computer

Barotrah Computer

Barotrah Computer

Barotrah Computer

Barotrah Computer

Barotrah Computer

Barotrah Computer

Barotrah Computer

Barotrah Computer

Barotrah Computer

Barotrah Computer

Barotrah Computer

Barotrah Computer

Barotrah Computer

Barotrah Computer

Barotrah Computer

Barotrah Computer

Barotrah Computer

Barotrah Computer

Barotrah Computer

Barotrah Computer

Barotrah Computer

Barotrah Computer

Barotrah Computer

Barotrah Computer

Barotrah Computer

Barotrah Computer

Barotrah Computer

Barotrah Computer

Barotrah Computer

Barotrah Computer

Barotrah Computer

Barotrah Computer

Barotrah Computer

Barotrah Computer

Barotrah Computer

Barotrah Computer

Barotrah Computer

Barotrah Computer

Barotrah Computer

Barotrah Computer

Barotrah Computer

Barotrah Computer

Barotrah Computer

Barotrah Computer

Barotrah Computer

Barotrah Computer

Barotrah Computer

Barotrah Computer

Barotrah Computer

Barotrah Computer

Barotrah Computer

Barotrah Computer

Barotrah Computer

Barotrah Computer

Barotrah Computer

Barotrah Computer

Barotrah Computer

Barotrah Computer

Barotrah Computer

Barotrah Computer

Barotrah Computer

Barotrah Computer

Barotrah Computer

Barotrah Computer

Barotrah Computer

Barotrah Computer

Barotrah Computer

Barotrah Computer

Barotrah Computer

Barotrah Computer

Barotrah Computer

Barotrah Computer

Barotrah Computer

Barotrah Computer

Barotrah Computer

Barotrah Computer

Barotrah Computer

Barotrah Computer

Barotrah Computer

Barotrah Computer

Barotrah Computer

Barotrah Computer

Barotrah Computer

Barotrah Computer

Barotrah Computer

Barotrah Computer

Barotrah Computer

Barotrah Computer

Barotrah Computer

Barotrah Computer

Barotrah Computer

Barotrah Computer

Barotrah Computer

Barotrah Computer

Barotrah Computer

Barotrah Computer

Barotrah Computer

Barotrah Computer

Barotrah Computer

Barotrah Computer

Barotrah Computer

Barotrah Computer

Barotrah Computer

Barotrah Computer

Barotrah Computer

Barotrah Computer

Barotrah Computer

Barotrah Computer

Barotrah Computer

Barotrah Computer

Barotrah Computer

Barotrah Computer

Barotrah Computer

Barotrah Computer

Barotrah Computer

Barotrah Computer

Barotrah Computer

Barotrah Computer

Barotrah Computer

Barotrah Computer

Barotrah Computer

Barotrah Computer

Barotrah Computer

Barotrah Computer

Barotrah Computer

Barotrah Computer

Barotrah Computer

Barotrah Computer

Barotrah Computer

Barotrah Computer

Barotrah Computer

Barotrah Computer

Barotrah Computer

Barotrah Computer

Barotrah Computer

Barotrah Computer

Barotrah Computer

Barotrah Computer

Barotrah Computer

Barotrah Computer

Barotrah Computer

Barotrah Computer

Barotrah Computer

Barotrah Computer

Barotrah Computer

Barotrah Computer

Barotrah Computer

Barotrah Computer

Barotrah Computer

Barotrah Computer

Barotrah Computer

Barotrah Computer

Barotrah Computer

Barotrah Computer

Barotrah Computer

Barotrah Computer

Barotrah Computer

Barotrah Computer

Barotrah

Tampilan Nota Detail Laporan Transaksi yang siap untuk dicetak.

