



Futurue-Ready Digital Solutions

*Custom websites and mobile apps tailored
to grow your brand*

✓ Custom Website Development

✓ UI/UX Design

✓ Mobile App Development

✓ Cloud Solutions



Visit for More



Phone

+92 0300 11122233



Website

www.technova.com

Project Title:
TechNova – Technology Startup Website



GROUP MEMBERS:

- Sabeen Waqas – 2025-GA-48
- Iffah Farhan – 2025-GA-32
- Shiza Eman – 2025-GA-58
- Tahira Batool – 2025-GA-44
- Huma Imam – 2025-GA-25

Course:

Applications of Information and Technology (Lab)

Instructor:

Ms. Ramsha Khalid

Date:

06-01-2026

Contents

Executive Summary	4
Project Objectives & Scope	4
Objectives:	4
Scope:	4
Site Structure & Navigation	4
Page Name	4
Purpose	4
Design Choices	6
Color Scheme	6
Typography	6
Layout Consistency	6
Page-Specific Design Considerations	7
Visual Elements	7
User Experience & Responsiveness	7
Assets Used	7
Assets	7
Source	7
How to Run / Publish the Website	8
Steps:	8
Live Website URL:	8
Excel Sheets	8
Reflection	9
LinkedIn Screenshots	10
POWERPOINT KEY SLIDES	13

Executive Summary

This project presents the design and development of a professional technology startup website named *TechNova*. The website highlights the startup's careers and team's contacts using a modern and responsive design. Supporting data has been documented and quantified using MS Excel to ensure consistency across the website, documentation, and presentations.

Project Objectives & Scope

Objectives:

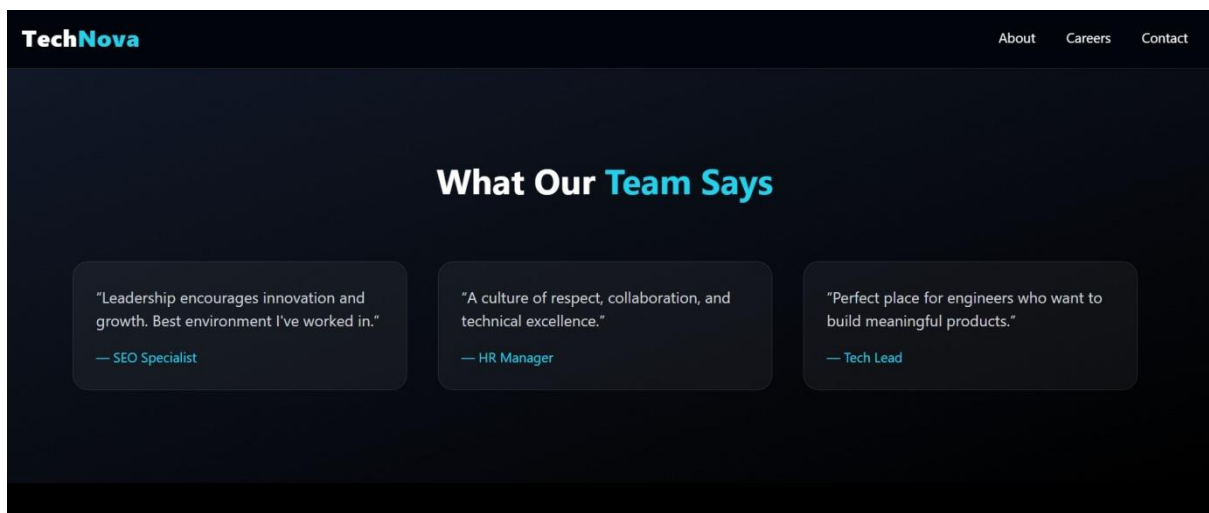
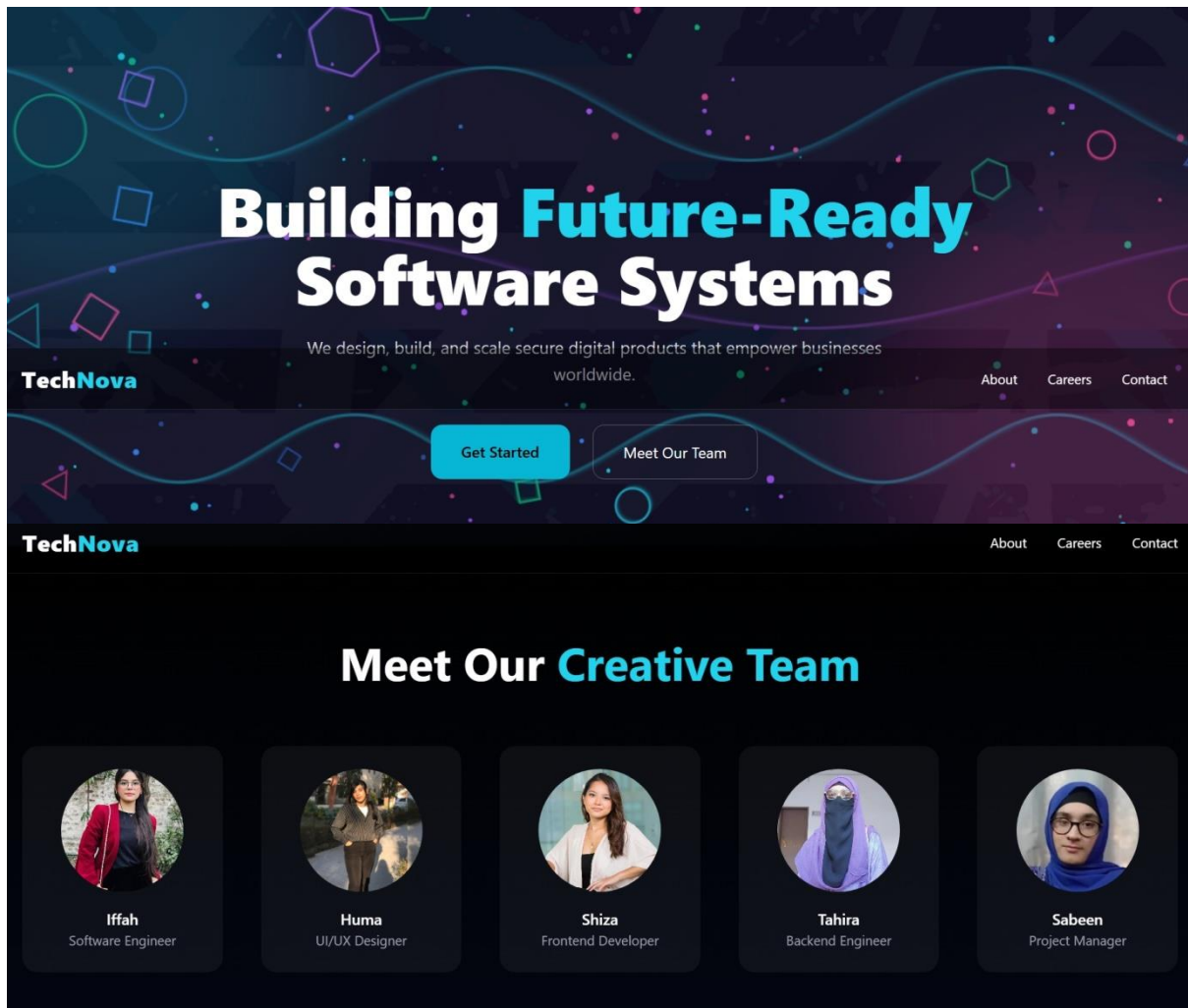
- To design a modern tech startup website
- To present careers and clearly
- To apply structured documentation and data handling

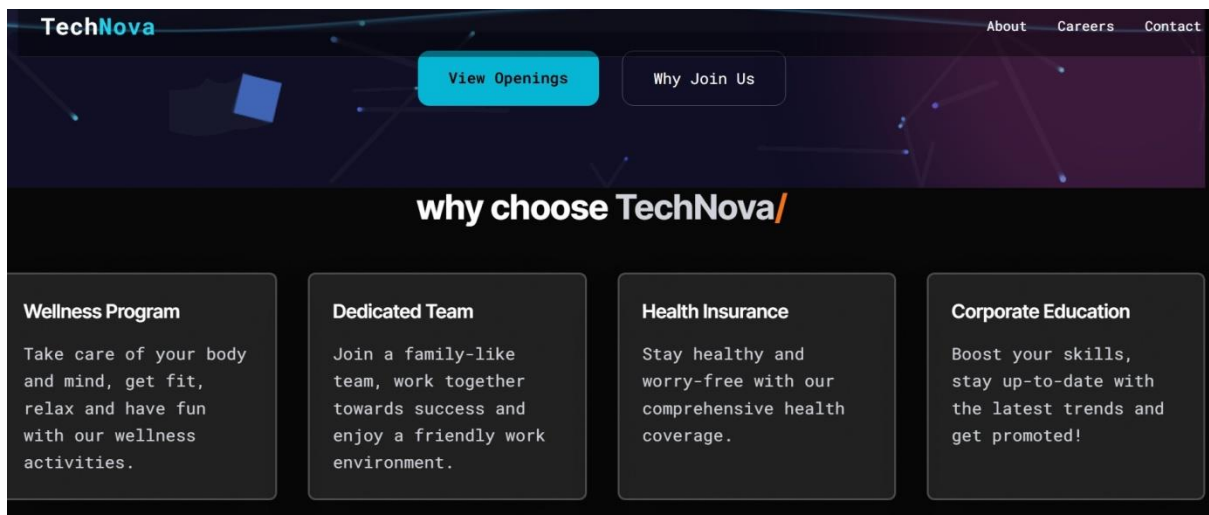
Scope:

- Static front-end website
- Includes Home, About, Careers and Contact pages
- Uses mock business data
- No backend or live transactions

Site Structure & Navigation

Page Name	Purpose
Home	Startup introduction and highlights
Careers	Display tech services offered
About Us	Company vision and team
Contact	Contact form and details





Design Choices

The TechNova website follows a consistent modern and technology-focused design across all pages to maintain a strong and professional brand identity. A unified visual style is applied throughout the website to ensure clarity, usability, and a seamless user experience.

Color Scheme

A dark-themed color palette is used across the entire website, primarily consisting of dark navy and black backgrounds. White text is used for primary content to ensure high readability, while cyan accents are consistently applied to highlight headings, icons, links, and call-to-action buttons. This color consistency reinforces brand recognition and improves visual hierarchy on all pages.

Typography

Sans-serif fonts are used throughout the website to maintain a clean and modern appearance. Headings are bold and prominent to clearly distinguish sections, while body text remains simple and readable. Font sizes are kept consistent across pages to ensure uniformity and visual balance.

Layout Consistency

All pages follow a structured layout with a fixed top navigation bar, allowing users to easily access different sections of the website. Content is arranged using grid-based layouts, ensuring proper alignment, spacing, and

responsiveness. Adequate white space is maintained to prevent visual clutter and enhance readability.

Page-Specific Design Considerations

- **Home Page:** Features a centered hero section with a strong headline, background visuals, and clear call-to-action buttons to immediately engage users.
- **Services Page:** Uses card-style sections and icons to present services in a clear and organized manner.
- **About Page:** Focuses on textual content with supporting visuals to communicate the company's mission, vision, and team.
- **Careers Page:** Designed with structured listings to display job opportunities clearly.
- **Contact Page:** Uses a simple and accessible layout with contact information and form elements for user interaction.

Visual Elements

Abstract geometric shapes, icons, and subtle graphical elements are used throughout the website to represent technology and innovation. These visuals enhance the aesthetic appeal without distracting from the main content.

User Experience & Responsiveness

The website is designed to be responsive, ensuring proper display on desktops, tablets, and mobile devices. Interactive elements such as buttons and links are clearly distinguishable, improving usability and navigation across all pages.

Assets Used

Assets Source

Icons Font Awesome

Fonts Google Fonts

Data Self-created startup mock data

Images Unsplash

How to Run / Publish the Website

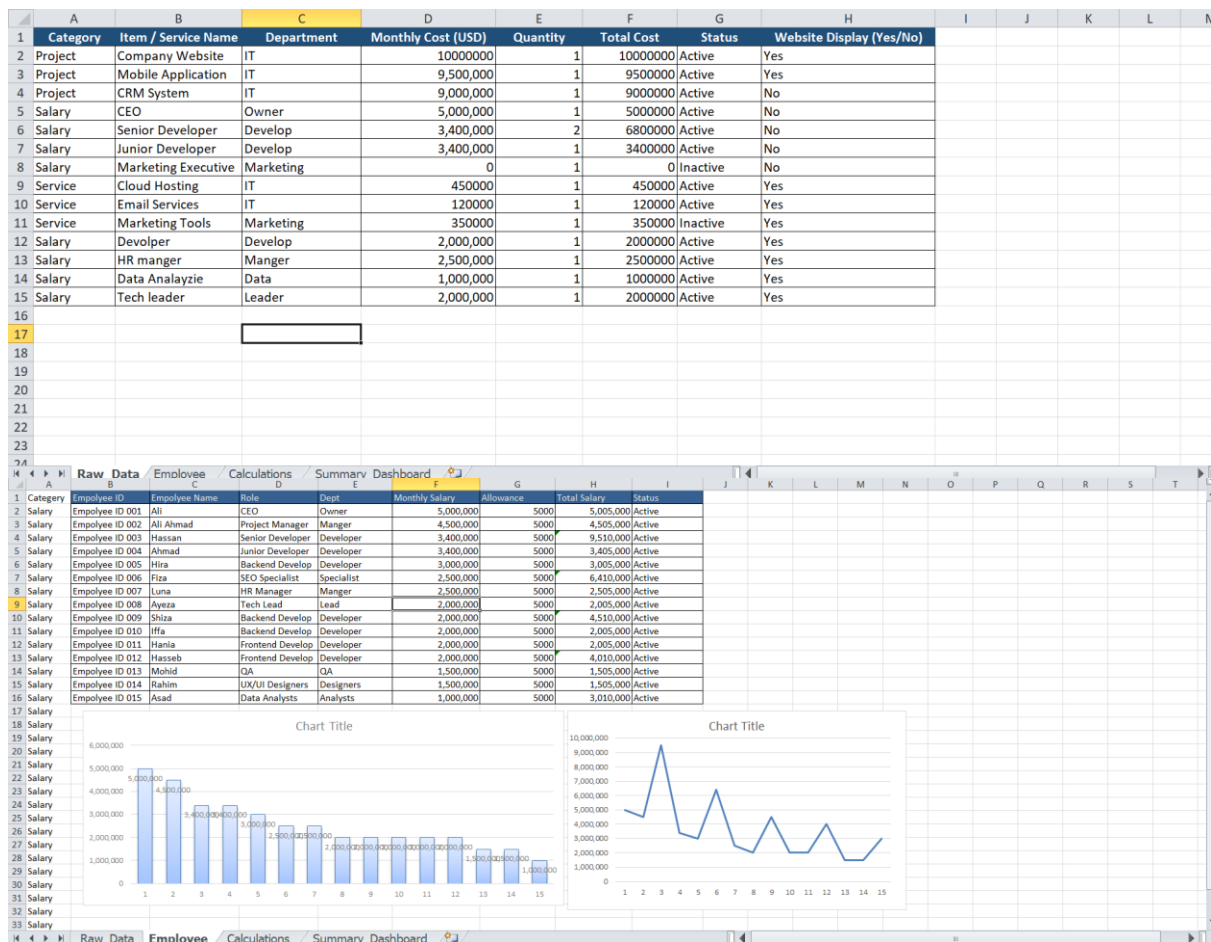
Steps:

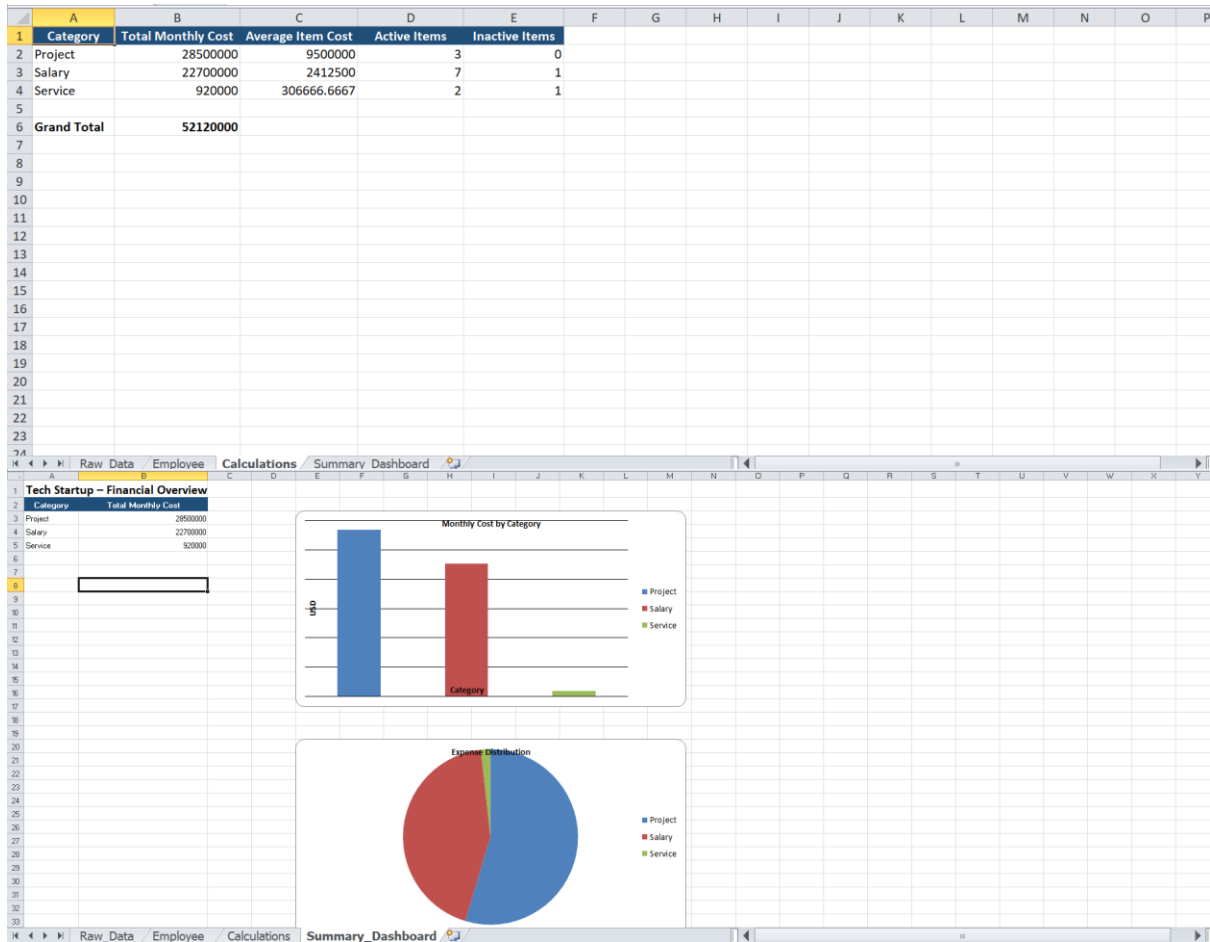
1. Download the project folder
2. Open index.html in a browser
3. To publish, upload files to GitHub Pages or Netlify

Live Website URL:

<https://github.com/iffafarhan85-sudo/Tech-Company>

Excel Sheets







Reflection

This project helped us understand how web design, documentation, and data quantification are interconnected. I learned how consistent data presentation improves project credibility. Future improvements could include backend integration, user authentication, and real-time analytics.

LinkedIn Screenshots



sabeen waqas [Add verification badge](#)

University of Engineering and Technology, Lahore

Student at University of Engineering and Technology, Lahore



Pir Mahal, Punjab, Pakistan · [Contact info](#)

41 connections

[Open to](#) [Add profile section](#) [Enhance profile](#) [Resources](#)

Open to work
Digital Marketing Intern roles
[Show details](#)

Share that you're hiring and attract qualified candidates.
[Get started](#)




Iffa Farhan · 1st

Junior Web Developer | Lifelong Learner

Lahore, Punjab, Pakistan · [Contact info](#)

51 connections

 Ghania Majid, Zainab Aftab, and 5 other mutual connections

[Message](#) [More](#)



Shiza Eman · 1st

AR/ VR developer

Lahore, Punjab, Pakistan · [Contact info](#)

[27 connections](#)



Ghania Majid, Zainab Aftab, and 9 other mutual connections

[Message](#)

[+ Follow](#)

[More](#)



University of Engineering and
Technology, Lahore



Huma imam · 1st

Student at University of Engineering and Technology, Lahore

Lahore, Punjab, Pakistan · [Contact info](#)

[21 connections](#)



Shiza Eman, Ghania Majid, and 13 other mutual connections

[Message](#)

[+ Follow](#)

[More](#)



University of Engineering and
Technology, Lahore

POWERPOINT KEY SLIDES

AICT FINAL PROJECT (1) - Microsoft PowerPoint (Product Activation Failed)

File Home Insert Design Transitions Animations Slide Show Review View

Paste Cut Copy Format Painter New Slide Layout Reset Section Clipboard Font Paragraph Drawing Shape Fill Shape Outline Shape Effects Find Replace Select

Slides Outline

1 WELCOME

2 TECH NOVA

3 PROJECT OBJECTIVES

4

5

6

7

8

Slide 2 of 13 - "Office Theme"

60% 1:43 PM 1/6/2026

AICT FINAL PROJECT (1) - Microsoft PowerPoint (Product Activation Failed)

File Home Insert Design Transitions Animations Slide Show Review View

Paste Cut Copy Format Painter New Slide Layout Reset Section Clipboard Font Paragraph Drawing Shape Fill Shape Outline Shape Effects Find Replace Select

Slides Outline

1 WELCOME

2 TECH NOVA

3 PROJECT OBJECTIVES

4

5

6


7

8

Slide 3 of 13 - "Office Theme"

60% 1:43 PM 1/6/2026

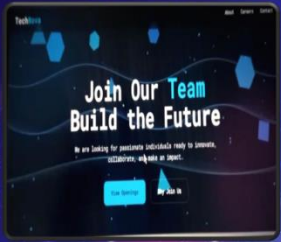
TECH NOVA



TECHNOVA
UET LAHORE

PROJECT OBJECTIVES

- To design and develop a professional, responsive software agency website.
- To implement semantic HTML5 and external CSS for modern web styling.
- To quantify project data using MS Excel for business analysis and insights.
- To demonstrate version control and live publishing via GitHub Pages



Join Our Team
Build the Future

We are looking for passionate individuals ready to grow with us. [Join Us](#)

AICT FINAL PROJECT (1) - Microsoft PowerPoint (Product Activation Failed)

File Home Insert Design Transitions Animations Slide Show Review View


Clipboard Font Paragraph Drawing Editing

Slides Outline

1 WELCOME
2 TECH NOVA
3
4 WEBSITE OVERVIEW
5
6
7
8

WEBSITE OVERVIEW

- **Home Page:** Introduction to Tech Nova's mission and services.
- **Services Page:** Catalog of enterprise software and cloud solutions.
- **Careers Page:** Job opportunities for developers and QA engineers.
- **Contact Page:** Professional form for client inquiries and location.



Slide 4 of 13 | "Office Theme"

1:43 PM 1/6/2026

AICT FINAL PROJECT (1) - Microsoft PowerPoint (Product Activation Failed)

File Home Insert Design Transitions Animations Slide Show Review View

Clipboard Font Paragraph Drawing Editing

Slides Outline

7
8
9
10
11
12
13 THANK YOU

EXCEL DATA & ANALYSIS

- **Business Database:** Managed a complete record of projects, services, and employee salaries.
- **Service Tracking:** Categorized items into Project, Service, and Salary for clear organization.
- **Financial Analysis:** Calculated Monthly Costs and Total Costs for each business asset.
- **Status Monitoring:** Used a 'Status' column to track Active vs Inactive services.
- **Website Integration:** Marked items intended for display on the live Tech Nova portal.

	Raw Data	Employee	Calculations	Summary Data			
	A	B	C	D	E	F	G
1	Project	Project Name	Project ID	Project Status	Project Cost	Project Profit	Project Total
2	Service	Service Name	Service ID	Service Status	Service Cost	Service Profit	Service Total
3	Salary	Employee Name	Employee ID	Employee Status	Employee Salary	Employee Bonus	Employee Total
4	Project	Project Name	Project ID	Project Status	Project Cost	Project Profit	Project Total
5	Service	Service Name	Service ID	Service Status	Service Cost	Service Profit	Service Total
6	Salary	Employee Name	Employee ID	Employee Status	Employee Salary	Employee Bonus	Employee Total
7	Project	Project Name	Project ID	Project Status	Project Cost	Project Profit	Project Total
8	Service	Service Name	Service ID	Service Status	Service Cost	Service Profit	Service Total
9	Salary	Employee Name	Employee ID	Employee Status	Employee Salary	Employee Bonus	Employee Total
10	Project	Project Name	Project ID	Project Status	Project Cost	Project Profit	Project Total
11	Service	Service Name	Service ID	Service Status	Service Cost	Service Profit	Service Total
12	Salary	Employee Name	Employee ID	Employee Status	Employee Salary	Employee Bonus	Employee Total
13	Project	Project Name	Project ID	Project Status	Project Cost	Project Profit	Project Total
14	Service	Service Name	Service ID	Service Status	Service Cost	Service Profit	Service Total
15	Salary	Employee Name	Employee ID	Employee Status	Employee Salary	Employee Bonus	Employee Total

Slide 9 of 13 | "Office Theme"

1:43 PM 1/6/2026

