

Reset filters



Date

9/1/2015



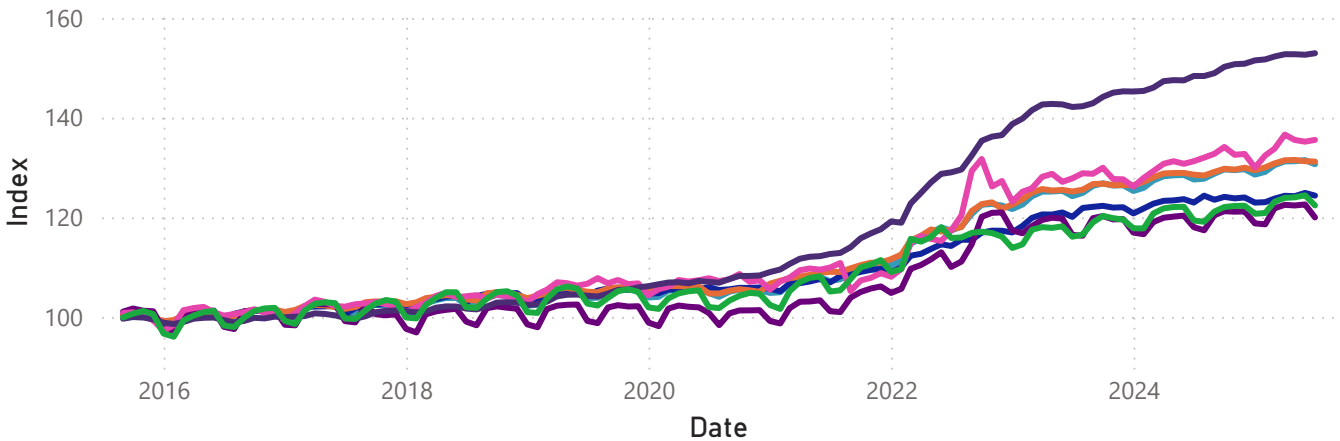
7/1/2025



Annual inflation rate (Latest) by Country

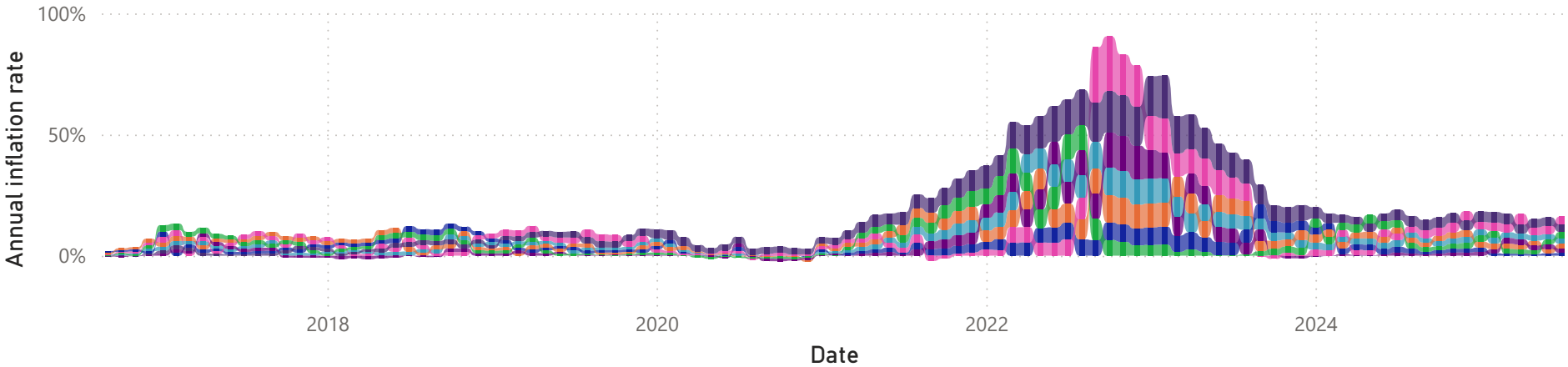
Index by Date and Country

Country EU France Germany Italy Netherlands Poland Spain



Annual inflation rate by Date and Country

Country EU France Germany Italy Netherlands Poland Spain



All-items HICP

EU

Clothing & footwear

France

Education

Germany

Food & non-alcoholic beverages

Italy

Furnishings & household equipment

Netherlands

Housing, water, electricity, gas & other fuels

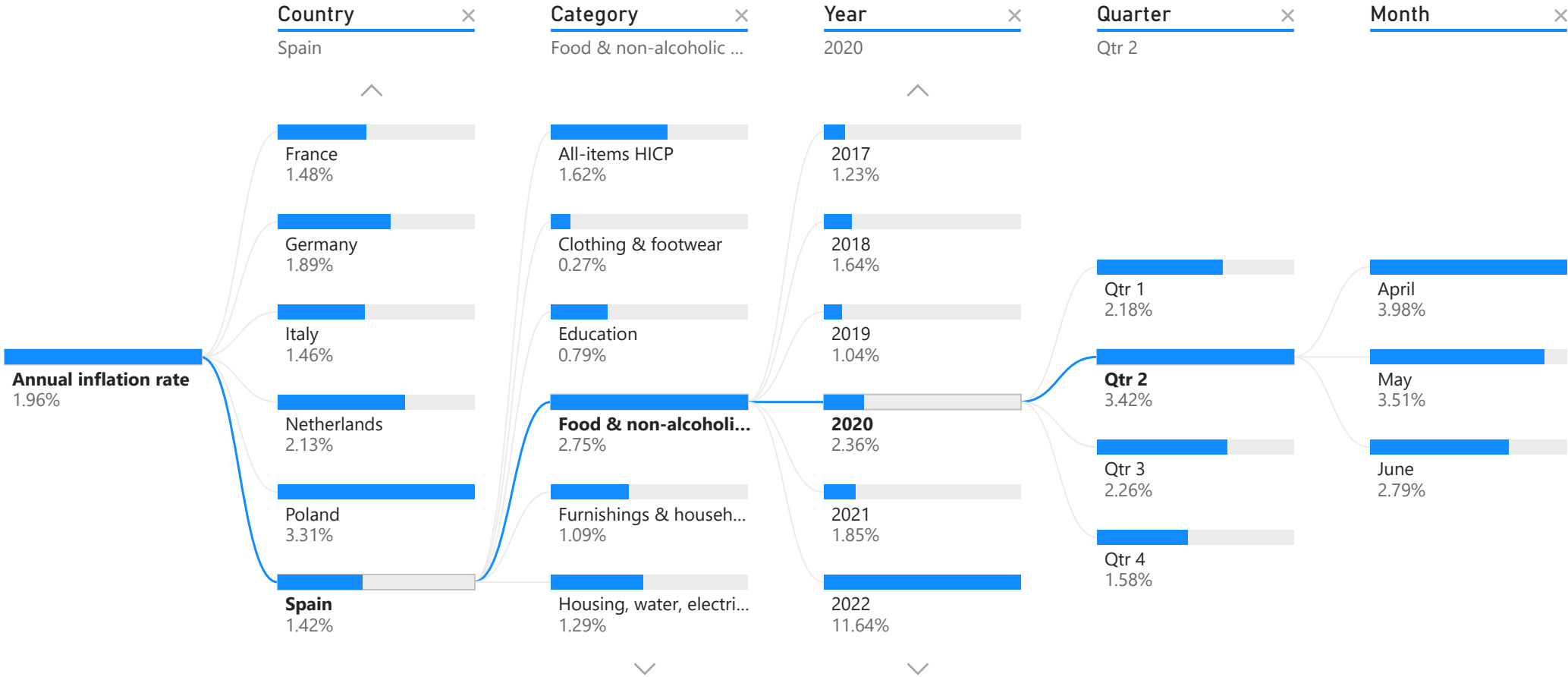
Poland

Restaurants & hotels

Spain

Transport

	YearMonth	2015-09			2015-10			2015-11			2015-12			2016-01			2016-02			2016-03		
	Country	Index	MoM %	YoY %	Index	MoM %	YoY %	Index	MoM %	YoY %	Index	MoM %	YoY %	Index	MoM %	YoY %	Index	MoM %	YoY %	Index	MoM %	YoY %
Index	EU	100.44			100.81	0.37%		100.61	-0.20%		100.38	-0.23%		98.18	-2.19%		98.30	0.12%		100.23	1.96%	
	France	100.46			100.52	0.06%		100.32	-0.20%		100.65	0.33%		98.05	-2.59%		98.80	0.77%		100.53	1.75%	
MoM %	Germany	100.49			100.61	0.12%		100.39	-0.22%		99.84	-0.55%		99.14	-0.70%		99.35	0.21%		100.36	1.02%	
	Italy	101.04			101.68	0.63%		101.24	-0.43%		101.13	-0.11%		97.50	-3.58%		96.95	-0.56%		100.43	3.58%	
	Netherlands	100.77			100.93	0.16%		100.15	-0.77%		99.32	-0.83%		97.21	-2.12%		98.34	1.16%		101.33	3.04%	
YoY %	Poland	99.63			99.96	0.34%		99.86	-0.10%		99.53	-0.34%		98.81	-0.72%		98.56	-0.25%		98.98	0.42%	
	Spain	99.89			100.65	0.76%		101.18	0.53%		100.55	-0.62%		96.65	-3.88%		96.01	-0.66%		99.26	3.39%	
	Total	100.39			100.74	0.35%		100.54	-0.20%		100.20	-0.34%		97.93	-2.26%		98.04	0.11%		100.16	2.16%	

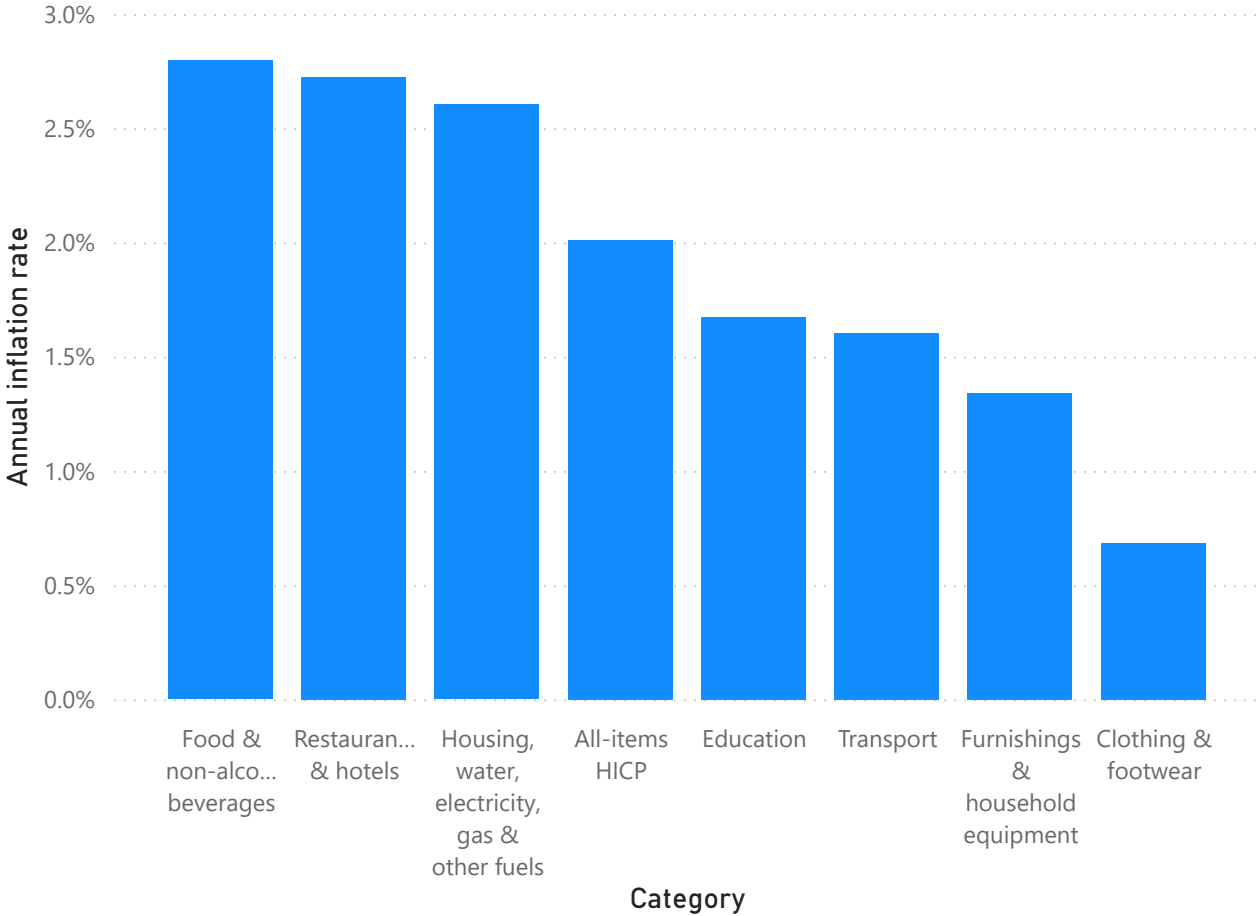


HICP Overview — EU, Germany, Spain, France, Italy, Netherlands, Poland

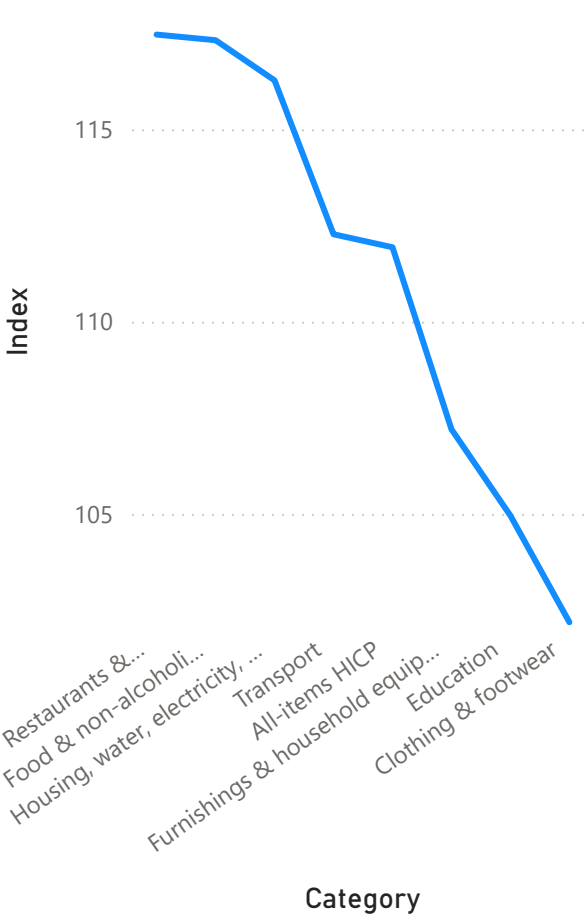
(2015-09 to 2025-07)

Title – Overview

Annual inflation rate by Category



Index by Category



Annual inflation rate by Date

