

## Locust Test Report

During: 12/2/2023, 3:57:24 pm - 12/2/2023, 4:02:59 pm

Target Host: http://3.111.169.224/v1.0

Script: locust\_topic.py

[Download the Report](#)

### Request Statistics

Method	Name	# Requests	# Fails	Average (ms)	Min (ms)	Max (ms)	Average size (bytes)	RPS	Failures/s
POST	/v1.0/login	20	0	422	372	471	151	0.1	0.0
POST	/v1.0/prediction	944	40	6799	158	17394	417	2.8	0.1
POST	/v1.0/register	20	0	424	388	474	31	0.1	0.0
	Aggregated	984	40	6540	158	17394	404	2.9	0.1

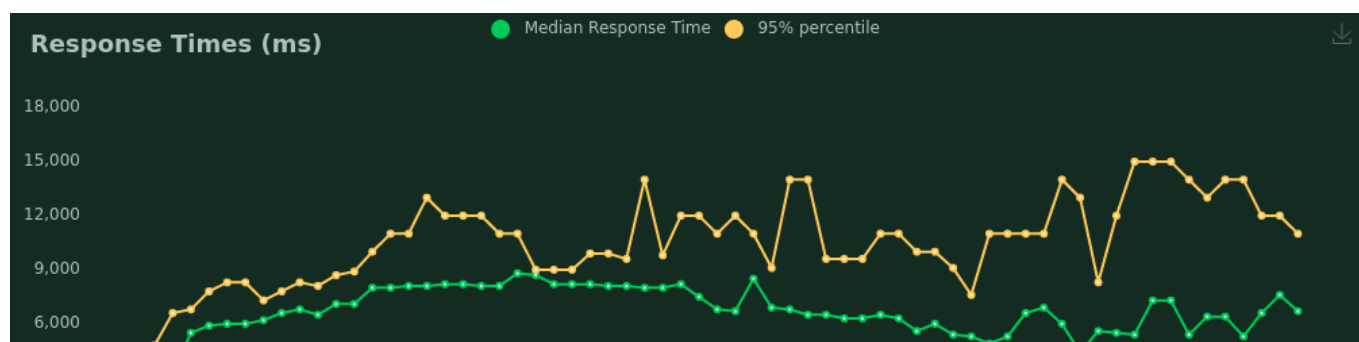
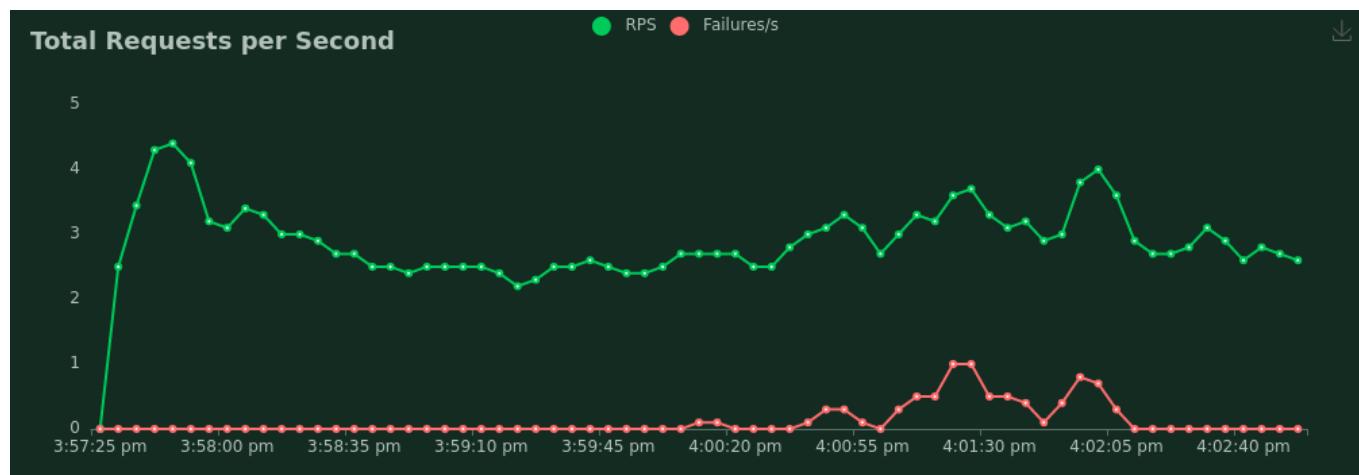
### Response Time Statistics

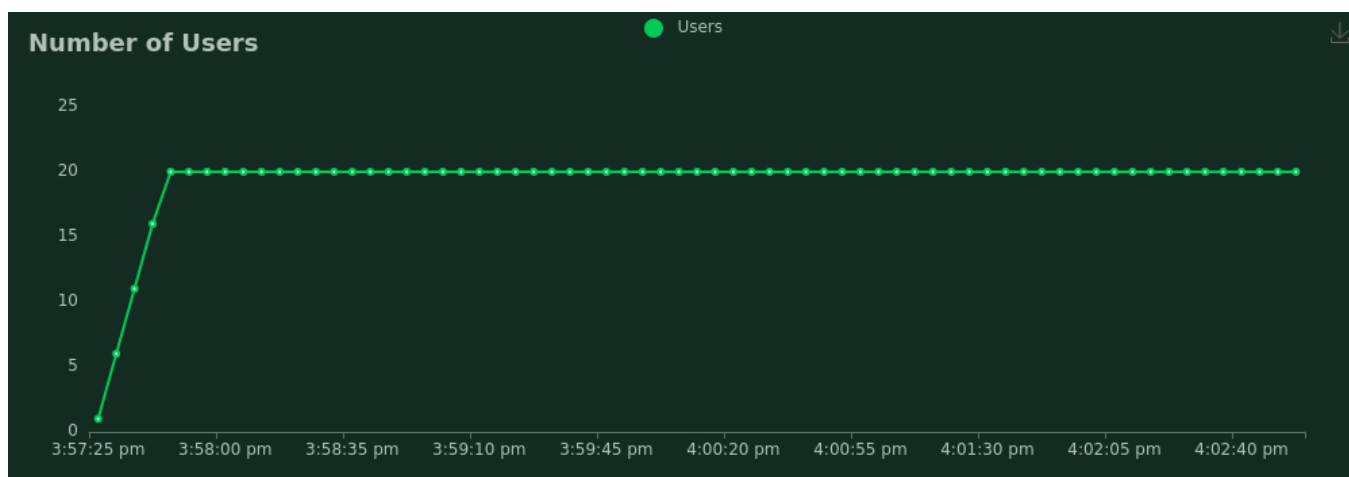
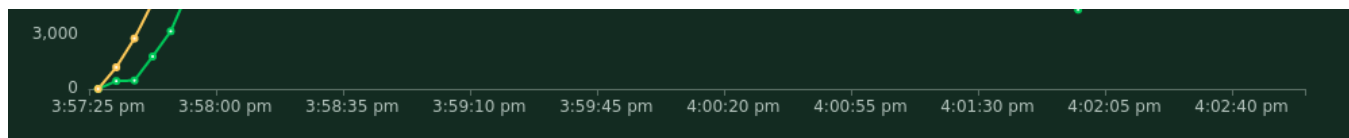
Method	Name	50%ile (ms)	60%ile (ms)	70%ile (ms)	80%ile (ms)	90%ile (ms)	95%ile (ms)	99%ile (ms)	100%ile (ms)
POST	/v1.0/login	430	430	440	450	470	470	470	470
POST	/v1.0/prediction	6700	7300	8100	8500	9900	11000	14000	17000
POST	/v1.0/register	420	430	440	470	470	470	470	470
	Aggregated	6600	7200	8000	8400	9900	11000	14000	17000

### Failures Statistics

Method	Name	Error	Occurrences
POST	/v1.0/prediction	422 Client Error: Unprocessable Entity for url: /v1.0/prediction	40

### Charts





## Final ratio

### Ratio per User class

- 100.0% LoadTestModule
  - 100.0% prediction

### Total ratio

- 100.0% LoadTestModule
  - 100.0% prediction