

Credit Card Transaction Report

Week_Start_Date

All

Q4

Q3

Q2

Q1

F

M

Med

Low

High

Silver

Blue

Gold

Platinum

Amount

45M

Revenue

55M

Count

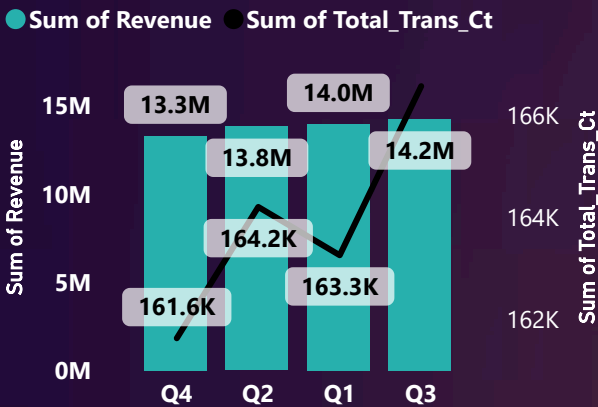
656K

Total Interest

8M

Card_Category	Sum of Revenue	Sum of Total_Trans_Amt	Sum of Interest_Earned
Blue	46139521	36957875	6,495,887.74
Gold	2454073	2024078	373,784.16
Platinum	1135608	953314	161,629.05
Silver	5586343	4586746	812,081.28
Total	55315545	44522013	7,843,382.23

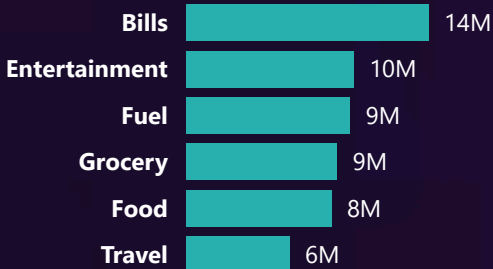
Qtr Revenue & Transaction Count



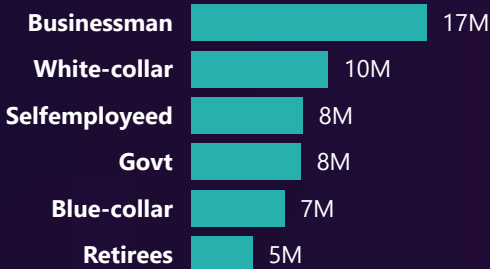
Revenue by Card Category



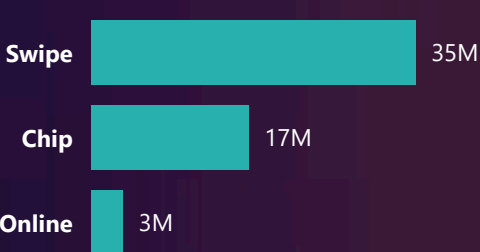
Revenue by Exp Type




Revenue by Customer Job



Revenue by Use Chip



Revenue By Education



Credit Card Customer Report

Week_Start_Date

All

Q4

Q3

Q2

Q1

Amount

45M

Revenue

55M

Income

576M

Cost of Interest

CSS

3.19

Med

Low

High

Silver

Blue

Gold


Platinum

M


F

Customer_Job	Sum of Revenue	Sum of Interest_Earned	Sum of Income
Blue-collar	6904307	952,800.57	72262158
Businessman	17387850	2,539,390.31	186959919
Govt	8111727	1,160,016.37	88773989
Retirees	4535195	630,359.24	48675030
Selfemployeed	8261781	1,119,741.81	75313288
White-collar	10114685	1,441,073.93	103930055
Total	55315545	7,843,382.23	575914439

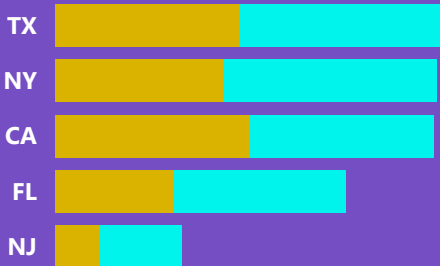
Revenue by Martial Status




Revenue by Dependent



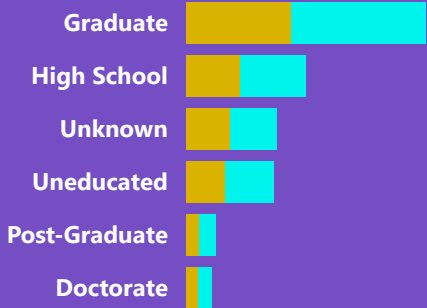
Top 5 States



Revenue by Age Group



Revenue by Education



Revenue by Income Group

