

Diversity & Inclusion

Department
All

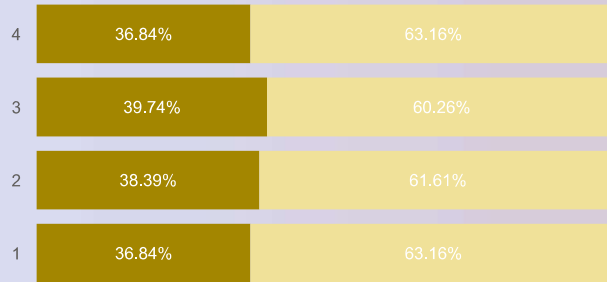
Job Level
All

Age group
All

Region group
All

KPI 4 - Performance Rating

Gender ● Female ● Male




2.42
Avg Rating Women

2.41
Avg Rating Men

FY20 Perf. Rati... ● 1 ● 2 ● 3 ● 4

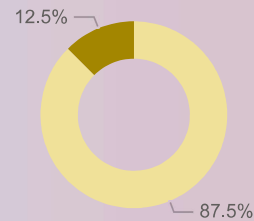
1 = excellent
2 = great
3 = sufficient
4 = bad



KPI 5 - Executive Gender Balance

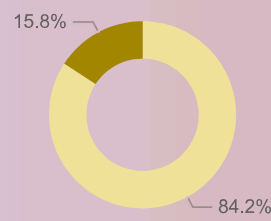
Executive split (FY20)

Gender ● Male ● Female



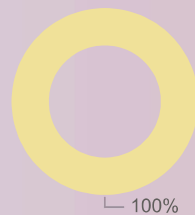
Executive split (FY21)

Gender ● Male ● Female




Executive Hires (FY20)

Gender ● Male



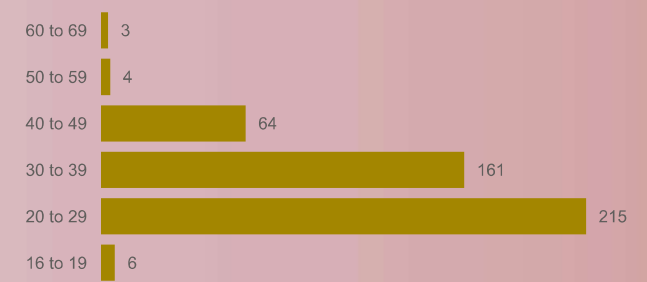
Promotion to Executive (FY20)

Gender ● Male



KPI 6 - Age group

Employees by Age group (end FY20)



Age group ● 16 to 19 ● 20 to 29 ● 30 to 39 ● 40 to 49 ● 50 to 59 ● 60 to 69

