
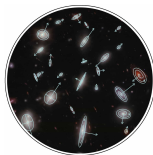


GowerStreet
simulations

$$\ln(\delta + 1)$$



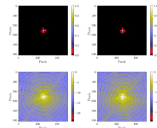
Intrinsic Alignment



Ray-tracing/Higher-order effects



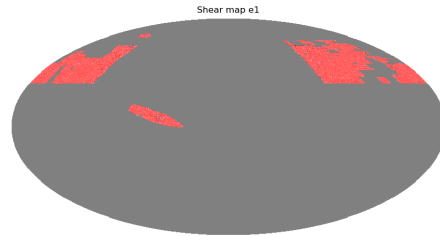
Redshift distribution



Point-Spread
Function



Footprint



Shear map e1



Observation