



Emergency Room Visits Dashboard

of Patients F 48.69%
Visiting ER M 51.05%
9,216 NC 0.26%

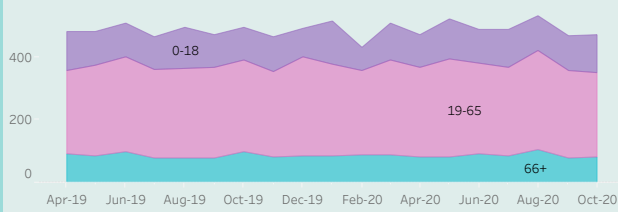


Average Wait time:
35.26 min

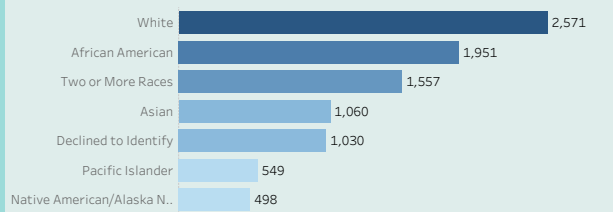


Average Patient Satisfaction:
4.99/10

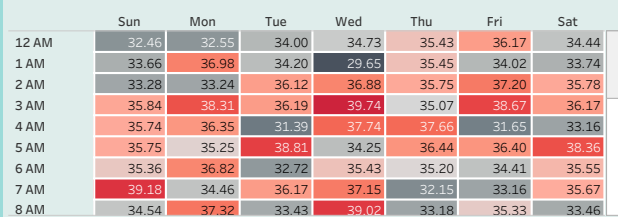
of Patients by Age in ED



Patient Race



Heatmap



Dept Referral

