

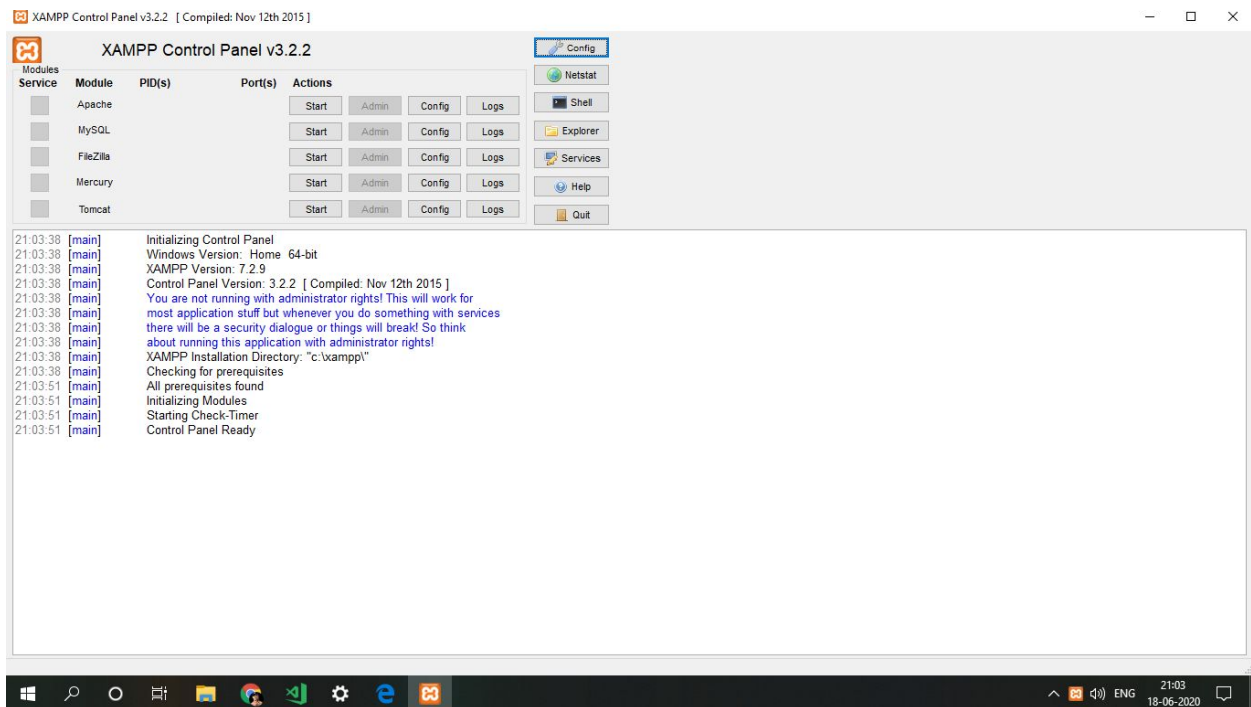
User Manual

1 You will need to install xampp. You can install it using the link below.

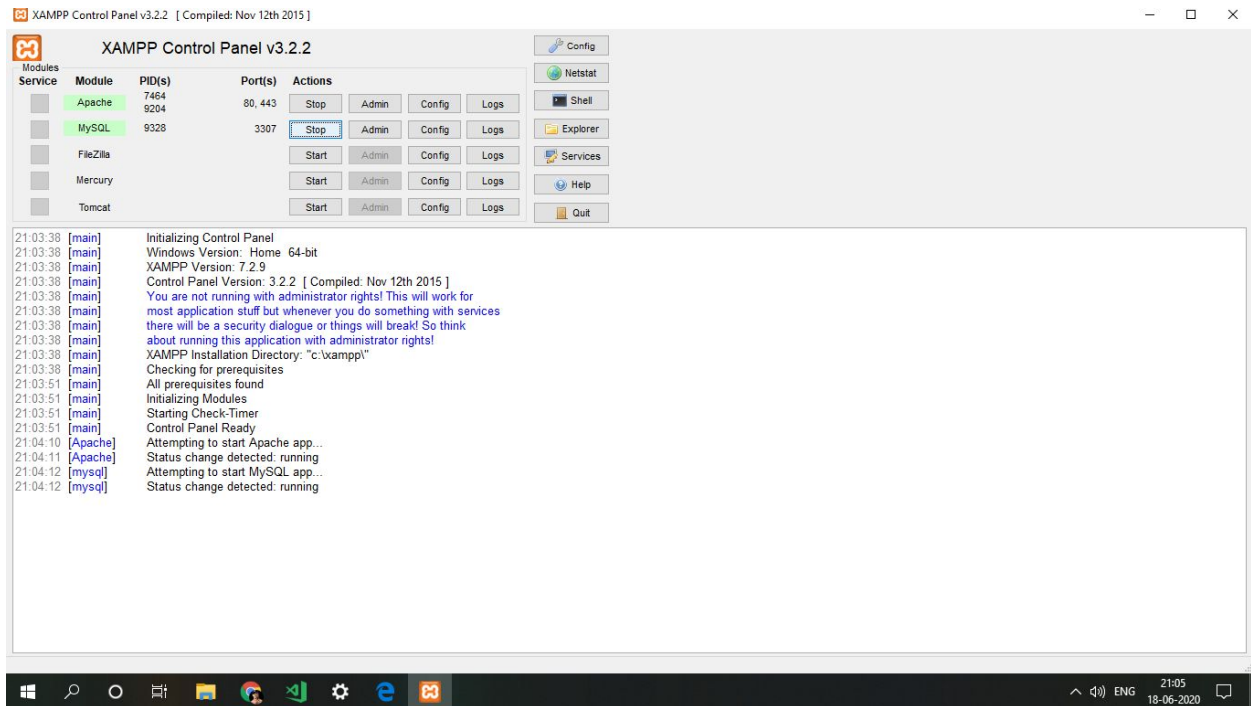
<https://www.apachefriends.org/download.html>

2 Copy the project folder named 'covid19toolkit' to 'C:\xampp\htdocs'.

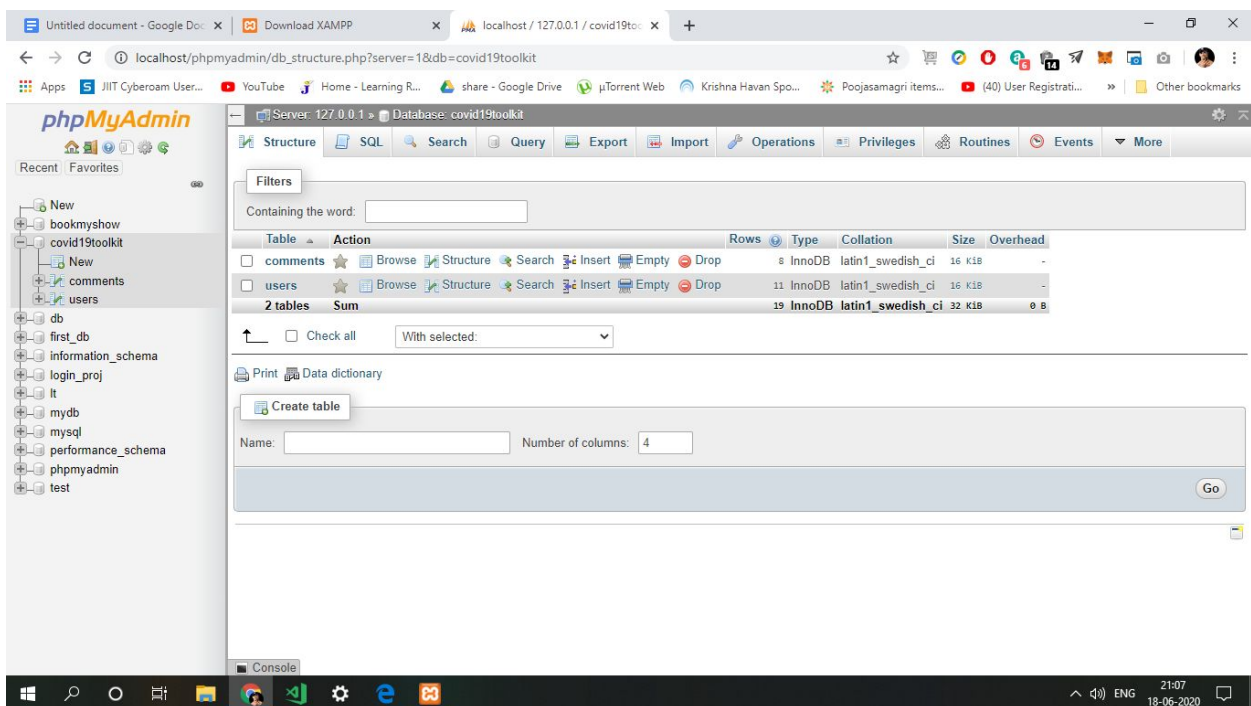
3 Once the Xampp gets installed, open it using the xampp clicking on the xampp icon. A window will appear.



4 Click the start button in front of Apache and MySQL to start a local server at your computer



5 Now, open your web browser and enter this url: <http://localhost/phpmyadmin/>



6 Create the database 'covid19toolkit' and the necessary tables

#	Name	Type	Collation	Attributes	Null	Default	Comments	Extra	Action
<input type="checkbox"/> 1	fname	varchar(20)	latin1_swedish_ci		No	None			Change Drop More
<input type="checkbox"/> 2	lname	varchar(20)	latin1_swedish_ci		No	None			Change Drop More
<input type="checkbox"/> 3	username	varchar(50)	latin1_swedish_ci		No	None			Change Drop More
<input type="checkbox"/> 4	password	varchar(20)	latin1_swedish_ci		No	None			Change Drop More
<input type="checkbox"/> 5	lastlat	decimal(11,7)			No	None			Change Drop More
<input type="checkbox"/> 6	lastlong	decimal(11,7)			No	None			Change Drop More
<input type="checkbox"/> 7	profilepicture	varchar(255)	latin1_swedish_ci		No	profilepics/default.png			Change Drop More

#	Name	Type	Collation	Attributes	Null	Default	Comments	Extra	Action
<input type="checkbox"/> 1	id	int(11)			No	None		AUTO_INCREMENT	Change Drop More
<input type="checkbox"/> 2	firstname	varchar(20)	latin1_swedish_ci		No	None			Change Drop More
<input type="checkbox"/> 3	lastname	varchar(20)	latin1_swedish_ci		No	None			Change Drop More
<input type="checkbox"/> 4	email	varchar(50)	latin1_swedish_ci		No	None			Change Drop More
<input type="checkbox"/> 5	mobile	varchar(10)	latin1_swedish_ci		No	None			Change Drop More
<input type="checkbox"/> 6	address	varchar(50)	latin1_swedish_ci		No	None			Change Drop More
<input type="checkbox"/> 7	state	varchar(20)	latin1_swedish_ci		No	None			Change Drop More
<input type="checkbox"/> 8	pin	varchar(6)	latin1_swedish_ci		No	None			Change Drop More
<input type="checkbox"/> 9	comment	varchar(200)	latin1_swedish_ci		No	None			Change Drop More

7 Enter this url into the web browser to open the homepage of the web tool :

<http://localhost/covid19toolkit/sample.php>

8 Use the navigation bar on the home page to switch between different pages of the web tool.

9 To read out the comments stored in the database enter the url:

<http://localhost/covid19toolkit/speakcomment.php>