



Papollo Hospitals : Leads Flow Dashboard

Patient_ID

All



Admit Date

05-Dec-22



Discharge Date

12-Jan-23



Follow Up Date

10-Dec-22



Bill Amount

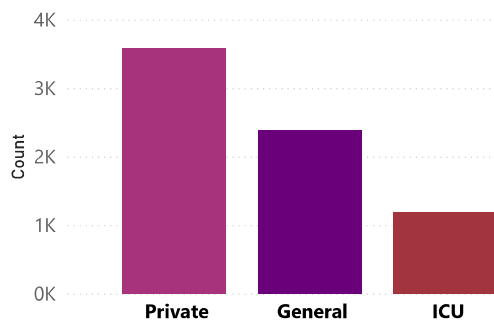
₹190.43M

Date Range

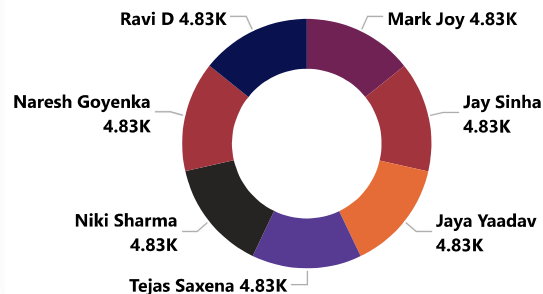
12-01-2023

07-03-2024

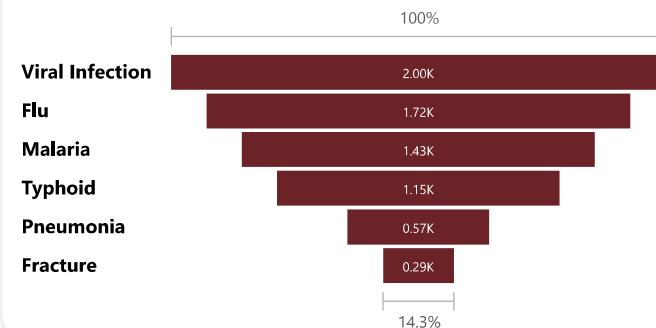
Bed Occupancy



Feedback Volume per Doctor



Diagnosis-wise Patient Count



Bed Occupancy

Health Insurance Amount ● Billing Amount

