



COFFEE SHOP REVENUE -Dashboard

Data Range: 01-01-2023 to 06-30-2023



FILTER

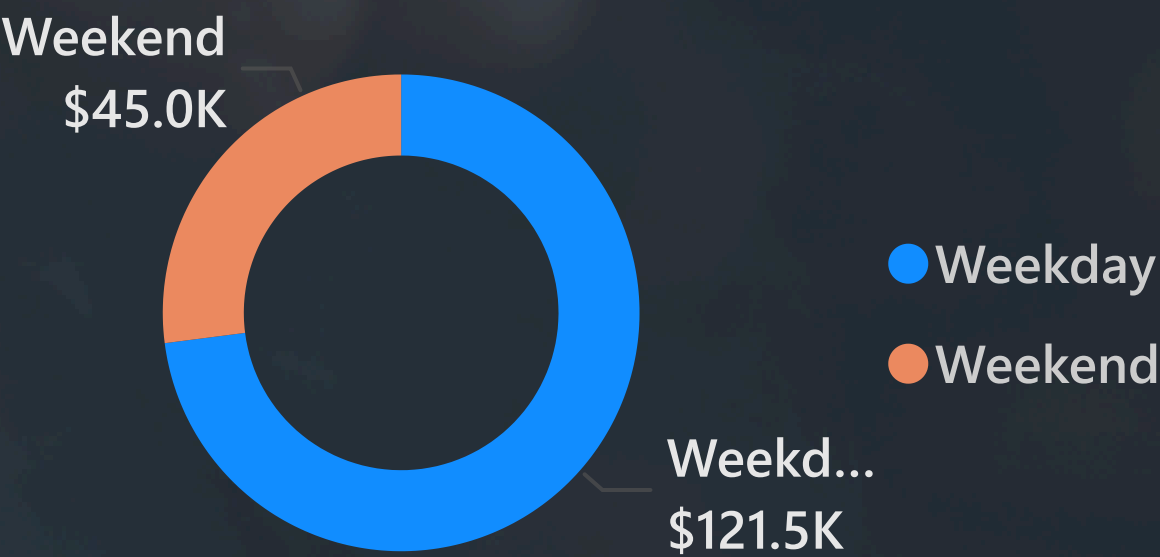
Month

Jun-2023



Hover on this visual to see details.

Total Sales by Weekday / Weekend



Sales by Store Location



Total Sales

\$166.5K

▲ 6.23% | +9.8K vs LM



Total Orders

35352

▲ 5.44% | +1.8K vs LM



Total Quantity Sold

50942

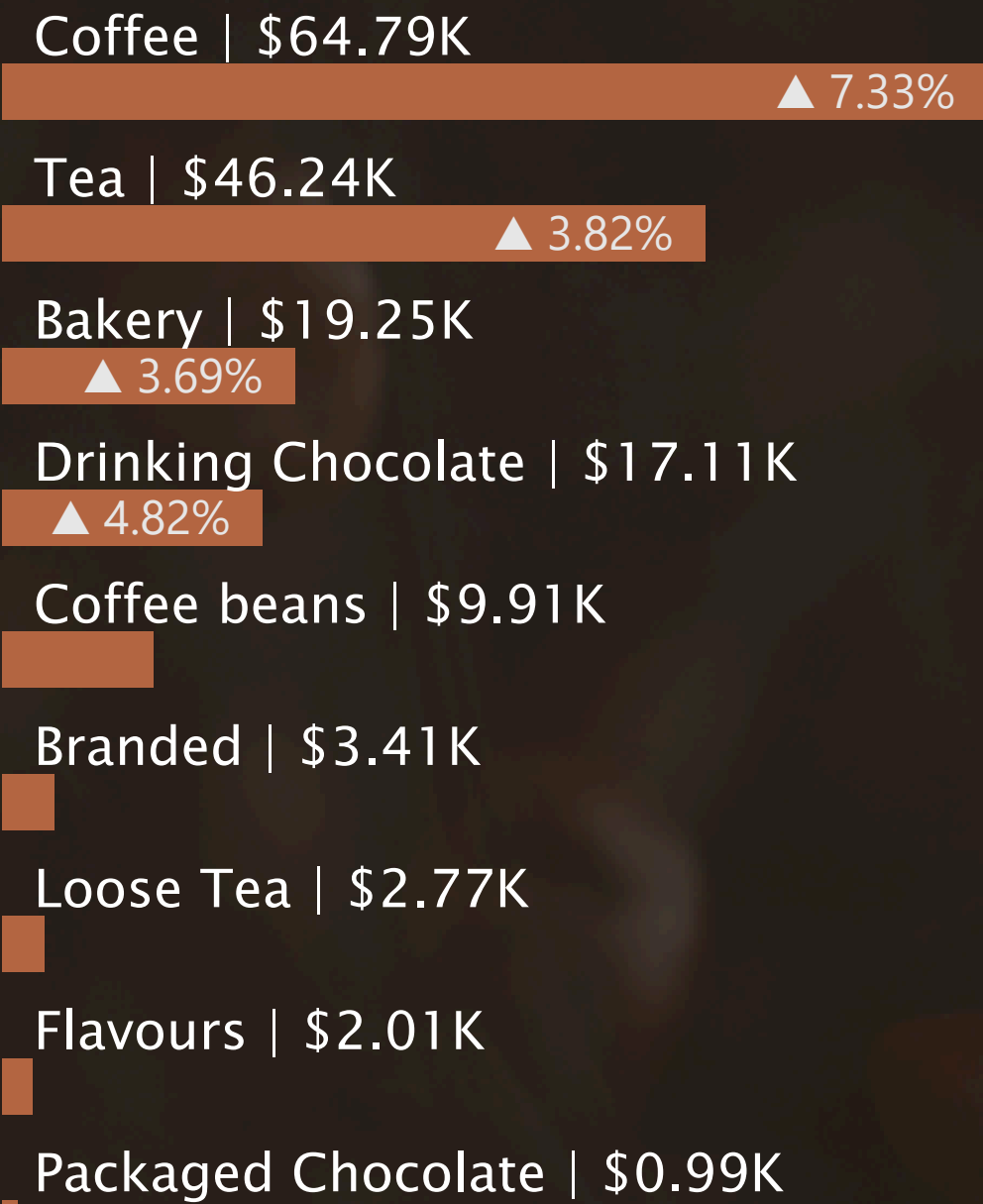
▲ 5.62% | +2.7K vs LM



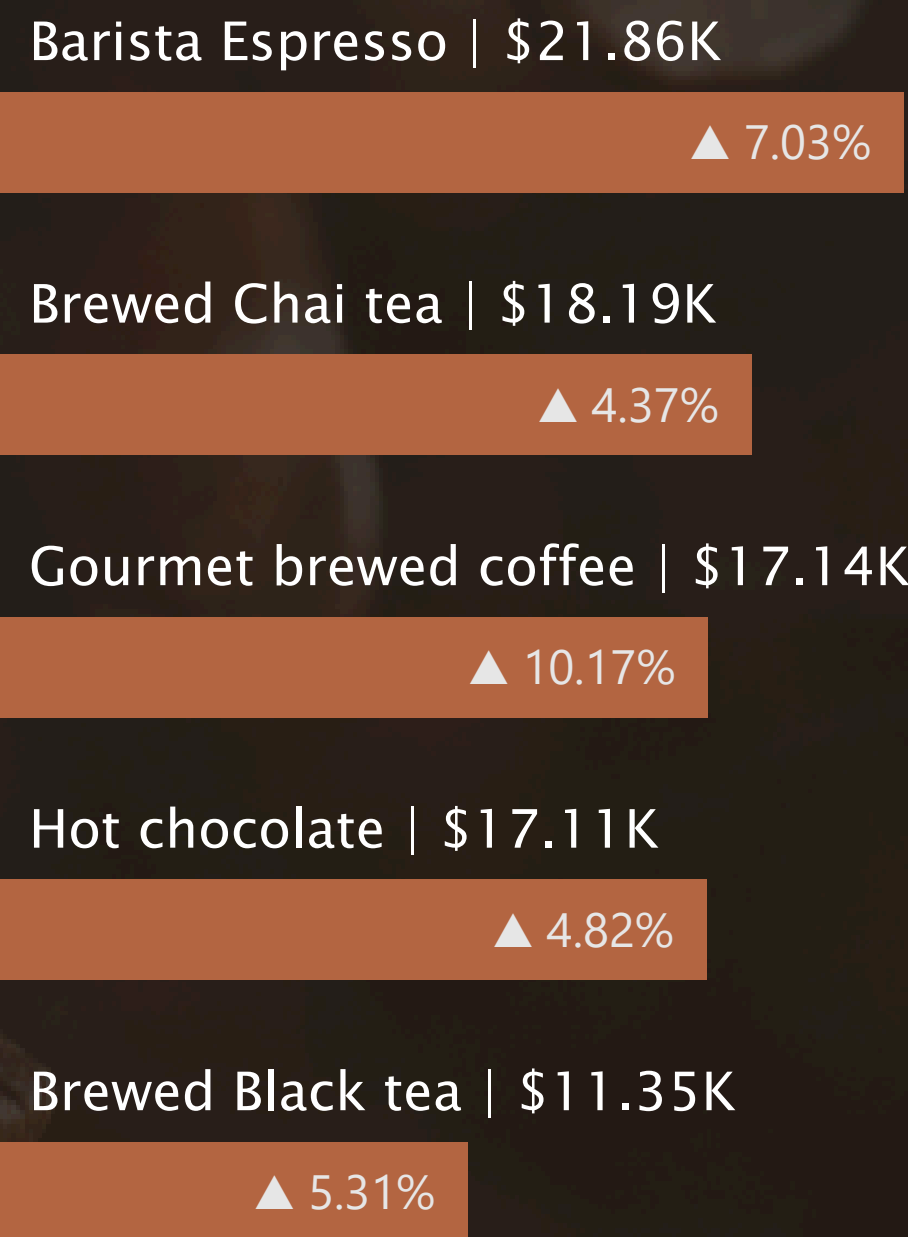
Sales Trend over the Period



Sales by Product Category



Top-5 Sales by Product Type



Sales by Days & Hour

Hour	Mon	Tue	Wed	Thu	Fri	Sat	Sun	Total
6								\$5.2K
7								\$14.9K
8								\$19.2K
9								\$20.0K
10								\$21.2K
11								\$11.5K
12								\$9.5K
13								\$9.9K
14								\$9.9K
15								\$10.0K
16								\$9.5K
17								\$9.3K
18								\$8.4K
19								\$7.0K
20								\$0.8K

Hover on this visual to see details.

Total Orders

January 1, 2023

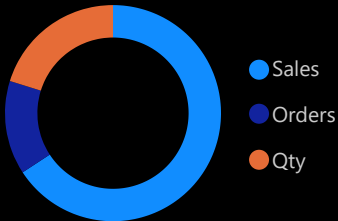
149116

Total Sales

\$698,81...

Total Quantity Sold

214470



No Prev. Month Data

Total Orders

Fri Hour No: 12

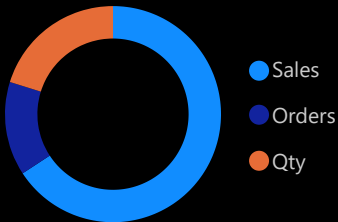
149116

Total Sales

\$698,81...

Total Quantity Sold

214470



No Prev. Month Data