

HR ANALYTICS DASHBOARD

Count of Employee

489

Attrition

79

Attrition Rate

16.1%

Avg Age

36

Avg Salary

5.8K

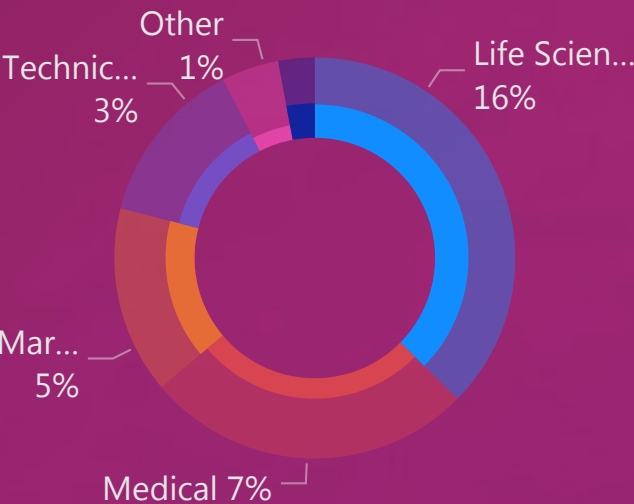
Avg Years

5.0

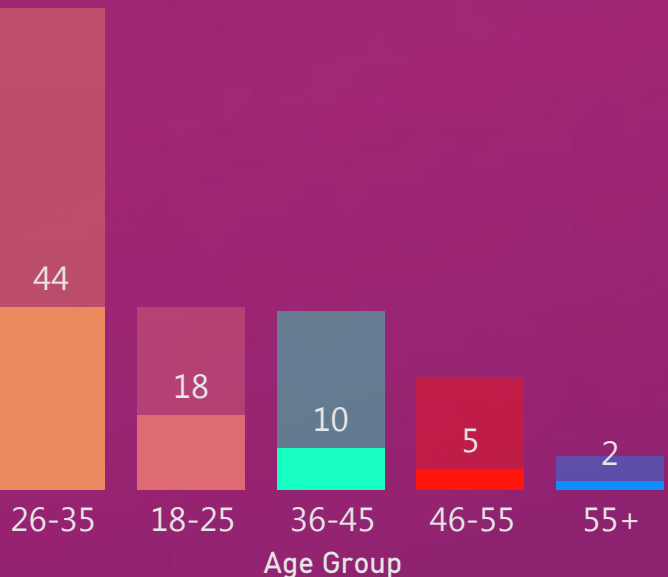
Department

- ☒ Human Resources
- ☒ Research & Development
- ☒ Sales

Attrition by Education



Attrition by Age



JobRole	1	2	3	4	Total
Healthcare Representative	0	2	0	2	4
Human Resources	1	2	2	1	6
Laboratory Technician	7	2	3	3	15
Manager	0	0	0	0	0
Manufacturing Director	1	1	1	0	3
Research Director	0	0	0	0	0
Research Scientist	4	6	5	1	16
Sales Executive	6	3	7	3	19
Sales Representative	1	6	6	3	16
Total	20	22	24	13	79

Attrition by Gender


Male

141

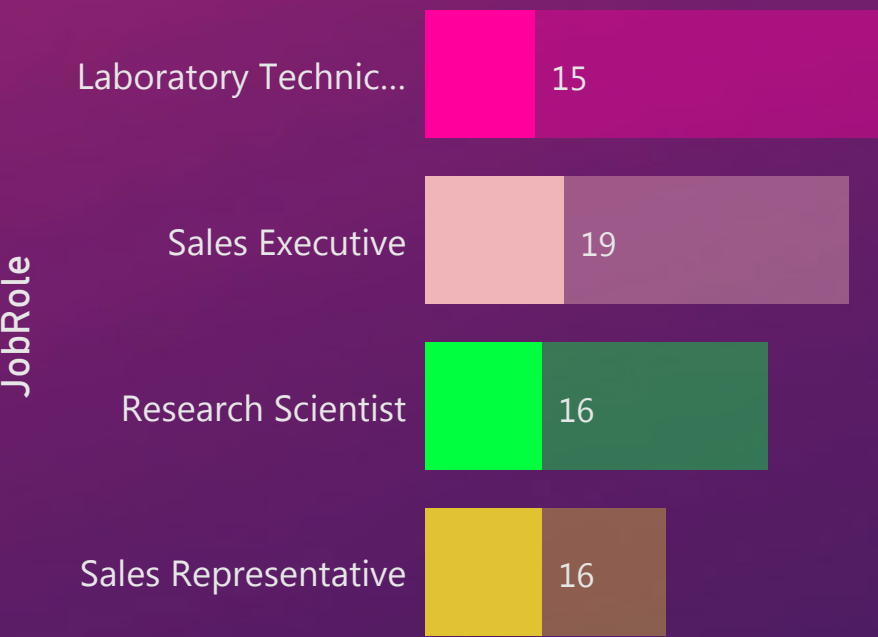
Female

79

Attrition by Salary Slab



Attrition by Job Role



Attrition by Years at Company

