

## Credit Card Transition Report

Profit  
55.32M

Total Interest  
7.84M

Transition  
Amount  
45M

Transition  
Count  
656K

Card_Category	Sum of Total_Trans_Amt	Sum of Revenue	Sum of Interest_Earned
Blue	36957875	4,61,39,397.74	64,95,887.74
Gold	2024078	24,54,072.16	3,73,784.16
Platinum	953314	11,35,608.05	1,61,629.05
Silver	4586746	55,86,332.28	8,12,081.28
Total	44522013	5,53,15,410.23	78,43,382.23

Q4 Q3 Q2 Q1

Silver Blue Gold Platinum

Week Start Date

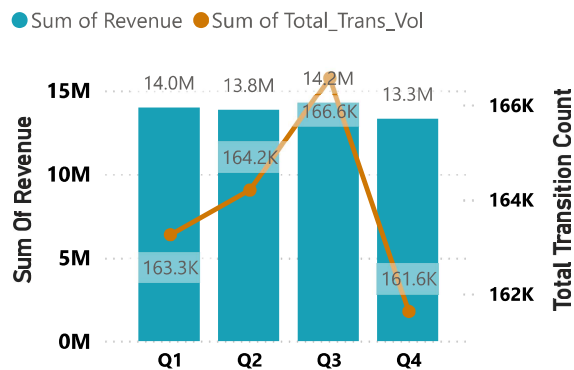
All

F M

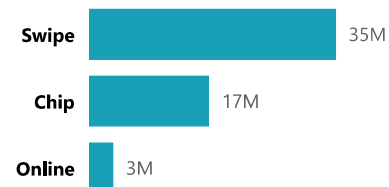
Medium Low High

Swipe Online Chip

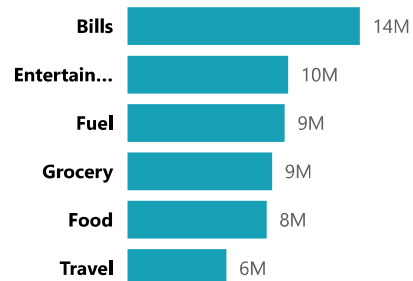
### QTR Revenue And Total Transition count



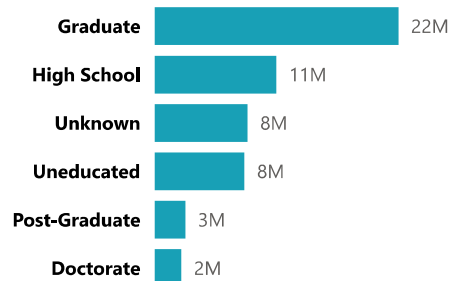
### Revenue By Customer Education



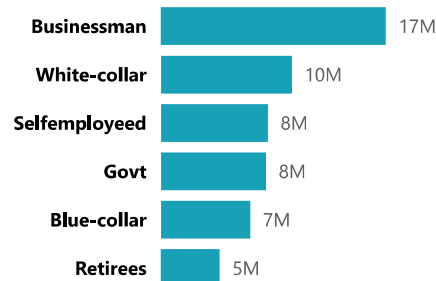
### Revenue By Expenditure Type



### Revenue By Customer Education



### Revenue By Customer Profession



### Revenue By Card Category

