

Patients Number

11,026

PY: 11,017 9 | 0.1% ▲YoY

Avg Treatment Cost

\$25,574

PY: 25,514 60 | 0.2% ▲YoY

Avg Days at Hospital

15.5

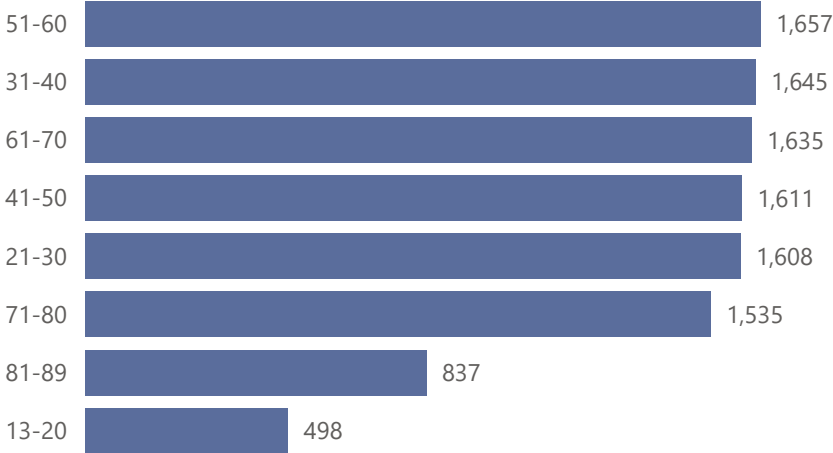
PY: 15.5 0.1 | 0.9% ▲YoY

Patients By

Age Group

Blood Type

Medical Condition



by Medications

Medication Patients

Ibuprofen	2,278
Lipitor	2,225
Penicillin	2,222
Aspirin	2,183
Paracetamol	2,118



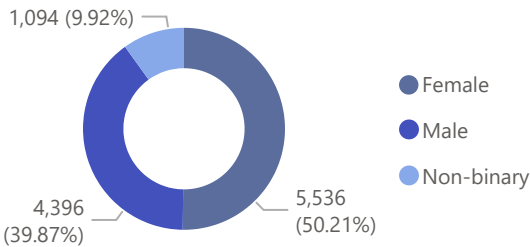
Patients by Hospital

Hospital	Patients
Houston Methodist Hospital	4,005
Johns Hopkins Hospital	2,221
UCLA Medical Center	1,406
Cleveland Clinic	520
Massachusetts General Hospital	503
Mayo Clinic	499
Northwestern Memorial Hospital	483
Cedars-Sinai Medical Center	480
NewYork-Presbyterian Hospital	458
UCSF Medical Center	451

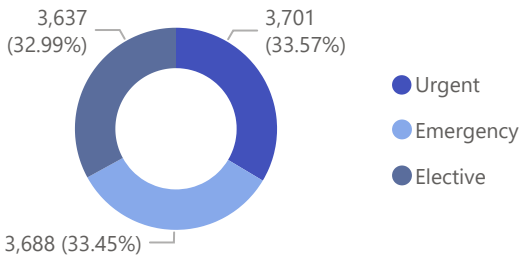
Patients by Month



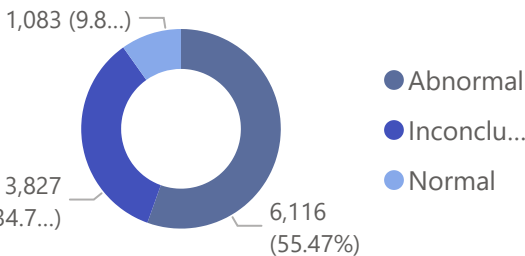
Patients by Gender



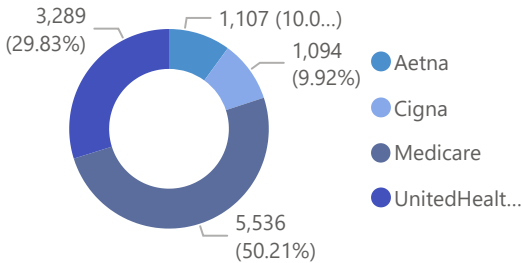
Patients by Admission Type



Patients by Test Results



Patients by Insurance Provider



2019

2020

2021

2022

2023

2024

Patients Number

11,026

PY: 11,017 9 | 0.1% ▲YoY

Avg Treatment Cost

\$25,574

PY: 25,514 60 | 0.2% ▲YoY

Avg Days at Hospital

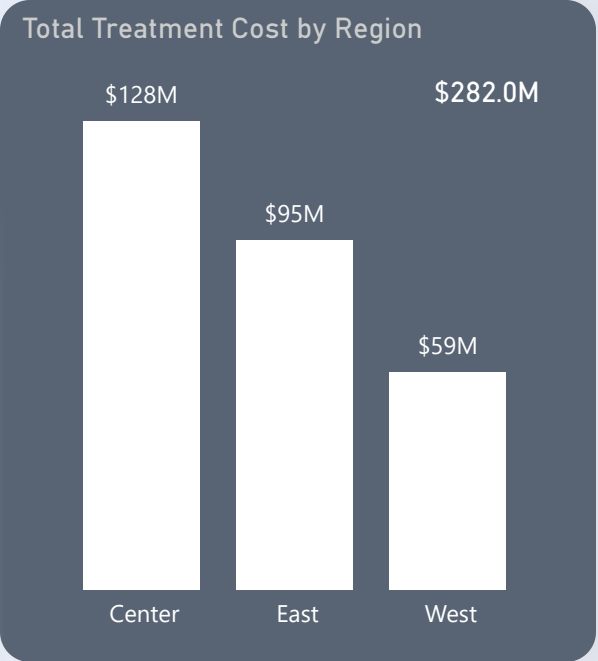
15.5

PY: 15.5 0.1 | 0.9% ▲YoY

What Age Group and Blood Type is more Vulnerable to Specific Medical Condition

Condition	13-20	21-30	31-40	41-50	51-60	61-70	71-80	81-89
Hypertension	128	392	422	395	418	430	396	212
Diabetes	126	420	378	408	443	408	366	201
Obesity	109	382	364	374	364	368	366	184
Cancer	52	172	191	144	161	162	158	100
Arthritis	52	134	169	173	160	161	155	79
Asthma	31	108	121	117	111	106	94	61

Condition	A-	A+	AB-	AB+	B-	B+	O-	O+
Obesity	311		553	557	531		559	
Hypertension		1,995						798
Diabetes	210					558		1,982
Cancer		1,140						
Asthma		749						
Arthritis							1,083	



Detailed Information

ID	Gender	Age	Blood Type	Condition	Admission	Hospital	Doctor	Room	Medication	Admission	Discharge	Days Stay	Test Results	Insurance	Billing Amount
ID-0059	Non-binary	52	O+	Diabetes	Elective	Houston Methodist Hospital	Andrew Martin	407	Aspirin	05-03-2023	23-03-2023	18	Inconclusive	Cigna	\$1,780
ID-0069	Non-binary	59	A-	Obesity	Elective	Johns Hopkins Hospital	Alexander Miller	143	Aspirin	27-05-2023	13-06-2023	17	Inconclusive	Cigna	\$25,134
ID-0079	Non-binary	29	AB+	Obesity	Elective	NewYork-Presbyterian Hospital	Philip Pope	339	Aspirin	15-02-2023	16-03-2023	29	Inconclusive	Cigna	\$25,222
ID-0149	Non-binary	28	O+	Diabetes	Elective	Houston Methodist Hospital	Lori Lawson	208	Aspirin	02-07-2023	03-07-2023	1	Abnormal	Cigna	\$29,452
ID-0169	Non-binary	72	A-	Obesity	Elective	NewYork-Presbyterian Hospital	Jennifer Clark	229	Aspirin	09-02-2023	16-02-2023	7	Inconclusive	Cigna	\$35,455
ID-0179	Non-binary	21	AB+	Obesity	Elective	Massachusetts General Hospital	James Robinson	352	Aspirin	30-04-2023	14-05-2023	14	Inconclusive	Cigna	\$28,875
ID-0339	Non-binary	85	O+	Hypertension	Elective	Houston Methodist Hospital	Tracy Allen	321	Aspirin	28-06-2023	05-07-2023	7	Abnormal	Cigna	\$30,447
ID-0359	Non-binary	23	O+	Diabetes	Elective	Johns Hopkins Hospital	Amy Woodard	432	Aspirin	27-08-2023	20-09-2023	24	Inconclusive	Cigna	\$45,575
ID-0389	Non-binary	52	O-	Obesity	Elective	Cleveland Clinic	Alexander Allen	344	Aspirin	26-02-2023	14-03-2023	16	Inconclusive	Cigna	\$44,186