

Cucumber Report

03-Aug-2022, 7:08:53 PM

Start : Aug 03, 7:08:31.682 PM

End : Aug 03, 7:08:51.498 PM

Duration : 19.816 s

Features

Scenarios

Steps

PASSED - 3

FAILED - 1

SKIPPED - 0

PASSED - 4

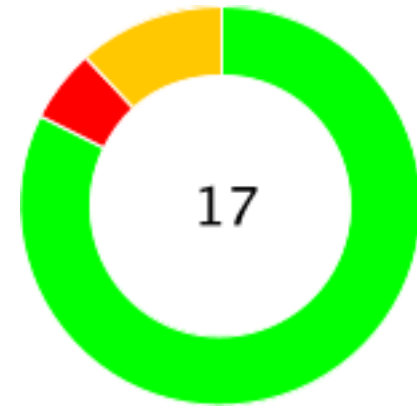
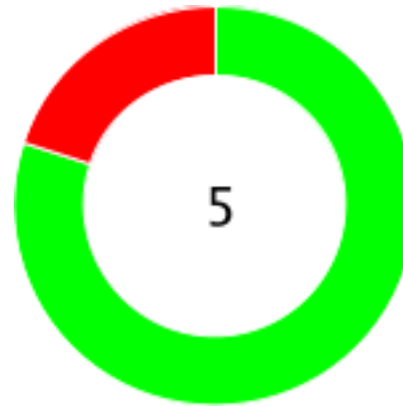
FAILED - 1

SKIPPED - 0

PASSED - 14

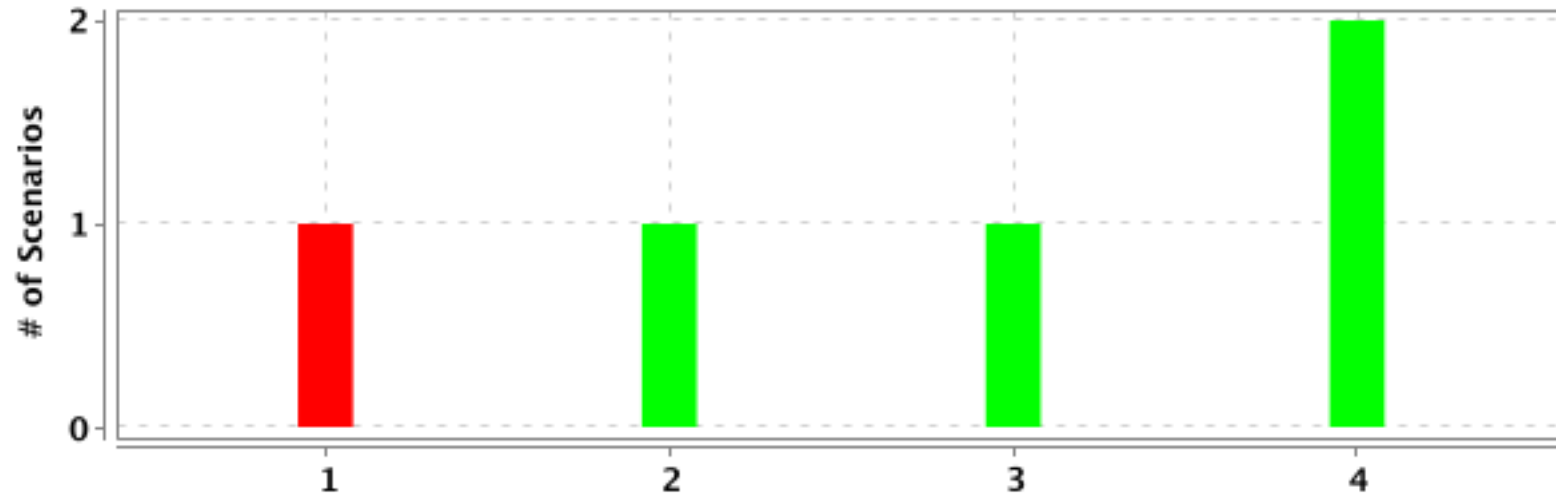
FAILED - 1

SKIPPED - 2

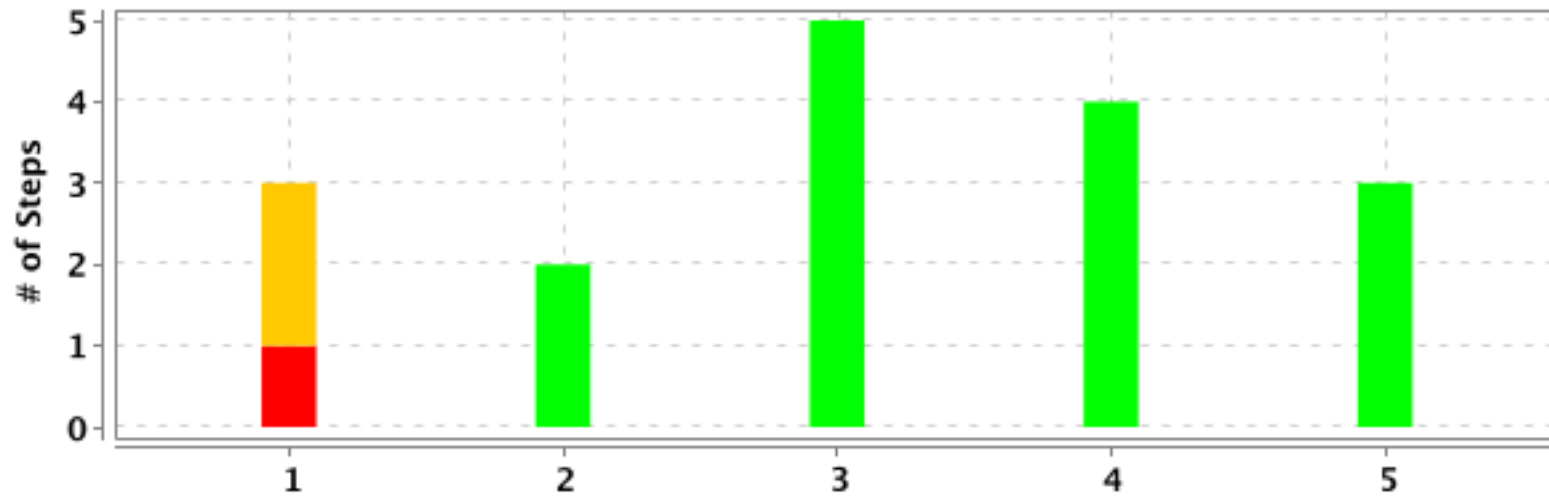


Feature		Scenario				Step			
Name	Duration	T	P	F	S	T	P	F	S
<u>Login in Android App</u>	1.794 s	1	0	1	0	3	0	1	2
<u>Check Internet Web page</u>	10.480 s	1	1	0	0	2	2	0	0
<u>Create User ID</u>	4.982 s	1	1	0	0	5	5	0	0
<u>Login</u>	19.767 s	2	2	0	0	7	7	0	0

Tag	Scenario				Feature			
Name	T	P	F	S	T	P	F	S
@SANITY	5	4	1	0	4	3	1	0
@app	1	0	1	0	1	0	1	0
@internetpage	1	1	0	0	1	1	0	0
@products	1	1	0	0	1	1	0	0
@login	1	1	0	0	1	1	0	0





#	Feature Name	T	P	F	S	Duration
1	Login in Android App	1	0	1	0	1.794 s
2	Check Internet Web page	1	1	0	0	10.480 s
3	Create User ID	1	1	0	0	4.982 s
4	Login	2	2	0	0	19.767 s

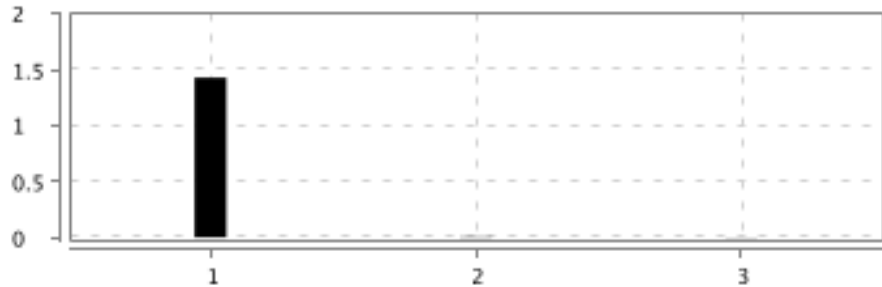



#	Feature Name	Scenario Name	T	P	F	S	Duration
1	<u>Login in Android App</u>	<u>Login into Homepage-scen_id:s6</u>	3	0	1	2	1.784 s
2	<u>Check Internet Web page</u>	<u>Check Internet Web page and running-scen_id:s7</u>	2	2	0	0	10.480 s
3	<u>Create User ID</u>	<u>Successful creation of UserId-scen_id:s2</u>	5	5	0	0	4.982 s
4	<u>Login</u>	<u>Login into Homepage and check products -scn_id:s5</u>	4	4	0	0	19.716 s
5	<u>Login</u>	<u>Login into Homepage-scen_id:s5</u>	3	3	0	0	19.763 s

Login in Android App

FAILED	DURATION - 1.794 s	Scenarios		Steps	
/ 7:08:31.682 PM // 7:08:33.476 PM /		Total - 1		Total - 3	
		Pass - 0		Pass - 0	
		Fail - 1		Fail - 1	
		Skip - 0		Skip - 2	

Login into Homepage-scen_id:s6

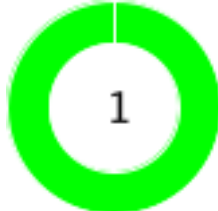

<div>FAILED</div> <div>DURATION - 1.784 s</div>		<div></div>	<div>Steps</div> <div>Total - 3</div> <div>Pass - 0</div> <div>Fail - 1</div> <div>Skip - 2</div>	<div></div>
<div>/ 7:08:31.692 PM // 7:08:33.476 PM /</div>				
<div>Login in Android App</div>				
<div>@SANITY @app</div>				

#	Step / Hook Details	Status	Duration
1	<p>Given launch the app and check login page is displayed:"Android"</p> <p>org.openqa.selenium.SessionNotCreatedException: Could not start a new session. Possible causes are invalid address of the remote server or browser start-up failure.</p> <pre> at org.openqa.selenium.remote.RemoteWebDriver.execute(RemoteWebDriver.java:585) at io.appium.java_client.AppiumDriver.startSession(AppiumDriver.java:224) at org.openqa.selenium.remote.RemoteWebDriver.<init>(RemoteWebDriver.java:164) at io.appium.java_client.AppiumDriver.<init>(AppiumDriver.java:79) at io.appium.java_client.AppiumDriver.<init>(AppiumDriver.java:87) at com.example.demo.App.AppiumSetUp.initalizeDriver(AppiumSetUp.java:35) at com.example.demo.App.AppStepDefs.launchTheAppAndCheckLoginPageIsDisplayed(AppStepDefs.java:39) at ?.launch the app and check login page is displayed:"Android"(file:///Users/sadhishkumar.thiagarajan/IdeaProjects/Api/src/test/resources/features/Login_SauceLabs_AndroidApp.feature:5) Caused by: org.openqa.selenium.WebDriverException: Connection refused Build info: version: '4.1.4', revision: '535d840ee2' System info: host: 'FVFH83HDQ05N', ip: '2401:4900:1ce1:730b:d79:fda6:dec2:5da0%en0', os.name: 'Mac OS X', os.arch: 'x86_64', os.version: '11.4', java. version: '11.0.12' Driver info: driver.version: AppiumDriver at io.appium.java_client.remote.AppiumCommandExecutor.lambda\$execute\$4(AppiumCommandExecutor.java:192) at java.base/java.util.Optional.orElseGet(Optional.java:369) at io.appium.java_client.remote.AppiumCommandExecutor.execute(AppiumCommandExecutor.java:191) </pre>	FAILED	1.430 s

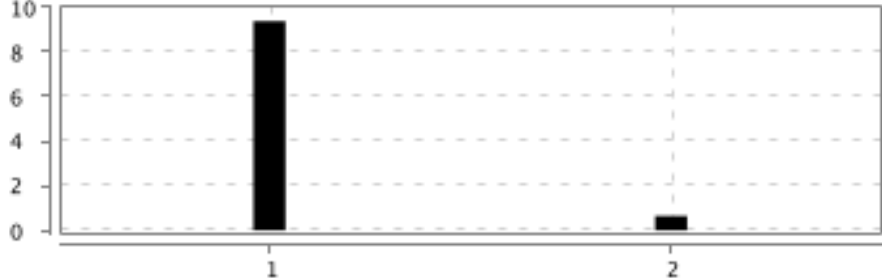

#	Step / Hook Details	Status	Duration
	<pre> at org.openqa.selenium.remote.RemoteWebDriver.execute(RemoteWebDriver.java:567) at io.appium.java_client.AppiumDriver.startSession(AppiumDriver.java:224) at org.openqa.selenium.remote.RemoteWebDriver.<init>(RemoteWebDriver.java:164) at io.appium.java_client.AppiumDriver.<init>(AppiumDriver.java:79) at io.appium.java_client.AppiumDriver.<init>(AppiumDriver.java:87) at com.example.demo.App.AppiumSetUp.initalizeDriver(AppiumSetUp.java:35) at com.example.demo.App.AppStepDefs.launchTheAppAndCheckLoginPageIsDisplayed(AppStepDefs.java:39) at java.base/jdk.internal.reflect.NativeMethodAccessorImpl.invoke0(Native Method) at java.base/jdk.internal.reflect.NativeMethodAccessorImpl.invoke(NativeMethodAccessorImpl.java:62) at java.base/jdk.internal.reflect.DelegatingMethodAccessorImpl.invoke(DelegatingMethodAccessorImpl.java:43) at java.base/java.lang.reflect.Method.invoke(Method.java:566) at io.cucumber.java.Invoker.doInvoke(Invoker.java:66) at io.cucumber.java.Invoker.invoke(Invoker.java:24) at io.cucumber.java.AbstractGlueDefinition.invokeMethod(AbstractGlueDefinition.java:47) at io.cucumber.java.JavaStepDefinition.execute(JavaStepDefinition.java:29) at io.cucumber.core.runner.CoreStepDefinition.execute(CoreStepDefinition.java:66) at io.cucumber.core.runner.PickleStepDefinitionMatch.runStep(PickleStepDefinitionMatch.java:63) at io.cucumber.core.runner.ExecutionMode\$1.execute(ExecutionMode.java:10) at io.cucumber.core.runner.TestStep.executeStep(TestStep.java:85) at io.cucumber.core.runner.TestStep.run(TestStep.java:57) at io.cucumber.core.runner.PickleStepTestStep.run(PickleStepTestStep.java:51) at io.cucumber.core.runner.TestCase.run(TestCase.java:84) at io.cucumber.core.runner.Runner.runPickle(Runner.java:75) at io.cucumber.testng.TestNGCucumberRunner.lambda\$runScenario\$1(TestNGCucumberRunner.java:132) at io.cucumber.core.runtime.CucumberExecutionContext.lambda\$runTestCase\$5(CucumberExecutionContext.java:129) at io.cucumber.core.runtime.RethrowingThrowableCollector.executeAndThrow(RethrowingThrowableCollector.java:23) at io.cucumber.core.runtime.CucumberExecutionContext.runTestCase(CucumberExecutionContext.java:129) at io.cucumber.testng.TestNGCucumberRunner.runScenario(TestNGCucumberRunner.java:129) at io.cucumber.testng.AbstractTestNGCucumberTests.runScenario(AbstractTestNGCucumberTests.java:35) at java.base/jdk.internal.reflect.NativeMethodAccessorImpl.invoke0(Native Method) at java.base/jdk.internal.reflect.NativeMethodAccessorImpl.invoke(NativeMethodAccessorImpl.java:62) at java.base/jdk.internal.reflect.DelegatingMethodAccessorImpl.invoke(DelegatingMethodAccessorImpl.java:43) at java.base/java.lang.reflect.Method.invoke(Method.java:566) at org.testng.internal.invokers.MethodInvocationHelper.invokeMethod(MethodInvocationHelper.java:139) at org.testng.internal.invokers.TestInvoker.invokeMethod(TestInvoker.java:677) at org.testng.internal.invokers.TestInvoker.invokeTestMethod(TestInvoker.java:221) at org.testng.internal.invokers.TestMethodWithDataProviderMethodWorker.call(TestMethodWithDataProviderMethodWorker.java:80) at org.testng.internal.invokers.TestMethodWithDataProviderMethodWorker.call(TestMethodWithDataProviderMethodWorker.java:17) at java.base/java.util.concurrent.FutureTask.run(FutureTask.java:264) at java.base/java.util.concurrent.Executors\$RunnableAdapter.call(Executors.java:515) at java.base/java.util.concurrent.FutureTask.run(FutureTask.java:264) </pre>		

#	Step / Hook Details	Status	Duration
	at java.base/java.util.concurrent.ThreadPoolExecutor.runWorker(ThreadPoolExecutor.java:1128) at java.base/java.util.concurrent.ThreadPoolExecutor\$Worker.run(ThreadPoolExecutor.java:628) at java.base/java.lang.Thread.run(Thread.java:834) Caused by: java.net.ConnectException: Connection refused at java.base/sun.nio.ch.SocketChannelImpl.checkConnect(Native Method) at java.base/sun.nio.ch.SocketChannelImpl.finishConnect(SocketChannelImpl.java:779) at io.netty.channel.socket.nio.NioSocketChannel.doFinishConnect(NioSocketChannel.java:337) at io.netty.channel.nio.AbstractNioChannel\$AbstractNioUnsafe.finishConnect(AbstractNioChannel.java:334) at io.netty.channel.nio.NioEventLoop.processSelectedKey(NioEventLoop.java:710) at io.netty.channel.nio.NioEventLoop.processSelectedKeysOptimized(NioEventLoop.java:658) at io.netty.channel.nio.NioEventLoop.processSelectedKeys(NioEventLoop.java:584) at io.netty.channel.nio.NioEventLoop.run(NioEventLoop.java:496) at io.netty.util.concurrent.SingleThreadEventExecutor\$4.run(SingleThreadEventExecutor.java:997) at io.netty.util.internal.ThreadExecutorMap\$2.run(ThreadExecutorMap.java:74) at io.netty.util.concurrent.FastThreadLocalRunnable.run(FastThreadLocalRunnable.java:30) * Not displayable characters are replaced by '?'.		
2	When user enters login credentials	SKIPPED	0.006 s
3	Then Homepage should be displayed in app	SKIPPED	0.003 s

Check Internet Web page



PASSED	DURATION - 10.480 s	Scenarios		Steps	
/ 7:08:31.717 PM // 7:08:42.197 PM /		Total - 1		Total - 2	
		Pass - 1		Pass - 2	
		Fail - 0		Fail - 0	
		Skip - 0		Skip - 0	

Check Internet Web page and running-scn_id:s7

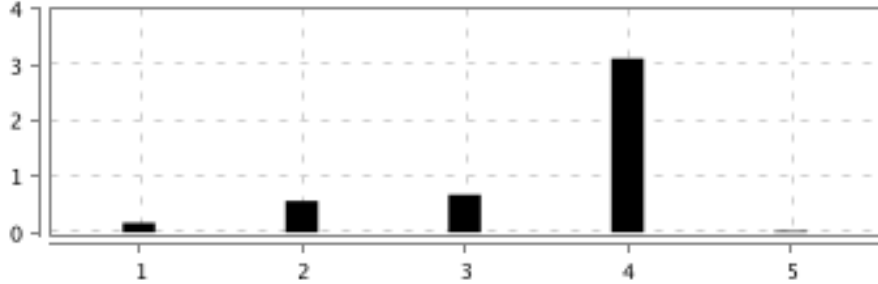

PASSED	DURATION - 10.480 s			Steps	
/ 7:08:31.717 PM // 7:08:42.197 PM /				Total - 2	
Check Internet Web page				Pass - 2	
@SANITY @internetpage				Fail - 0	
				Skip - 0	

#	Step / Hook Details	Status	Duration
1	Given navigate to loginpage	PASSED	9.370 s
2	And Homepage should be displayed with title	PASSED	0.648 s

Create User ID



PASSED	DURATION - 4.982 s	Scenarios Total - 1 Pass - 1 Fail - 0 Skip - 0		Steps Total - 5 Pass - 5 Fail - 0 Skip - 0	
/ 7:08:31.725 PM // 7:08:36.707 PM /					

Successful creation of UserId-scen_id:s2

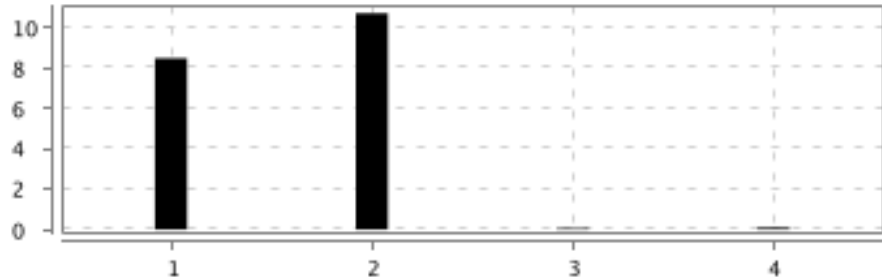

PASSED	DURATION - 4.982 s		Steps Total - 5 Pass - 5 Fail - 0 Skip - 0	
/ 7:08:31.725 PM // 7:08:36.707 PM /				
Create User ID				
@SANITY				

#	Step / Hook Details	Status	Duration
1	Given testdata	PASSED	0.169 s
2	And BaseURI	PASSED	0.562 s
3	Given valid userid	PASSED	0.673 s
4	When post method is called	PASSED	3.113 s
5	Then response code should be 201	PASSED	0.025 s

Login

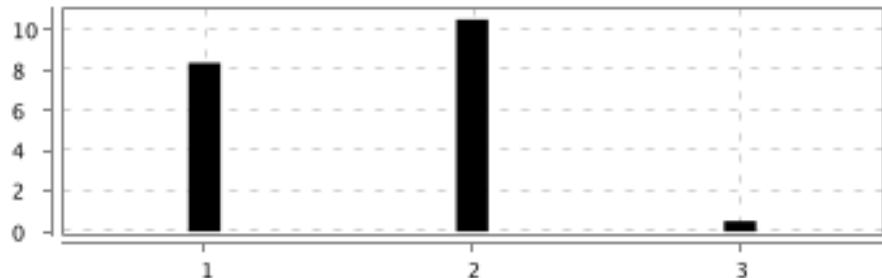

PASSED	DURATION - 19.767 s	Scenarios		Steps	
/ 7:08:31.731 PM // 7:08:51.498 PM /		Total - 2		Total - 7	
		Pass - 2		Pass - 7	
		Fail - 0		Fail - 0	
		Skip - 0		Skip - 0	

Login into Homepage and check products -scn_id:s5

<div>PASSED</div>	<div>DURATION - 19.716 s</div>		Steps	
<div>/ 7:08:31.732 PM // 7:08:51.448 PM /</div>			Total - 4	
<div>Login</div>			Pass - 4	
<div>@SANITY @products</div>			Fail - 0	
			Skip - 0	

#	Step / Hook Details	Status	Duration
1	Given navigate to loginpage	PASSED	8.461 s
2	When user logged in using with proper credentials	PASSED	10.687 s
3	Then Homepage should be displayed	PASSED	0.062 s
4	And verify products is displayed	PASSED	0.090 s

Login into Homepage-scn_id:s5

<div>PASSED</div>	<div>DURATION - 19.763 s</div>		<div>Steps</div> <div>Total - 3</div> <div>Pass - 3</div> <div>Fail - 0</div> <div>Skip - 0</div>	
/ 7:08:31.735 PM // 7:08:51.498 PM /				
Login				
@SANITY @login				

#	Step / Hook Details	Status	Duration
1	Given navigate to loginpage	PASSED	8.344 s

#	Step / Hook Details	Status	Duration
2	When user logged in using with proper credentials	PASSED	10.489 s
3	Then Homepage should be displayed	PASSED	0.512 s