

CARS SALES DASHBOARD

Date Range
1/2/2020 - 12/31/2021

Sales Insight

Filter Panel

Date
1/2/2020 to 12/31/..

Transmission
All

Body Style
All

Engine
All

Gender
All

YTD Total Sales

\$371.19M | Growth Sales 23.59%

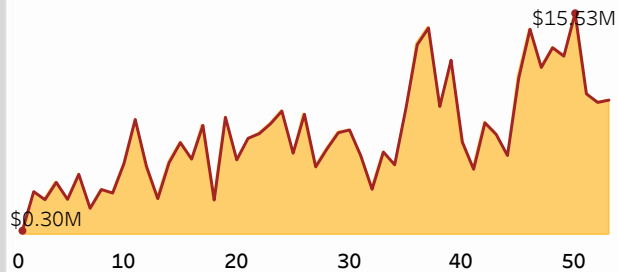
YTD Avg Price

\$27.99K | YoY Growth -0.79%

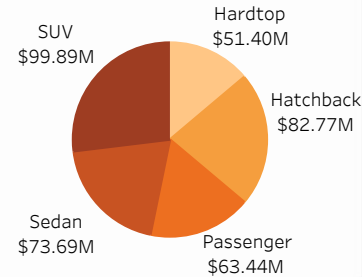
YTD Cars Sold

#13.26K | YoY Growth 24.57%

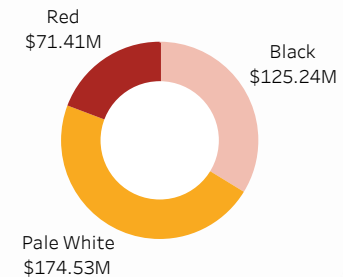
YTD Sales Weekly Trend



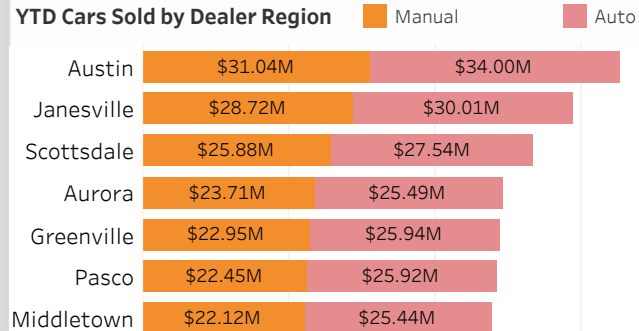
YTD by Total Sales by Body Style



YTD Total Sales by Colour



YTD Cars Sold by Dealer Region



Comanpy Wise Sales Trend

Company	YTD Car Sold	YTD Avg Price	YTD Total Sales	% of Total YT..
Acura	376	\$24.86K	\$9.35M	2.52%
Audi	259	\$22.25K	\$5.76M	1.55%
BMW	445	\$25.68K	\$11.43M	3.08%
Buick	243	\$32.18K	\$7.82M	2.11%
Cadillac	363	\$42.24K	\$15.33M	4.13%
Chevrolet	1,043	\$25.99K	\$27.11M	7.30%
Chrysler	618	\$25.91K	\$16.01M	4.31%
Dodge	949	\$26.36K	\$25.02M	6.74%