

HR ANALYTICS DASHBOARD

Education All

Attrition by Gender

Employee Count

1,470

Attrition count

237

Attrition Rate

16.12%

Active Employees

1,233

Avg. Age

37

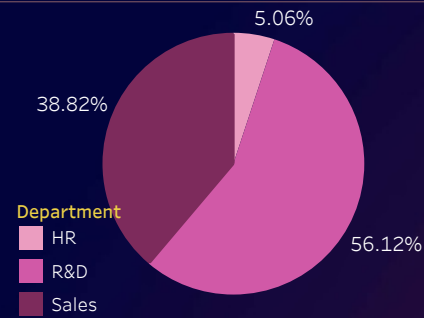
Female

87

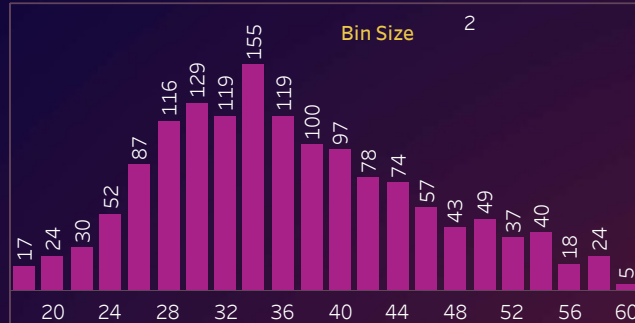
Male

150

Department wise attrition



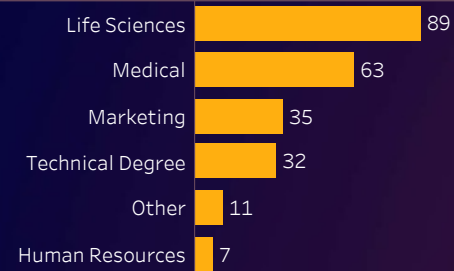
No of Employee Age Group



Job Satisfaction Rate

Job Role	Job Satisfaction				
	1	2	3	4	Grand T..
Healthcare Repres..	26	19	43	43	131
Human Resources	10	16	13	13	52
Laboratory Techni..	56	48	75	80	259
Manager	21	21	27	33	102
Manufacturing Dir..	26	32	49	38	145
Research Director	15	16	27	22	80
Research Scientist	54	53	90	95	292
Sales Executive	69	54	91	112	326
Sales Representati..	12	21	27	23	83
Grand Total	289	280	442	459	1,470

Education Field wise Attribution



Attrition Rate by gender for different Age Group

Gender

Female

Male

