

Orders Dashboard

Year

All

Quarter

All

Month

All

Day

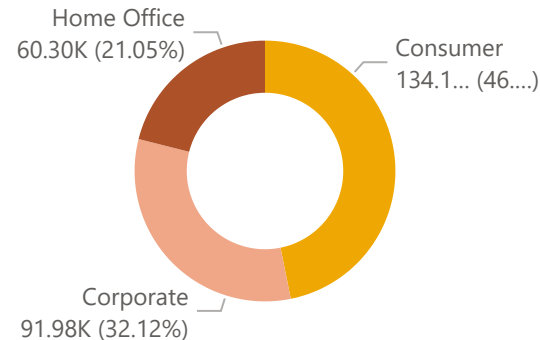
All

Sales by Country

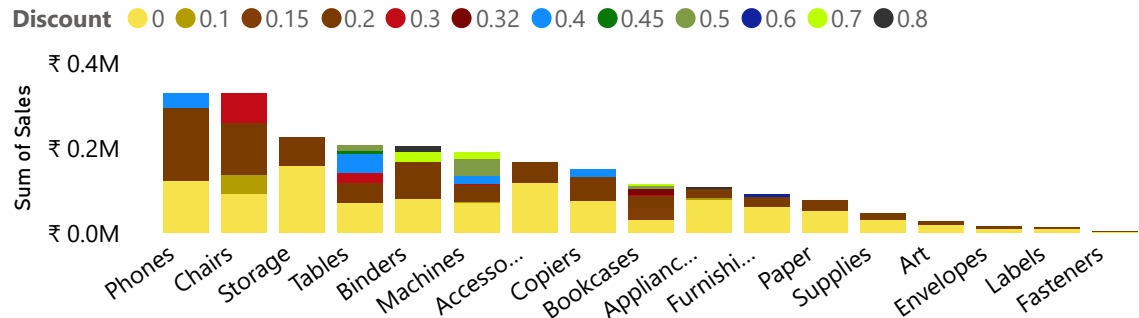
Country	Sum of Sales
---------	--------------

United States	₹ 2,297,200.86
Total	₹ 2,297,200.86

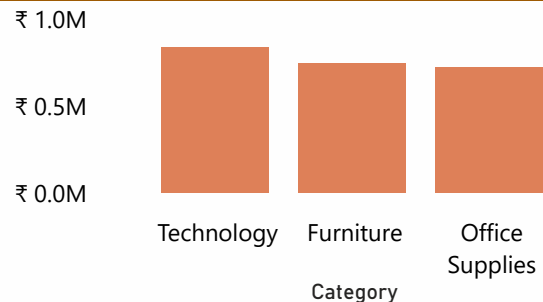
Sum of Profit by Segment



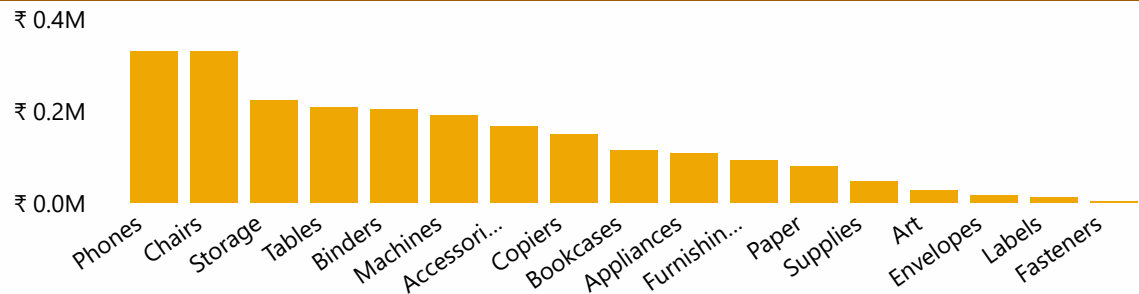
Sum of Sales by Sub-Category and Discount



Sum of Sales by Category



Sum of Sales by Sub-Category



Sum of Sales by Country, Region, State, City

Country	Region	State	Sum of Sales
---------	--------	-------	--------------

United States	Central	Illinois	₹ 80,166.10
United States	Central	Indiana	₹ 53,555.36
United States	Central	Iowa	₹ 4,579.76
United States	Central	Kansas	₹ 2,914.31
United States	Central	Michigan	₹ 76,269.61
United States	Central	Minnesota	₹ 29,863.15
United States	Central	Missouri	₹ 22,205.15
United States	Central	Nebraska	₹ 7,464.93
United States	Central	North Dakota	₹ 919.91

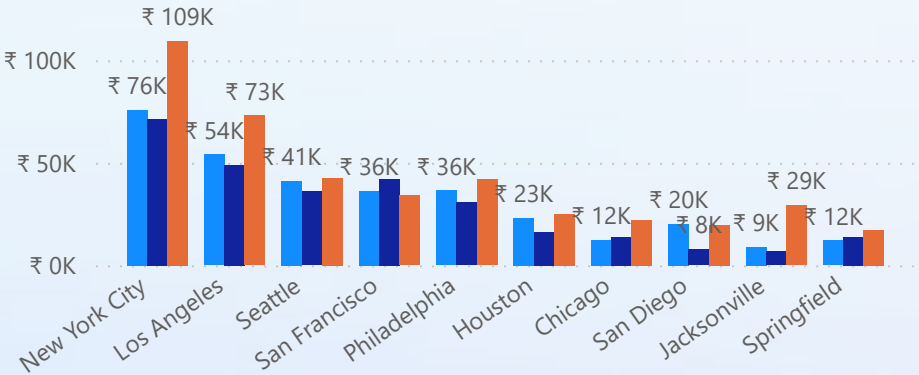
Total			₹ 2,297,200.86
--------------	--	--	-----------------------

Year	Quarter	Month	Day	Order ID	Customer Name	Sales	Profit	Quantity
2016	Qtr 4	October	2	CA-2016-118689	Tamara Chand	₹ 18,336.74	8762.39	18
2017	Qtr 1	March	23	CA-2017-140151	Raymond Buch	₹ 14,052.48	6734.47	9
2017	Qtr 4	November	17	CA-2017-166709	Hunter Lopez	₹ 10,499.97	5039.99	3
2016	Qtr 4	December	17	CA-2016-117121	Adrian Barton	₹ 9,892.74	4946.37	13
2014	Qtr 3	September	23	CA-2014-116904	Sanjit Chand	₹ 9,900.19	4668.69	17
2017	Qtr 4	October	22	CA-2017-127180	Tom Ashbrook	₹ 13,716.46	4597.17	18
2015	Qtr 1	March	16	CA-2015-145352	Christopher Martinez	₹ 6,412.77	3192.07	12
2016	Qtr 1	February	2	CA-2016-158841	Sanjit Engle	₹ 8,805.04	2825.29	20
2016	Qtr 4	October	4	US-2016-140158	Daniel Raglin	₹ 5,549.41	2640.48	13
2017	Qtr 1	January	16	CA-2017-138289	Andy Reiter	₹ 5,802.70	2602.09	14
Total						₹ 2,297,200.86	286397.02	37873

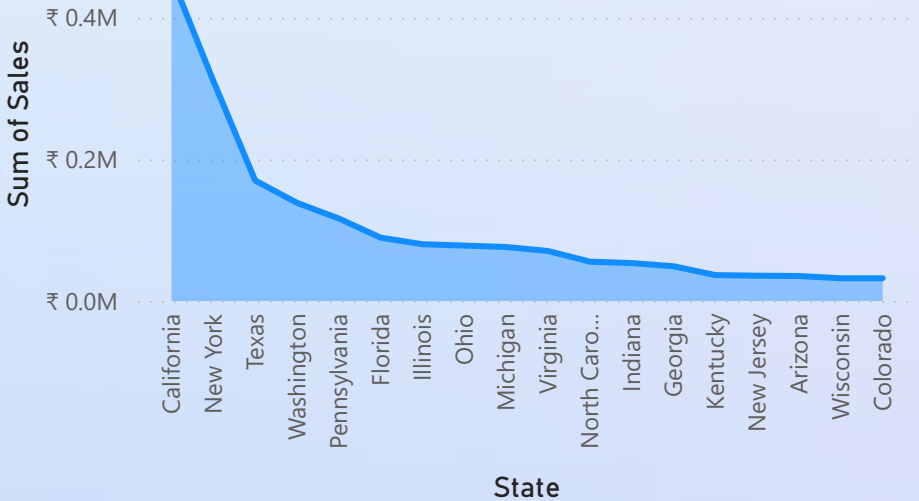
Summary Dashboard

Sum of Sales by City and Category

Category Furniture Office Supplies Technology



Sum of Sales by State

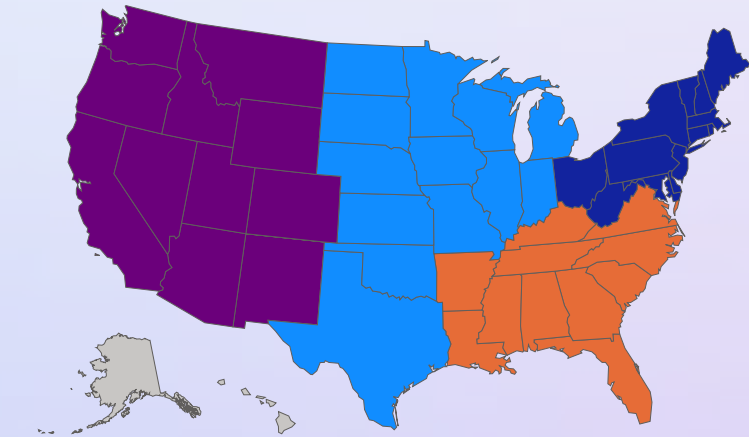


Sum Of Sales and Profit

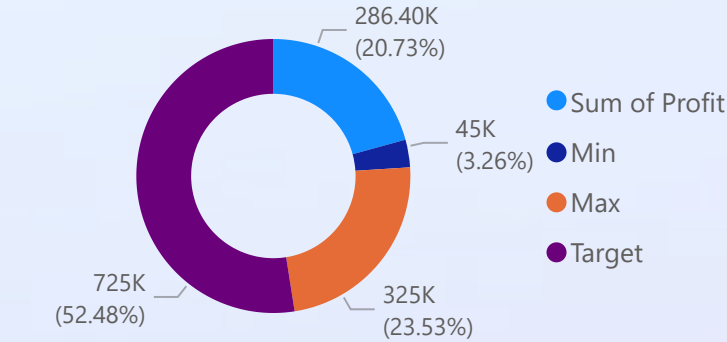
2014	₹ 484,247.50	49543.97
Year	Sum of Sales	Sum of Profit
2015	₹ 470,532.51	61618.60
Year	Sum of Sales	Sum of Profit
2016	₹ 609,205.60	81795.17
Year	Sum of Sales	Sum of Profit
2017	₹ 733,215.26	93439.27
Year	Sum of Sales	Sum of Profit

Sum of Sales by State and Region

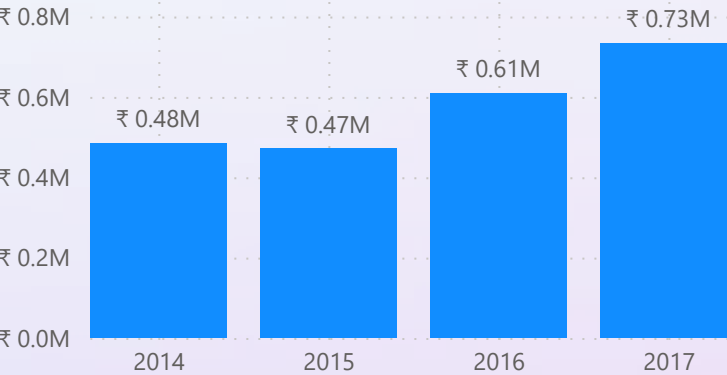
Region Central East South West



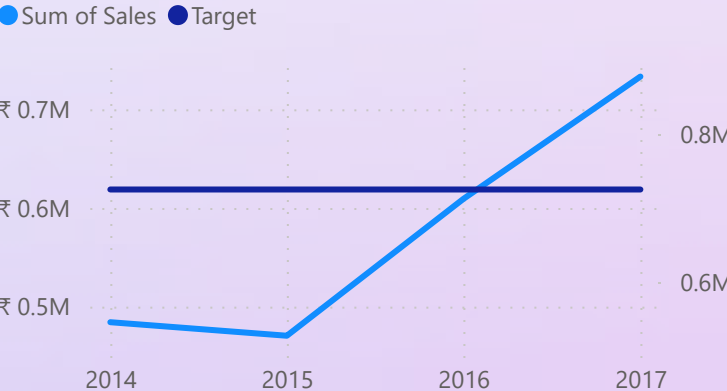
Sum of Profit, Min, Max and Target



Sum of Sales by Year



Sum of Sales and Target by Year





Total Orders

1.56K

Total Cities

531

Total Profit

286.4K

Total Qty

37.9K

Total Sales

₹ 2.30M

Year

- ☐ 2014
- ☐ 2015
- ☐ 2016
- ☐ 2017

Category

- ☐ Furniture
- ☐ Office Supplies
- ☐ Technology

Region

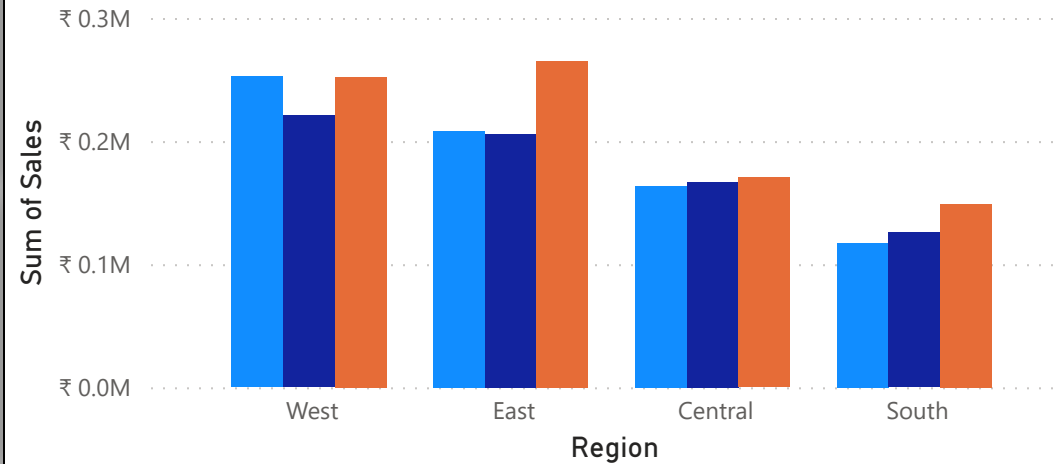
- ☐ Central
- ☐ East
- ☐ South
- ☐ West

Ship Mode

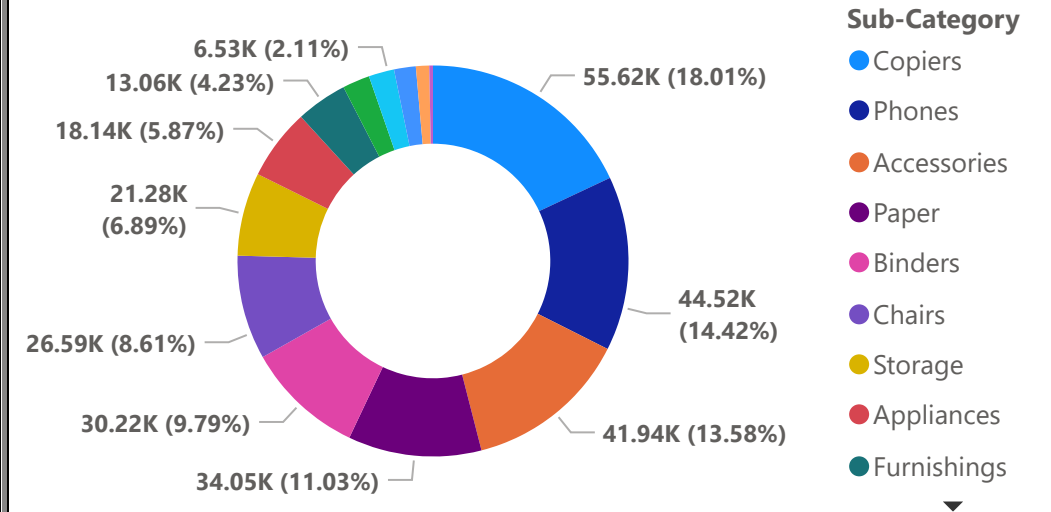
- ☐ First Class
- ☐ Same Day
- ☐ Second Class
- ☐ Standard Class

Sum of Sales by Region and Category

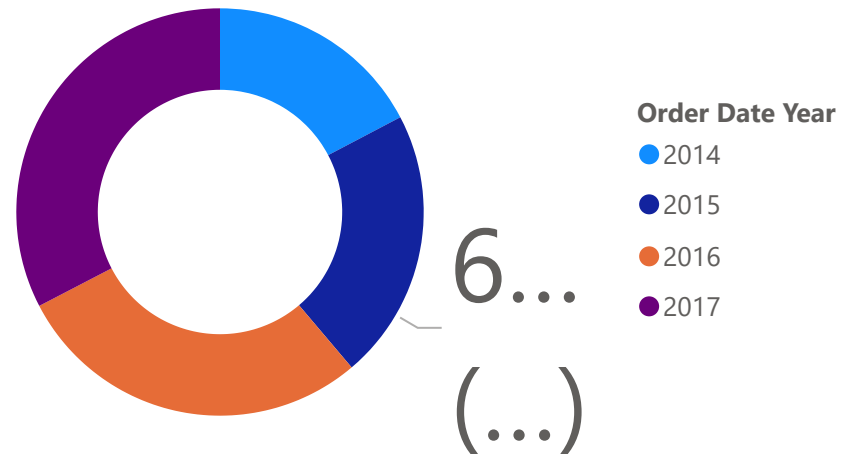
Category ● Furniture ● Office Supplies ● Technology




Sum of Profit by Sub-Category



Sum of Profit by Year

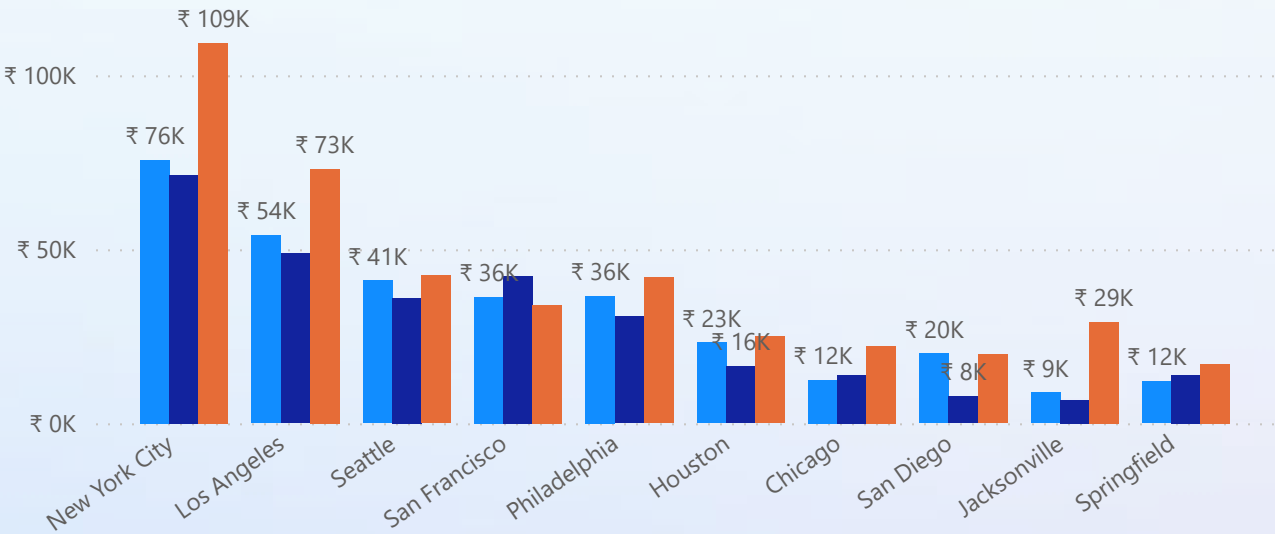


Sum of Sales by Region



Sum of Sales by City and Category

Category Furniture Office Supplies Technology



Total State

49

Total Region

4

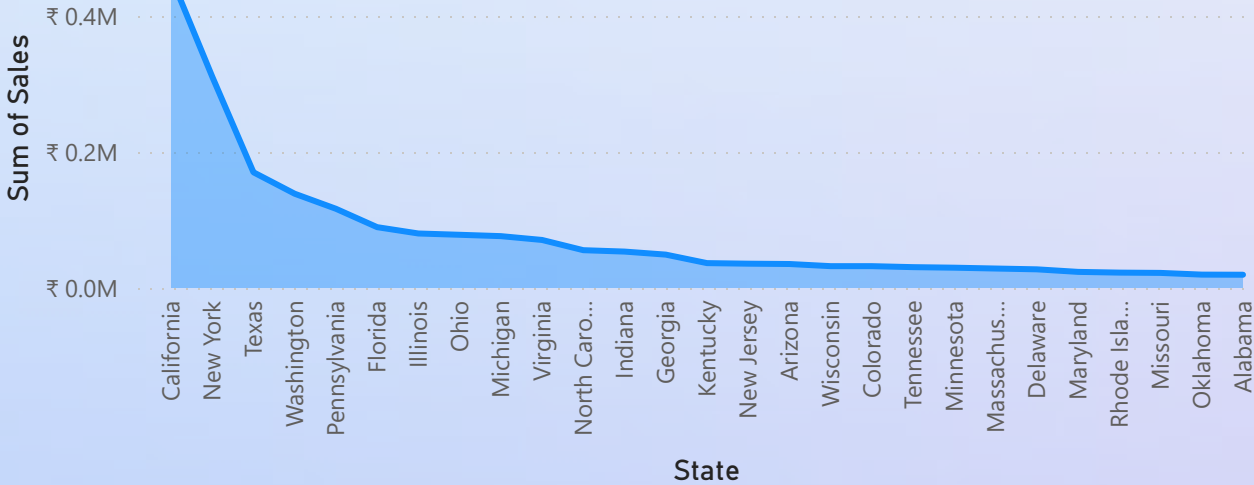
Total Cities

531

Total Category

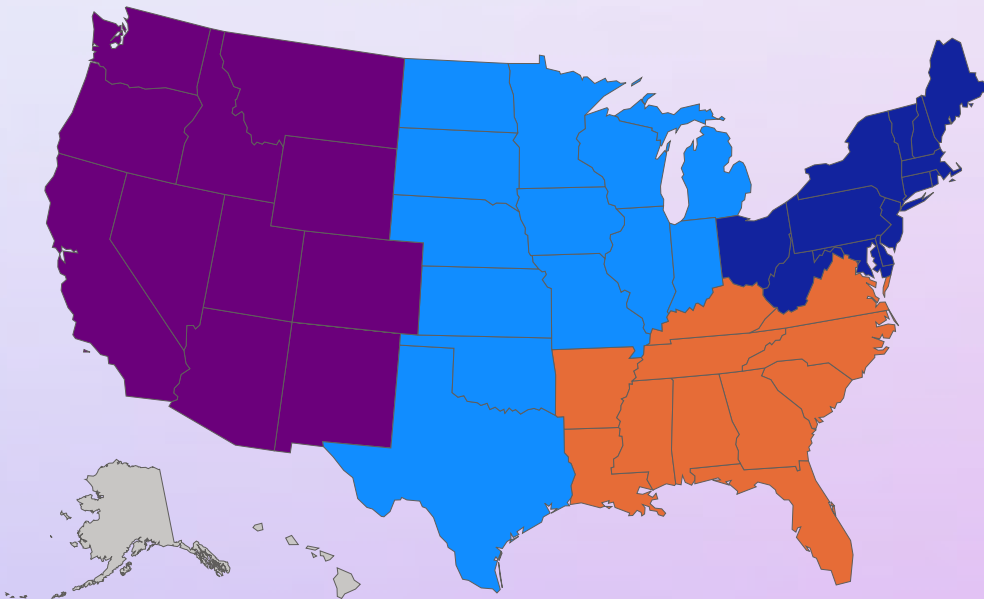
3

Sum of Sales by State

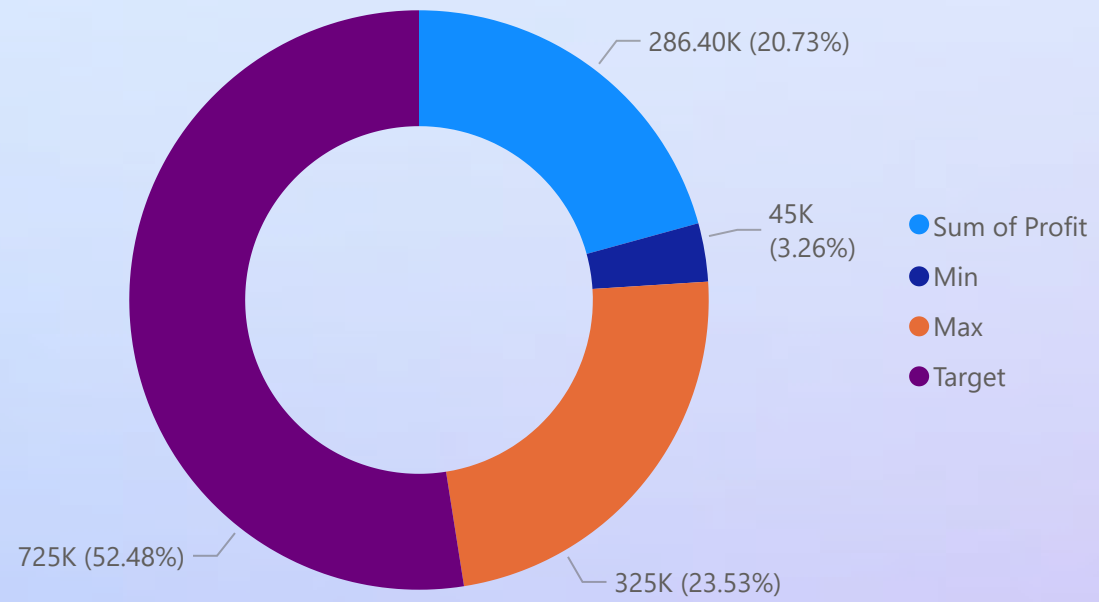


Sum of Sales by State and Region

Region Central East South West



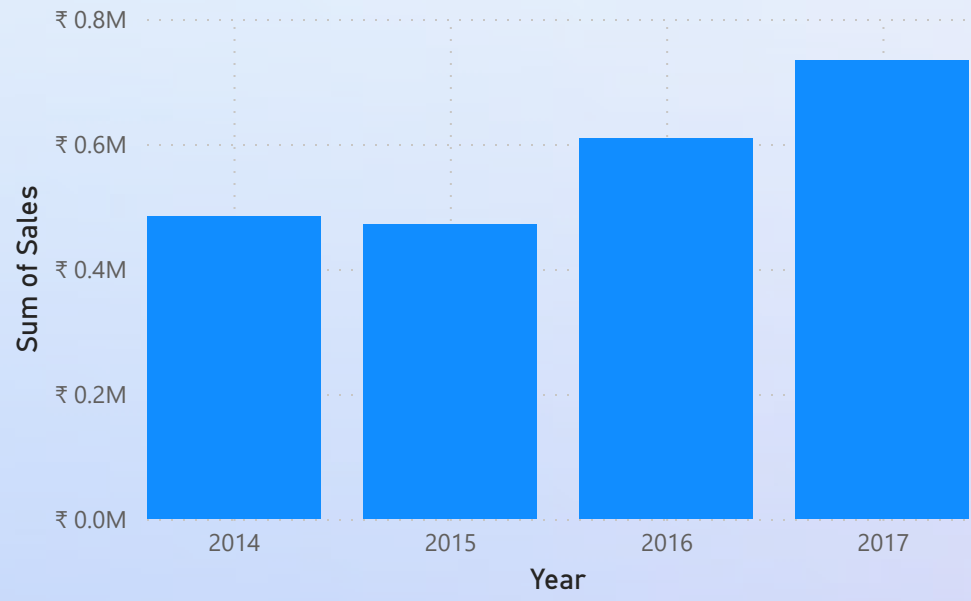
Sum of Profit, Min, Max and Target



Sum Of Sales and Profit

2014	₹ 484,247.50	49543.97
Year	Sum of Sales	Sum of Profit
2015	₹ 470,532.51	61618.60
Year	Sum of Sales	Sum of Profit
2016	₹ 609,205.60	81795.17
Year	Sum of Sales	Sum of Profit
2017	₹ 733,215.26	93439.27
Year	Sum of Sales	Sum of Profit

Sum of Sales by Year



Year wise Data

Year

- ☐ 2014
- ☐ 2015
- ☐ 2016
- ☐ 2017

286.4K

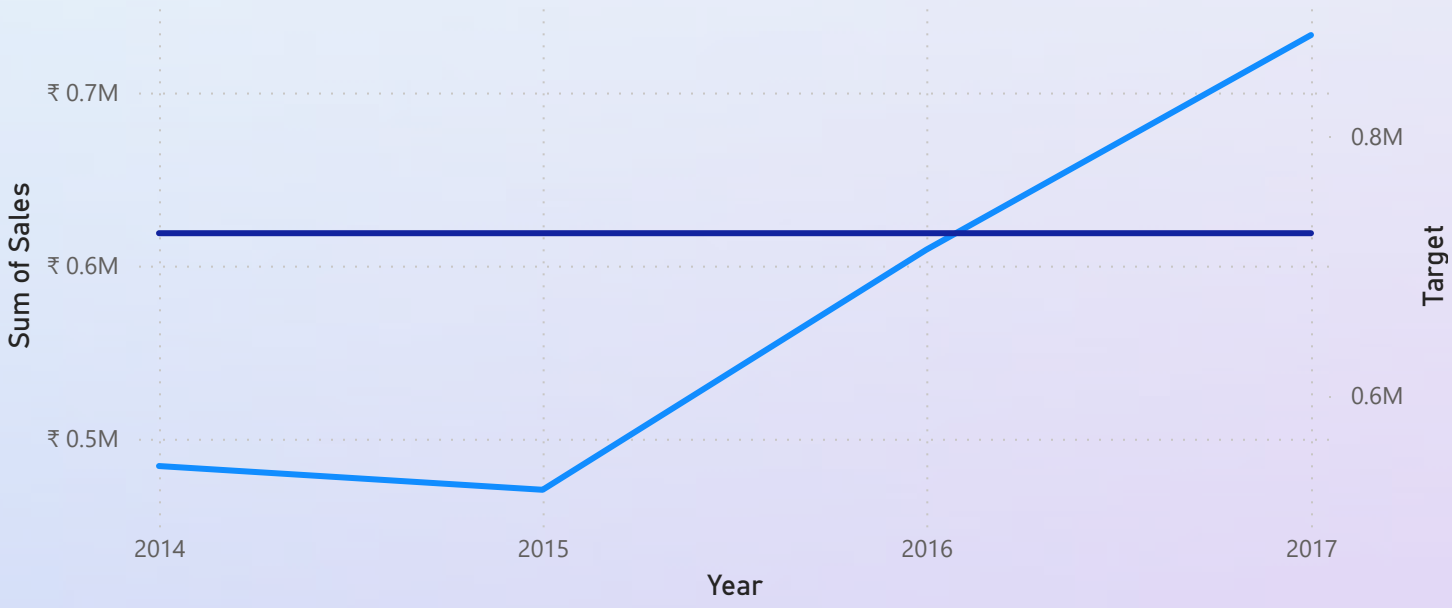
Sum of Profit

₹ 2.30M

Sum of Sales

Sum of Sales and Target by Year

Sum of Sales Target



Year

All

Quarter

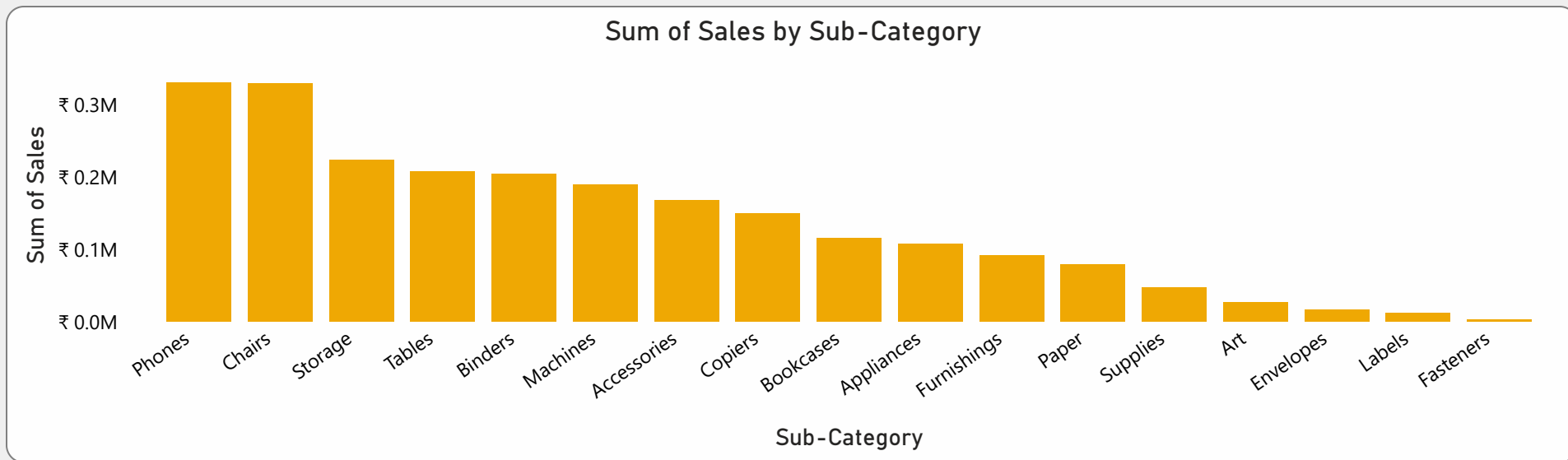
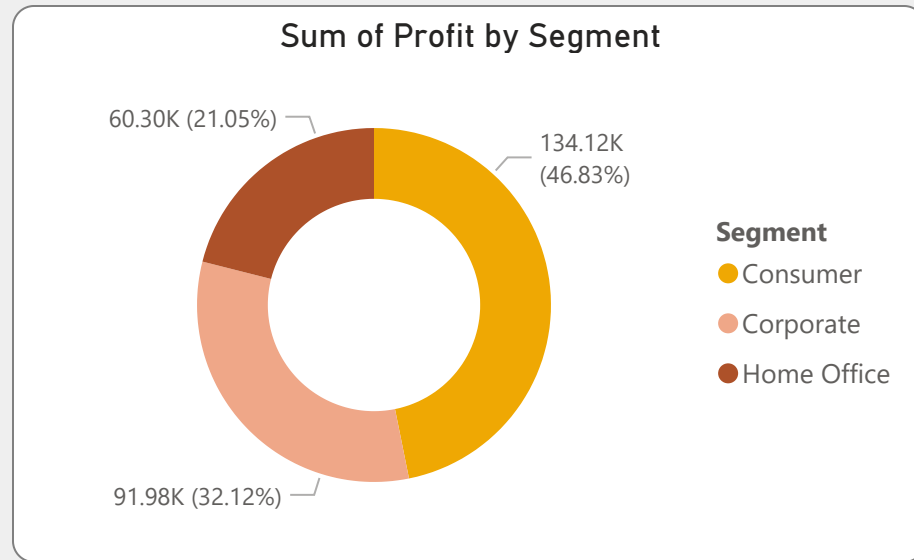
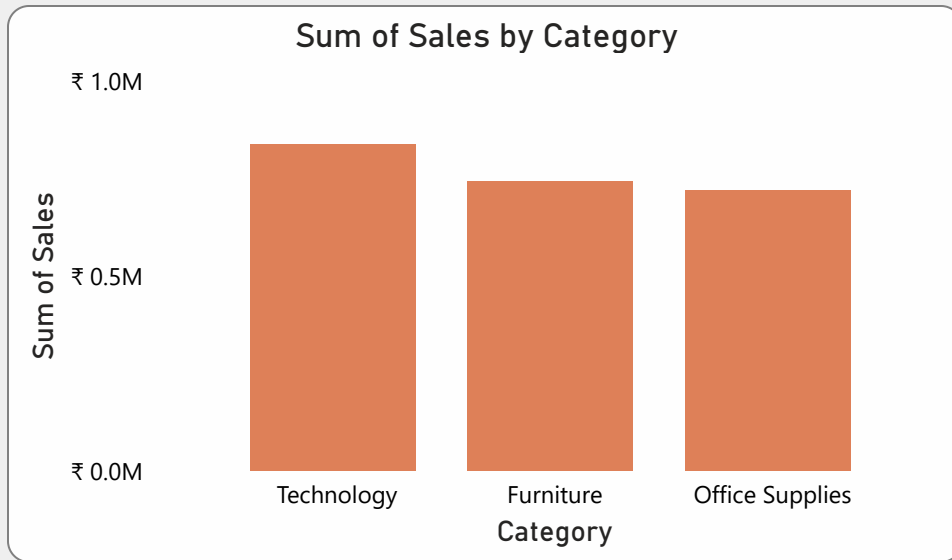
All

Month

All

Day

All



Sum of Sales by Country, Region , State, City

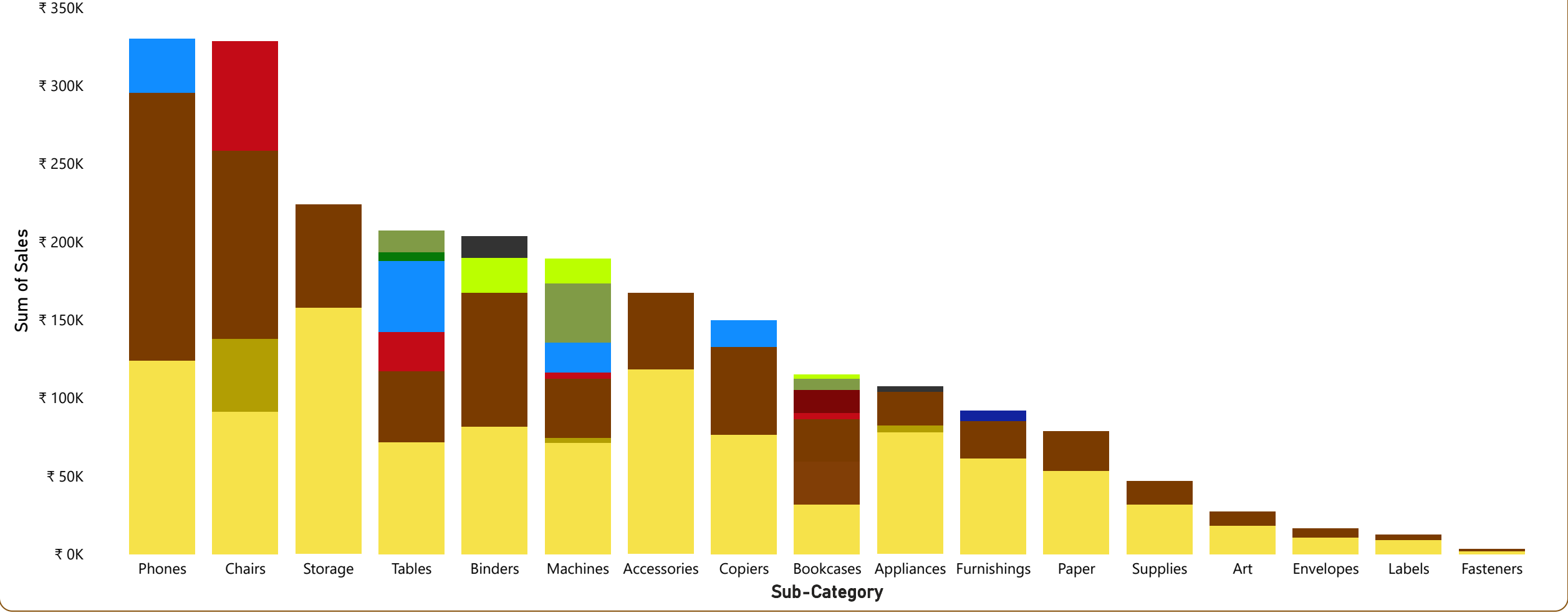
Country	Region	State	Sum of Sales
United States	Central	Illinois	₹ 80,166.10
United States	Central	Indiana	₹ 53,555.36
United States	Central	Iowa	₹ 4,579.76
United States	Central	Kansas	₹ 2,914.31
United States	Central	Michigan	₹ 76,269.61
United States	Central	Minnesota	₹ 29,863.15
United States	Central	Missouri	₹ 22,205.15
United States	Central	Nebraska	₹ 7,464.93
United States	Central	North Dakota	₹ 919.91
United States	Central	Oklahoma	₹ 19,683.39
United States	Central	South Dakota	₹ 1,315.56
United States	Central	Texas	₹ 170,188.05
United States	Central	Wisconsin	₹ 32,114.61
United States	East	Connecticut	₹ 13,384.36
United States	East	Delaware	₹ 27,451.07
United States	East	District of Columbia	₹ 2,865.02
United States	East	Maine	₹ 1,270.53
United States	East	Maryland	₹ 23,705.52
United States	East	Massachusetts	₹ 28,634.43
United States	East	New Hampshire	₹ 7,292.52
United States	East	New Jersey	₹ 35,764.31
United States	East	New York	₹ 310,876.27
United States	East	Ohio	₹ 78,258.14
United States	East	Pennsylvania	₹ 116,511.91
United States	East	Rhode Island	₹ 22,627.96
United States	East	Vermont	₹ 8,929.37
United States	East	West Virginia	₹ 1,209.82
United States	South	Alabama	₹ 19,510.64
United States	South	Arkansas	₹ 11,678.13
United States	South	Florida	₹ 89,473.71
Total			₹ 2,297,200.86

Sales by Country

Country	Sum of Sales
United States	₹ 2,297,200.86
Total	₹ 2,297,200.86

Sum of Sales by Sub-Category and Discount

Discount ● 0 ● 0.1 ● 0.15 ● 0.2 ● 0.3 ● 0.32 ● 0.4 ● 0.45 ● 0.5 ● 0.6 ● 0.7 ● 0.8



Year	Quarter	Month	Day	Order ID	Customer Name	Sum of Sales	Sum of Profit	Sum of Quantity
2014	Qtr 1	January	3	CA-2014-103800	Darren Powers	₹ 16.45	5.55	2
2014	Qtr 1	January	4	CA-2014-112326	Phillina Ober	₹ 288.06	-65.99	8
2014	Qtr 1	January	5	CA-2014-141817	Mick Brown	₹ 19.54	4.88	3
2014	Qtr 1	January	6	CA-2014-106054	Jack O'Briant	₹ 12.78	5.24	3
2014	Qtr 1	January	6	CA-2014-130813	Lycoris Saunders	₹ 19.44	9.33	3
2014	Qtr 1	January	6	CA-2014-167199	Maria Etezadi	₹ 4,374.88	1343.48	24
2014	Qtr 1	January	7	CA-2014-105417	Vivek Sundaresam	₹ 87.16	-71.96	10
2014	Qtr 1	January	9	CA-2014-135405	Melanie Seite	₹ 40.54	10.92	5
2014	Qtr 1	January	10	CA-2014-149020	Anthony Jacobs	₹ 54.83	22.65	2
2014	Qtr 1	January	11	CA-2014-130092	Seth Vernon	₹ 9.94	3.08	2
2014	Qtr 1	January	13	CA-2014-109232	Natalie DeCherney	₹ 545.94	87.35	6
2014	Qtr 1	January	13	CA-2014-118192	Michael Moore	₹ 40.85	10.57	9
2014	Qtr 1	January	13	CA-2014-157147	Brian Dahlen	₹ 1,679.75	249.15	13
2014	Qtr 1	January	13	CA-2014-162775	Chris Selesnick	₹ 1,287.26	326.57	20
2014	Qtr 1	January	14	CA-2014-149524	Brendan Sweed	₹ 61.96	-53.29	4
2014	Qtr 1	January	15	CA-2014-103366	Erica Hackney	₹ 149.95	65.98	5
2014	Qtr 1	January	16	CA-2014-115791	Delfina Latchford	₹ 299.96	-5.93	14
2014	Qtr 1	January	18	CA-2014-123477	David Wiener	₹ 64.86	6.49	4
2014	Qtr 1	January	19	CA-2014-146591	Toby Swindell	₹ 378.59	-288.00	24
2014	Qtr 1	January	20	CA-2014-148614	Mark Van Huff	₹ 38.66	15.08	4
2014	Qtr 1	January	20	CA-2014-167927	Xylona Preis	₹ 708.62	183.55	26
2014	Qtr 1	January	20	US-2014-147627	Hunter Lopez	₹ 1,859.40	437.25	27
2014	Qtr 1	January	20	US-2014-147774	Muhammed MacIntyre	₹ 67.19	-51.52	1
2014	Qtr 1	January	21	CA-2014-110422	Tom Boeckenhauer	₹ 25.25	4.10	3
2014	Qtr 1	January	23	CA-2014-102645	Ionia McGrath	₹ 40.08	19.24	6
2014	Qtr 1	January	23	CA-2014-146997	Speros Goranitis	₹ 5.94	0.00	3
2014	Qtr 1	January	26	CA-2014-167997	Carol Adams	₹ 152.64	44.77	4
Total						₹ 2,297,200.86	286397.02	37873