

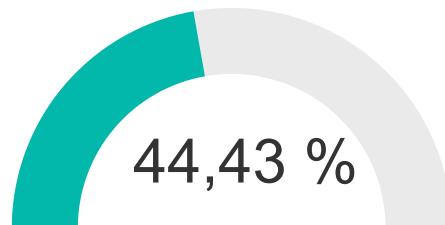
2163

Total Applicants

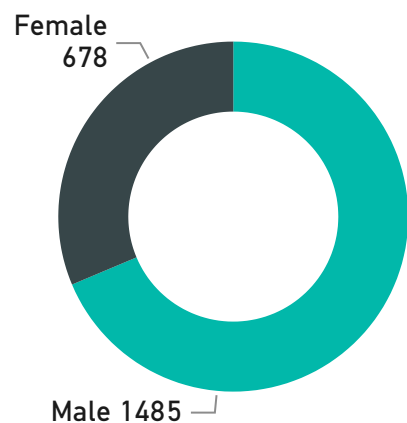
961

Short Listed

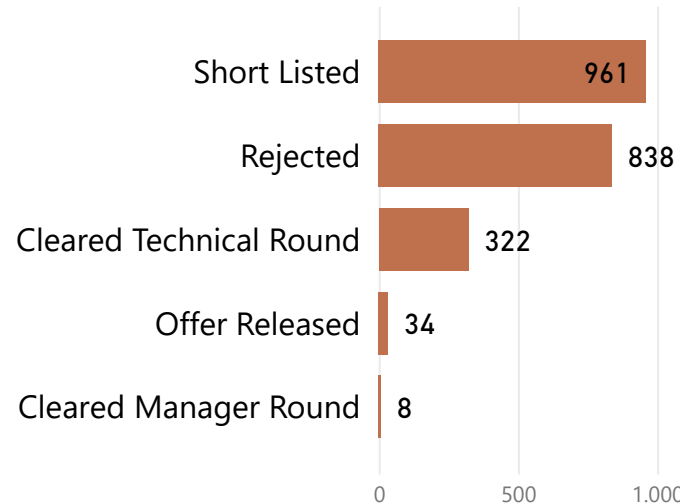
44,43 %



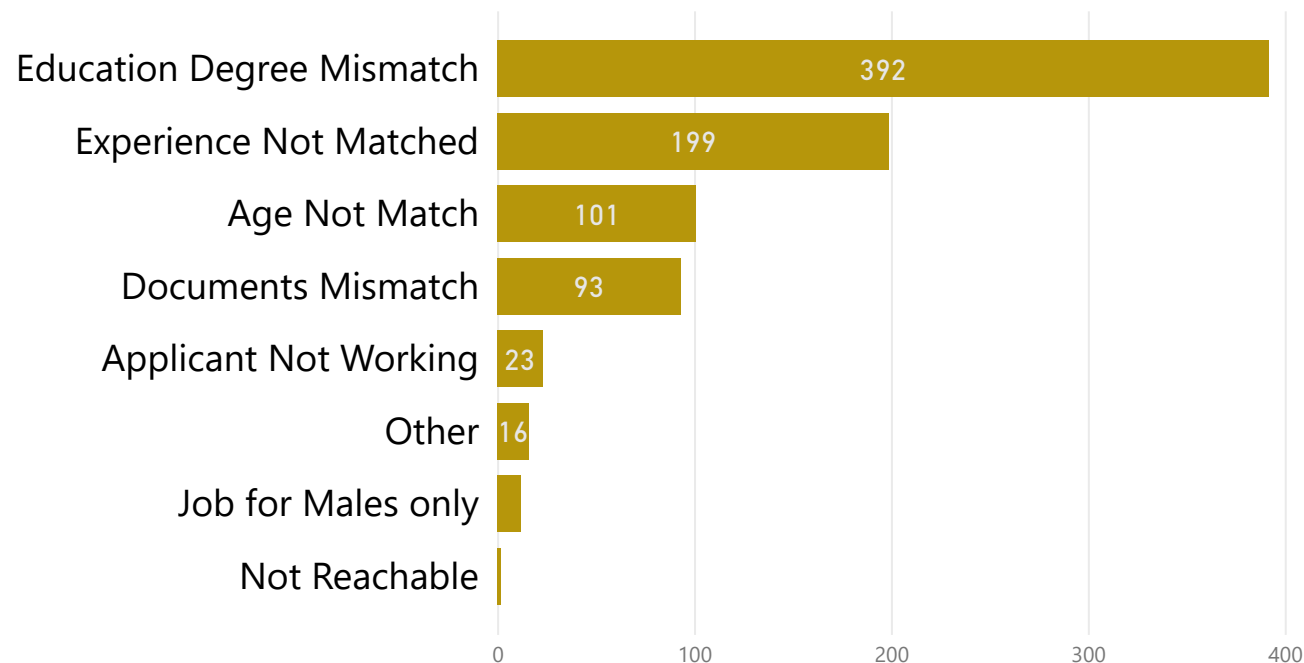
Total Application by Gender



Total Application by Status



Application Rejected Reason

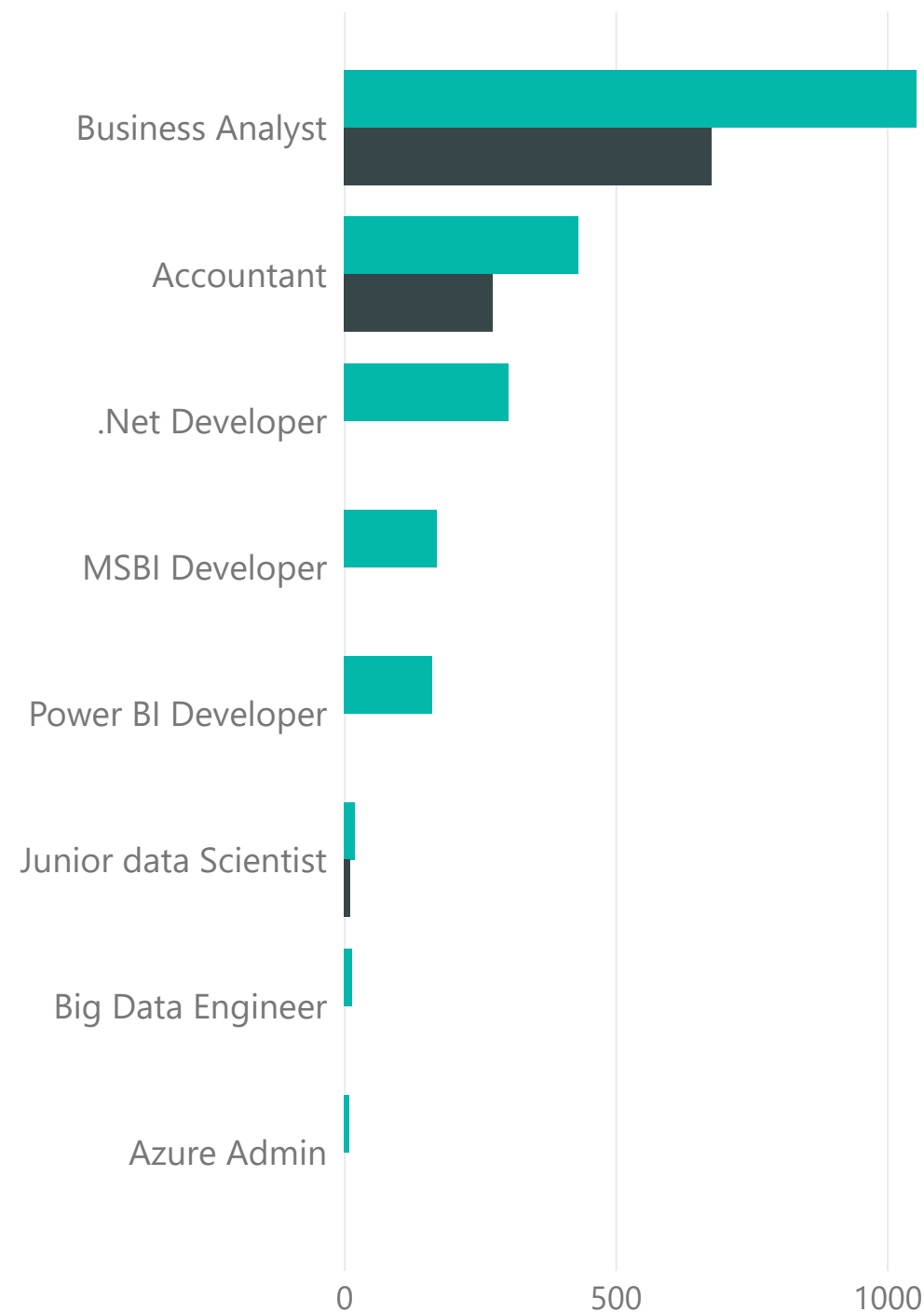


All



Total Applicants Vs Short listed

● Total Applicants ● Short Listed



Statistical Analysis

Application Status	Cleared Manager Round		Cleared Technical Round		Offer Released		Rejected		Short Listed		Grand Total	
Vacancy_Name	Nos	%	Nos	%	Nos	%	Nos	%	Nos	%	Nos	%
.Net Developer			115	37,95 %	7	2,31 %	181	59,74 %			303	100,00 %
Accountant					2	0,46 %	155	35,96 %	274	63,57 %	431	100,00 %
Azure Admin	2	22,22 %					7	77,78 %			9	100,00 %
Big Data Engineer	4	28,57 %					10	71,43 %			14	100,00 %
Business Analyst							378	35,86 %	676	64,14 %	1054	100,00 %
Junior data Scientist	2	10,00 %			4	20,00 %	3	15,00 %	11	55,00 %	20	100,00 %
MSBI Developer			122	71,76 %	7	4,12 %	41	24,12 %			170	100,00 %
Power BI Developer			85	52,47 %	14	8,64 %	63	38,89 %			162	100,00 %
Grand Total	8	0,37 %	322	14,89 %	34	1,57 %	838	38,74 %	961	44,43 %	2163	100,00 %