

KAMOG

WATER PROJECT

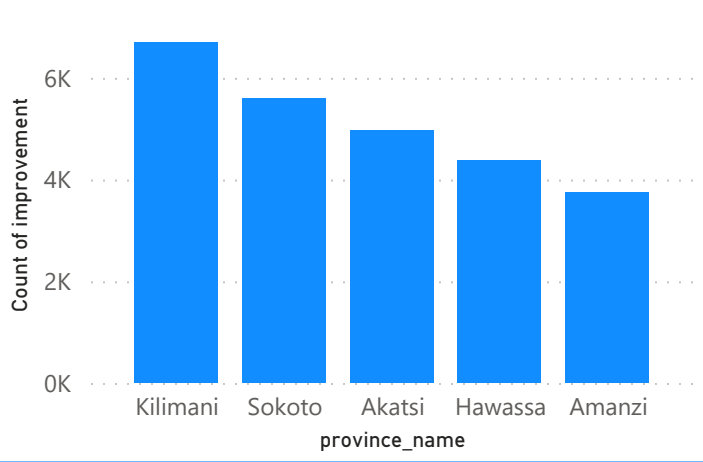
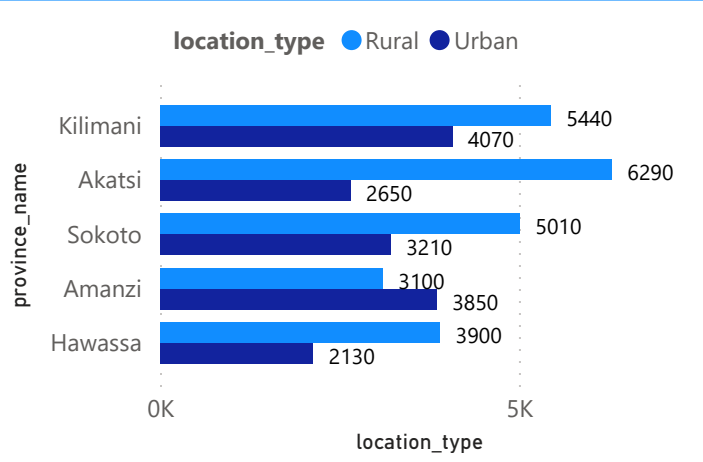
34%

% Access to Basic Water

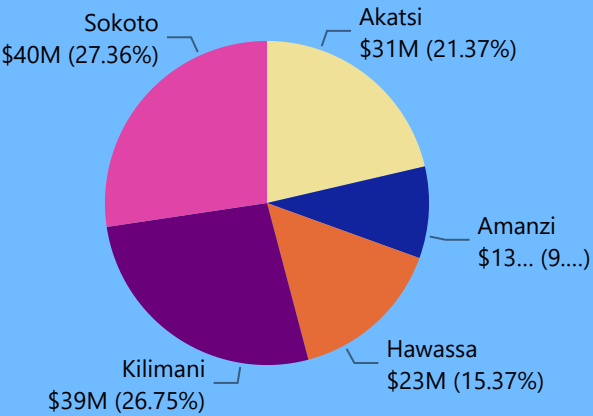
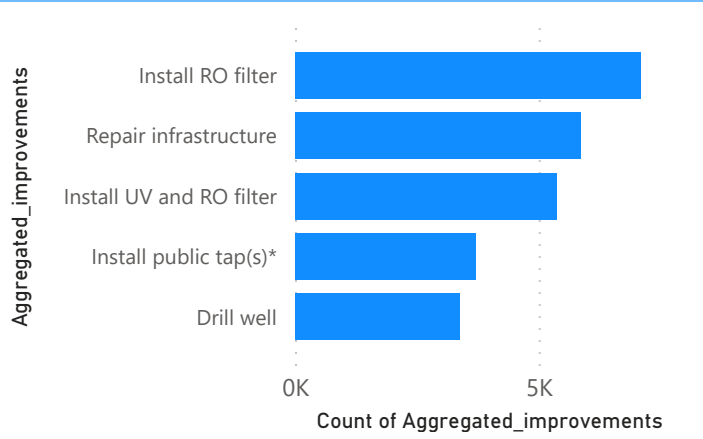
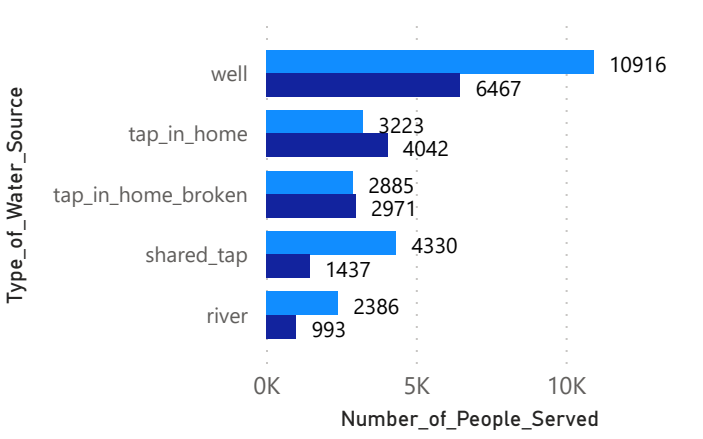
\$147M

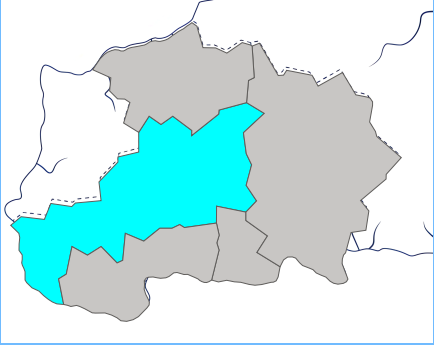
Total Budget

- Akatsi
- Amanzi
- Hawassa
- Kilimani
- Sokoto
- Province
- Improvement



improvement	QTY	Budget
Diagnose local infrastructure	5856	\$2,554,475
Drill well	3379	\$38,862,000
Install 1 taps nearby	1037	\$2,862,000
Install 2 taps nearby	307	\$1,654,000
Install 3 taps nearby	300	\$2,502,000
Install 4 taps nearby	342	\$3,760,000
Install 5 taps nearby	308	\$4,220,000
Install 6 taps nearby	282	\$4,626,000
Install 7 taps nearby	360	\$6,895,000
Install 8 taps nearby	760	\$16,504,000
Install RO filter	7093	\$39,965,100
Install UV and RO filter	5374	\$22,332,800
Total	25398	\$146,737,375





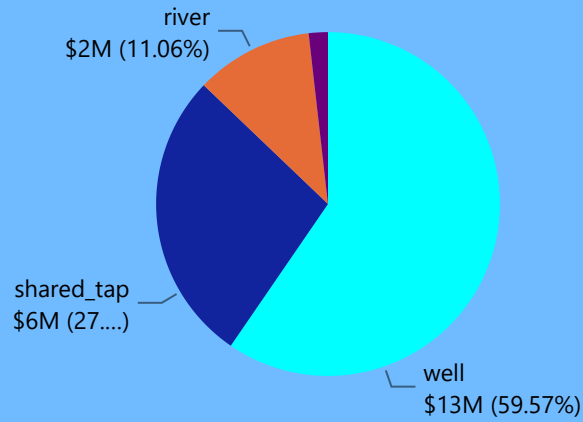
HAWASSA REPORT

\$23M

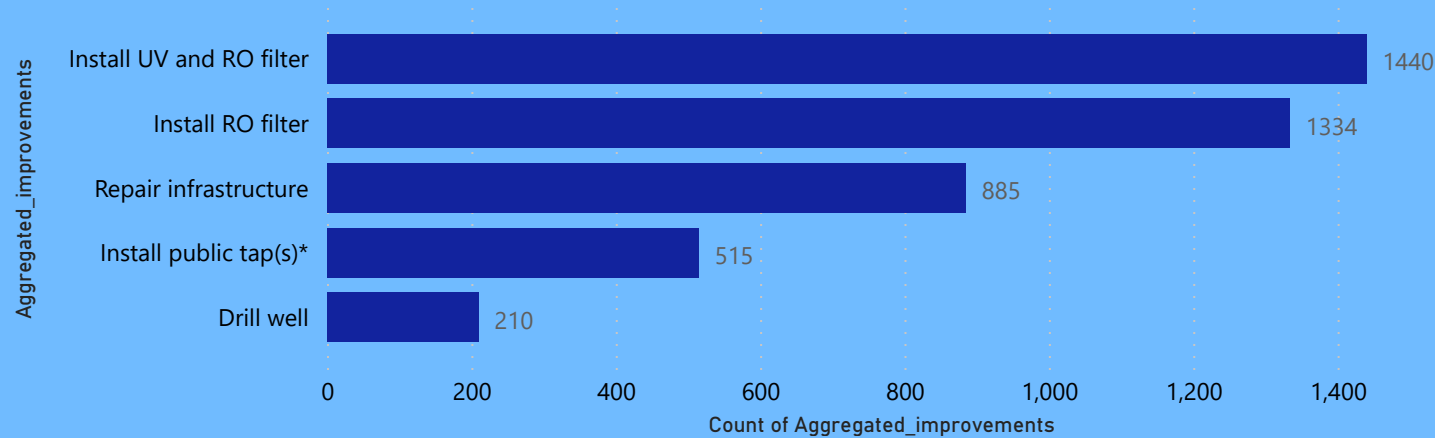
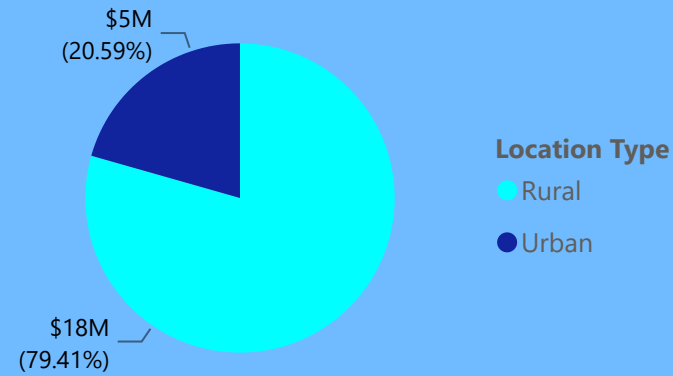
Budget

Hawassa

Budget by Water Source



Budget by Location Type



town_name	Population	QTY	Budget
Amina	179894	342	\$1,100,050
Deka	163128	277	\$827,350
Djenne	145316	256	\$863,200
Rural	2859154	2928	\$17,909,325
Serowe	235050	129	\$329,350
Yaounde	123312	217	\$750,350
Zanzibar	137956	235	\$773,700
Total	3843810	4384	\$22,553,325

improvement	QTY	Budget
Diagnose local infrastructure	885	\$405,475
Drill well	210	\$2,494,750
Install 1 taps nearby	147	\$424,000
Install 2 taps nearby	39	\$226,000
Install 3 taps nearby	53	\$465,000
Install 4 taps nearby	50	\$592,000
Install 5 taps nearby	39	\$565,000
Install 6 taps nearby	46	\$804,000
Install 7 taps nearby	44	\$910,000
Install 8 taps nearby	97	\$2,232,000
Install RO filter	1334	\$7,398,300
Install UV and RO filter	1440	\$6,036,800
Total	4384	\$22,553,325