

Yuqin Ying
Max Safo
Samuel Brooks

CMSC 414 Project Manuel


Python Keylogger

Tested on Ubuntu 20.04.2 LTS Linux

To run python script:

```
jying@ubuntu:~/Desktop$ python3 keylogger.py
```

After script is ran, 'log.txt' will be created and all keystrokes will be recorded inside of it:



Press ESC to stop script and quit logging

EVERY TIME ENTER IS PRESSED, A EMAIL IS SEND WITH THE KEYLOGS ATTACHED

Example:

After keylogger is ran:

Went to *Facebook.com* , *pressed enter*

Typed in *username* for Username,

Typed in *password* for Password, *pressed enter*

facebook

Connect with friends and the world
around you on Facebook.

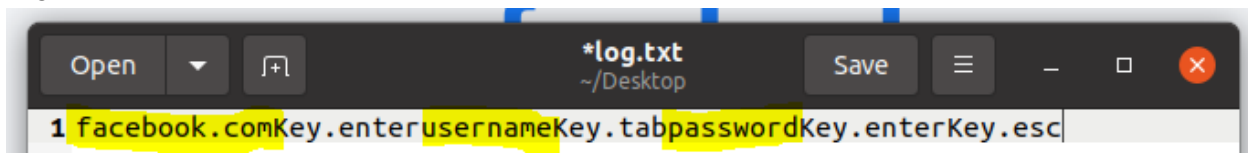


Log In

[Forgot Password?](#)

Create New Account

Log.txt:



Emails sent:

Inbox

All ▾



cmssc414project@gmail.com
▾ 414CMSC keylogger



11:35 PM

cmssc414project@gmail.com
From 414CMSC keylogger



11:35 PM

cmssc414project@gmail.com
From 414CMSC keylogger



11:34 PM

414CMSC keylogger



cmssc414project@gmail.com <cmssc414project@gmail.com>

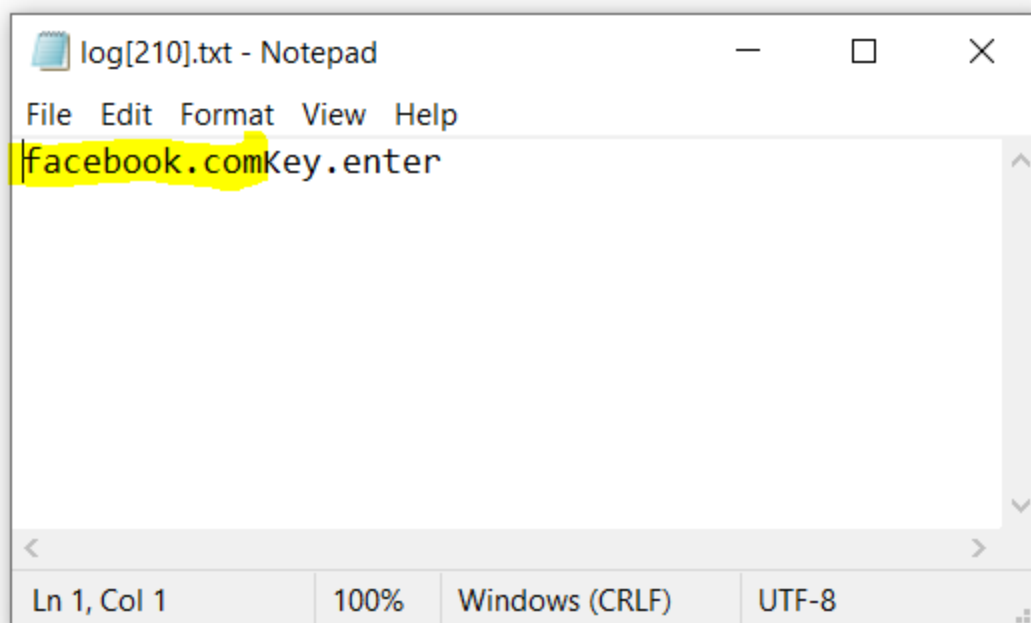
11:34 PM

To: jying6566@gmail.com



log.txt
30 bytes

From 414CMSC keylogger



414CMSC keylogger



cmssc414project@gmail.com <cmssc414project@gmail.com>

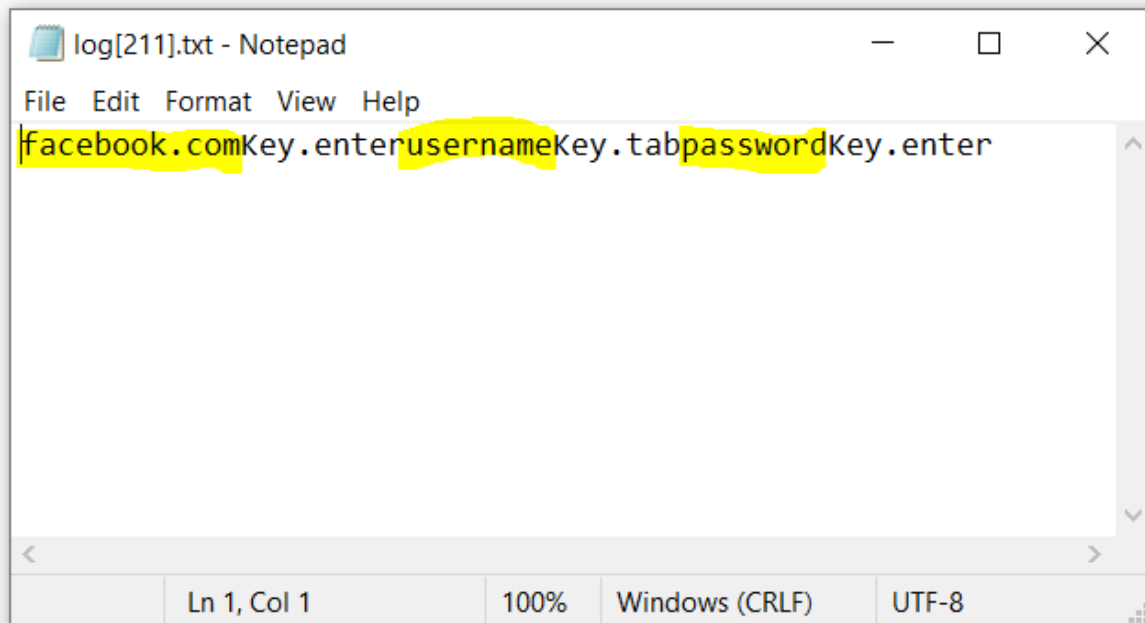
11:35 PM

To: jying6566@gmail.com



log.txt
74 bytes

From 414CMSC keylogger



To change email to send to:

Open *keylogger.py*

Change destination_email

```
#destination_email address
```

```
destination_email= "jying6566@gmail.com"
```