

ROAD ACCIDENT ANALYSIS

Road Surface

All

Weather_Conditions

All

Total CY Casualties

195.7K

-11.9 %

Total CY Accidents

144.4K

-11.7 %

CY Fatal Casualties

2.9K

-33.3 %

CY Serious Casualties

27.0K

-16.2 %

CY Slight Casualties

165.8K

-10.6 %

CASUALTIES BY VEHICLE TYPE



Agricultural
399



Bike
15610



Bus
6573



Car
155804

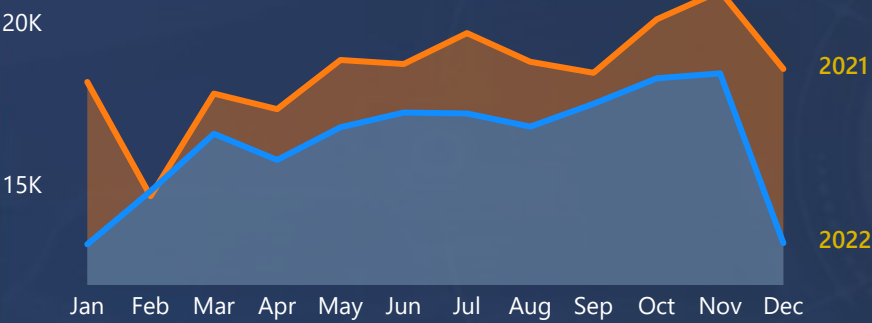


Other
1446

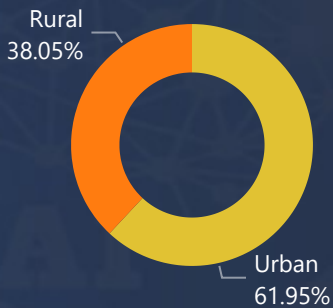


Van
15905

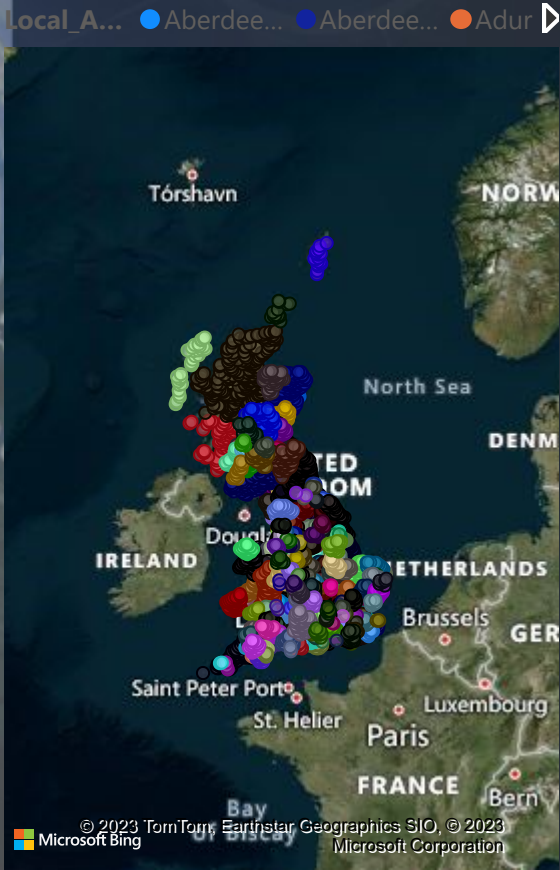
CY Casualties vs PY Casualties Monthly Trend



Casualties by Urban/Rural Area



Casualties by Location



Casualties by Road Type



Casualties by Light Condition

