
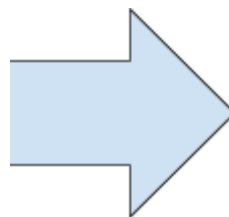




ID-min-crop 6-26-18




Measurements

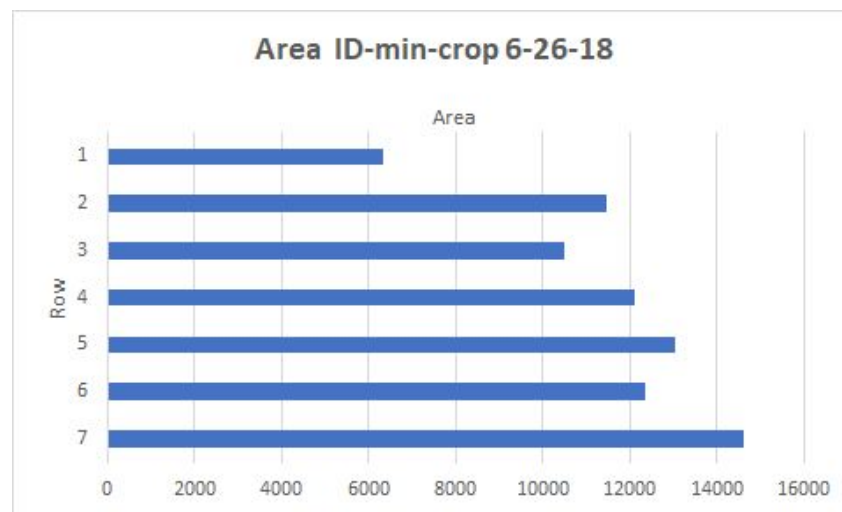

(Objects that touch outer rim are excluded)

NaturalSpots_Intensity_MeanIntensity_CorrectedGray

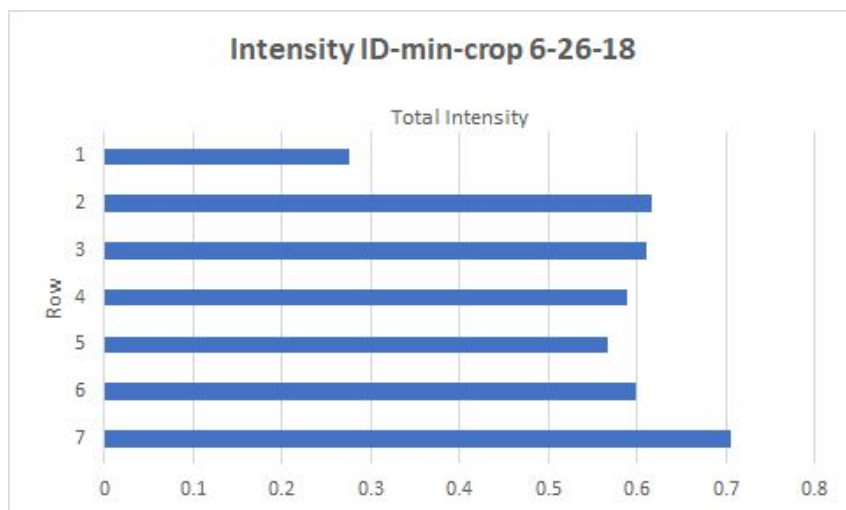


NaturalSpots_AreaShape_Area





Area ID-min-crop 6-26-18						
Spot		2	3	4	5	6
	Row					
	1	0	3113	3224	0	0
	2	2872	2893	2862	1899	920
	3	2611	2526	2486	1672	1190
	4	2854	2640	2577	2697	1318
	5	2455	2391	2543	2109	3554
	6	2797	2638	2627	2506	1792
	7	3145	3156	3094	2162	3059



Intensity ID-min-crop 6-26-18						
Spot		2	3	4	5	6
	Row					
	1	0	0.1374448	0.1379598	0	0
	2	0.1048072	0.1034695	0.0995723	0.1231083	0.1858612
	3	0.1051275	0.1070001	0.1076233	0.117965	0.1724404
	4	0.1064108	0.1099447	0.1016522	0.1010349	0.1699889
	5	0.1035365	0.1083905	0.1080237	0.1093666	0.1377103
	6	0.1079254	0.1107951	0.1068212	0.107857	0.1647433
	7	0.1143106	0.1471598	0.141366	0.144088	0.1585705