

Sales Dashboard

6,226.79M%

Total Sales

1.51M

Total Profit

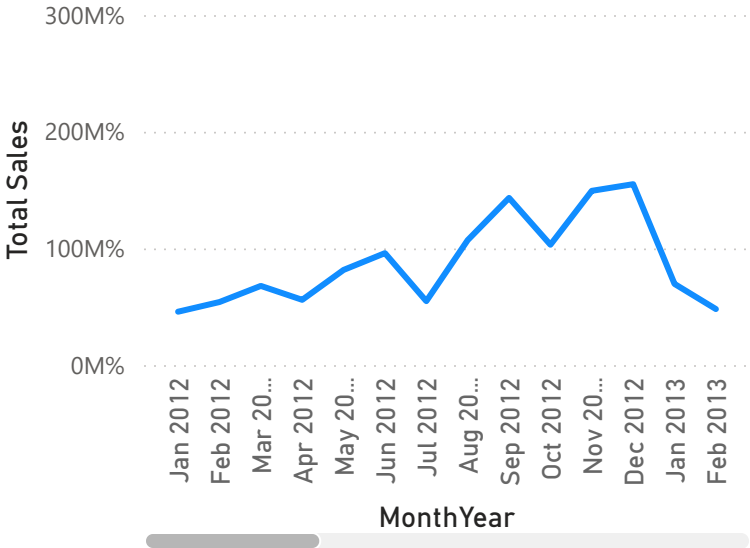
180K

Quantity Sold

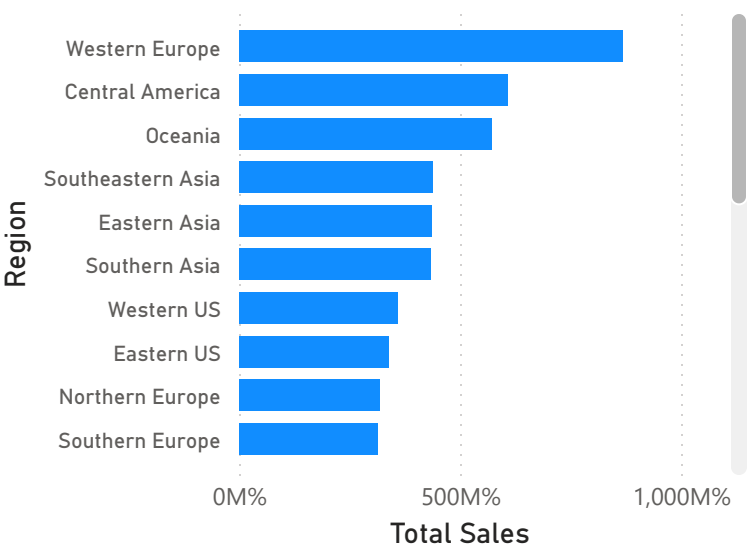
26K

Total Orders

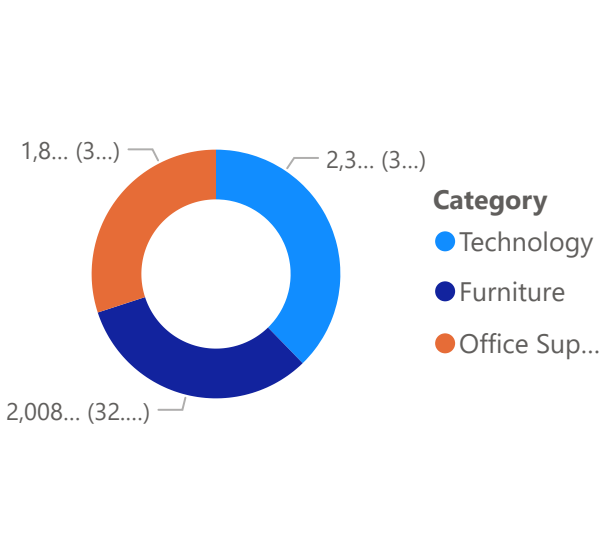
Sales over Time



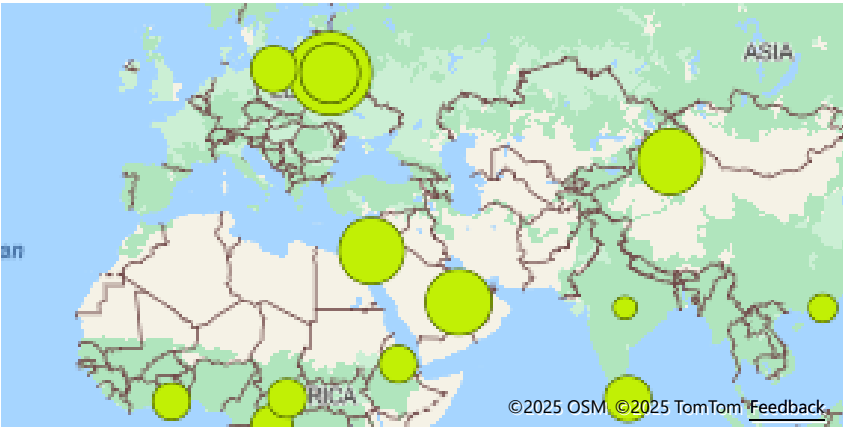
Sales by Region



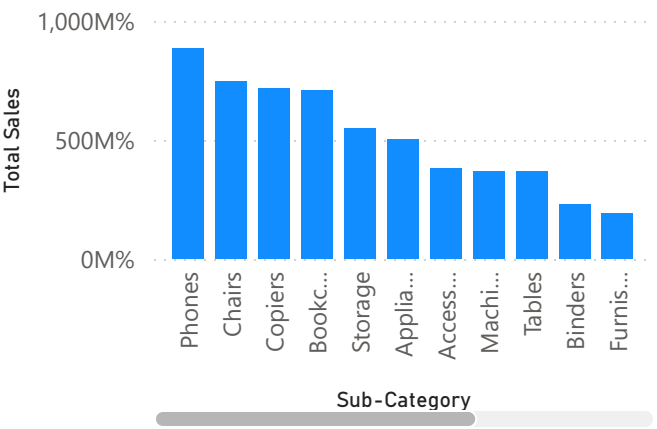
Sales by Category



Sales by State



Sales by Sub-Category



Category	Total Sales
Technology	2,349,369,892.95%
Office Supplies	1,868,758,371.65%
Furniture	2,008,658,251.41%
Total	6,226,786,516.01%

- Region, Category
- ☐ Select all
 - ☒ Canada
 - ☒ Caribbean
 - ☒ Central Africa
 - ☒ Central America
 - ☒ Central Asia
 - ☒ Central US
 - ☒ Eastern Africa
 - ☒ Eastern Asia
 - ☒ Eastern Europe
 - ☒ Eastern US
 - ☒ India
 - ☒ North Africa
 - ☒ Northern Europe
 - ☒ Oceania
 - ☒ South America
 - ☒ Southeastern A...
 - ☒ Southern Africa
 - ☒ Southern Asia
 - ☒ Southern Europe
 - ☒ Southern US