

# Super Store Sales Dashboard

Central

East

South

West

Sales

450K

Quantity

6251

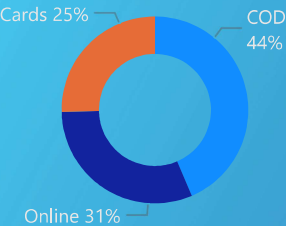
Profit

53K

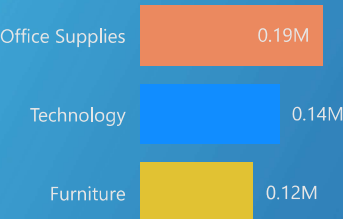
Avg Delivery Day

4

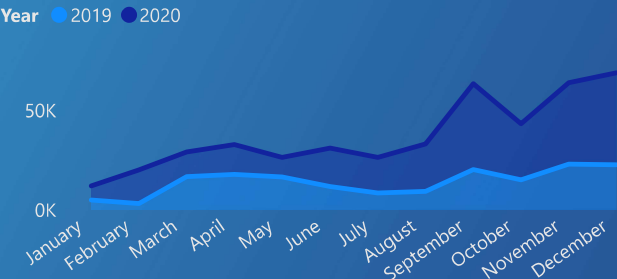
## Sum of Sales by Payment Mode



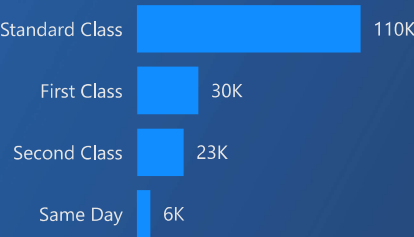
## Sales by Category



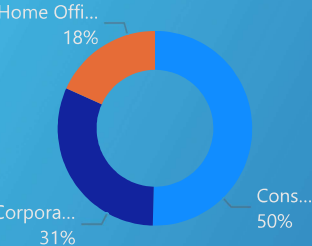
## Monthly Sales By YoY




## Sales by Ship Mode



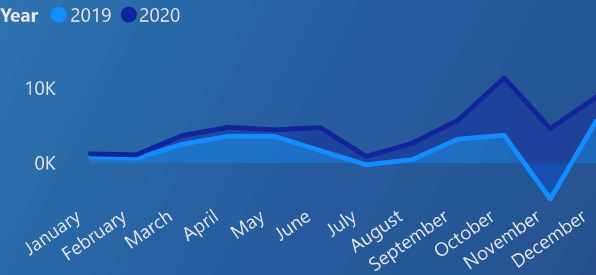
## Sum of Sales by Segment



## Sales by Sub-Category



## Monthly Profit By YoY



## Sum of Sales and Profit by State

