

Phase 5: CI CD Deployment For Spring Boot Application

Developer Details:

Name: Manish Machha

Email: manishmachha@hotmail.com

Date created: 08-05-2022 Program

Name: **CI CD Deployment Spring Boot**

GitHub Repository:

<https://github.com/manishmachha/Phase-5-project>

Program Background :

As the project is in the final stage, management has asked you to automate the integration and deployment of the web application. You are required to set up an environment where the application will be hosted and accessed by users. The source code is supposed to be fetched from a GitHub repository.

Program Features:

- A search form in the home page to allow entry of the ID and Name of the Student
- Based on the details entered, it will show available list of students.
- Once a person selects an item to purchase, they will be redirected to the list of available items.
- In the next page, they are shown the complete list of details in the database in XML and JSON format.

- There will be an admin to manage the Database. And can be able to delete and create the entries using the H2 Database which is in-Memory Database.

The admin will be able to change his password if he wants, he should be able to:

- Manage the entries including categorizing them

Tools used for development :

1. Eclipse IDE
2. H2 Database
3. Apache Tom-Cat 10 server
4. Spring Boot
5. Amazon Web Services (AWS)
6. HTML
7. Apache Maven
8. Putty and EC2 Virtual Machine
9. GitHub

Sprint Table:

SPRINT	WORK DONE	TIME PERIOD	RESULT
1	Spring Boot Application coding	04/05/2022 to 05/05/2022	Done ✓
2	Designed HTML pages	05/05/2022 to 06/05/2022	Done ✓
3	Deploying on AWS - EC2	06/05/2022 to 07/05/22	Done ✓
4	Creating CI CD pipeline	07/05/22 to 08/05/22	Done ✓

Source codes

1.SpringBootDataJPARestApplication.java

```
package com.boot.demo;

import org.springframework.boot.SpringApplication;
import
org.springframework.boot.autoconfigure.SpringBootApplication;
import org.springframework.web.bind.annotation.RestController;

@SpringBootApplication
@RestController
public class SpringBootDataJpaRestApplication {

    public static void main(String[] args) {
        SpringApplication.run(SpringBootDataJpaRestApplication.
class, args);
    }

}
```

2.Home Controller.java

```
package com.boot.demo;

import java.util.List;

import java.util.Optional;

import org.springframework.beans.factory.annotation.Autowired;
import org.springframework.stereotype.Controller;
import org.springframework.web.bind.annotation.DeleteMapping;
import org.springframework.web.bind.annotation.PathVariable;
import org.springframework.web.bind.annotation.PostMapping;
import org.springframework.web.bind.annotation.PutMapping;
import org.springframework.web.bind.annotation.RequestBody;
import org.springframework.web.bind.annotation.RequestMapping;
import org.springframework.web.bind.annotation.RequestParam;
import org.springframework.web.bind.annotation.ResponseBody;
import org.springframework.web.servlet.ModelAndView;

@Controller
public class HomeController {

    @Autowired
    StudentRepo repo;

    @RequestMapping("/")
    public String home() {
        return "home";
    }

    @RequestMapping("/addStudent")
    public String addStudent(Student student) {
        repo.save(student);
        return "home";
    }
}
```

```
@RequestMapping("/getData")
public ModelAndView getData(@RequestParam int id) {
    ModelAndView mv = new ModelAndView("showData");
    Student student = repo.findById(id).orElse(new
Student());
    mv.addObject(student);
    return mv;
}

@RequestMapping("/students")
@ResponseBody
public String students() {
    return repo.findAll().toString();
}

@RequestMapping("/students/{id}")
@ResponseBody
public String studentsByID(@PathVariable("id") int id) {
    return repo.findById(id).toString();
}

@RequestMapping("/studentsList")
@ResponseBody
public List<Student> studentsList() {
    return repo.findAll();
}

@RequestMapping("/studentsIDList/{id}")
@ResponseBody
public Optional<Student>
studentsByIDList(@PathVariable("id") int id) {
    return repo.findById(id);
}
```

```
@PostMapping("/students")
public Student studentsInsert(@RequestBody Student student)
{
    repo.save(student);
    return student;
}

@DeleteMapping("/students/{id}")
public Student studentsDelete(@PathVariable("id") int id) {
    @SuppressWarnings("deprecation")
    Student student=repo.getOne(id);
    repo.delete(student);
    return student;
}

@PutMapping(path="/students", consumes =
{"application/json"})
public Student studentsUpdate(@RequestBody Student student)
{
    repo.save(student);
    return student;
}
}
```

3. Student.java

```
package com.boot.demo;

import javax.persistence.Entity;
import javax.persistence.Id;

@Entity
public class Student {

    @Id
    private int id;
    private String name;

    public int getId() {
        return id;
    }

    public void setId(int id) {
        this.id = id;
    }

    public String getName() {
        return name;
    }

    public void setName(String name) {
        this.name = name;
    }

    @Override
    public String toString() {
        return "Student [id=" + id + ", name=" + name + "]";
    }
}
```

```
}
```

4. StudentRepo.java

```
package com.boot.demo;

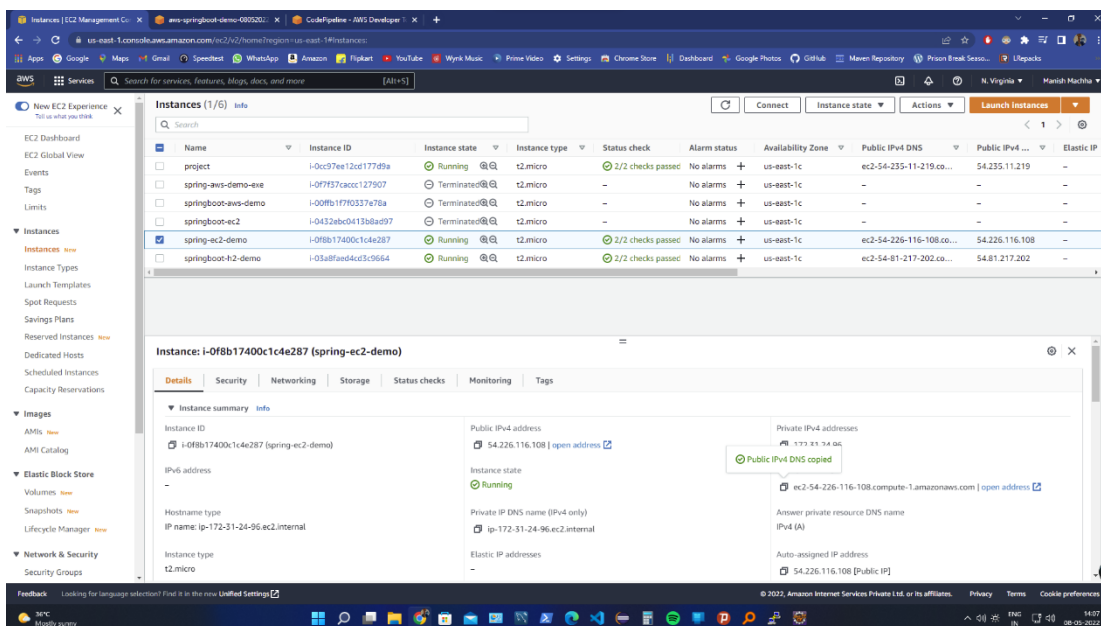
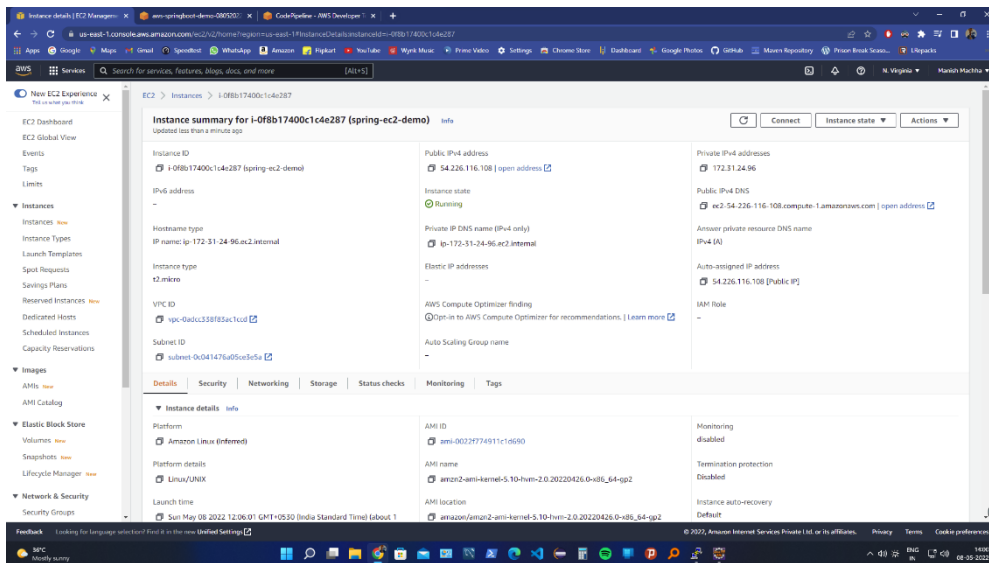
import org.springframework.data.jpa.repository.JpaRepository;

public interface StudentRepo extends JpaRepository<Student,
Integer>{

}
```

SCREENSHOTS

1. EC2 Instance



2. S3 Bucket

The screenshot displays the AWS S3 console interface. The breadcrumb navigation shows the path: Amazon S3 > Buckets > aws-springboot-demo-08052022 > springboot-h2-demo.jar. The main content area is titled 'springboot-h2-demo.jar' and includes tabs for Properties, Permissions, and Versions. The 'Properties' tab is active, showing an 'Object overview' section with the following details:

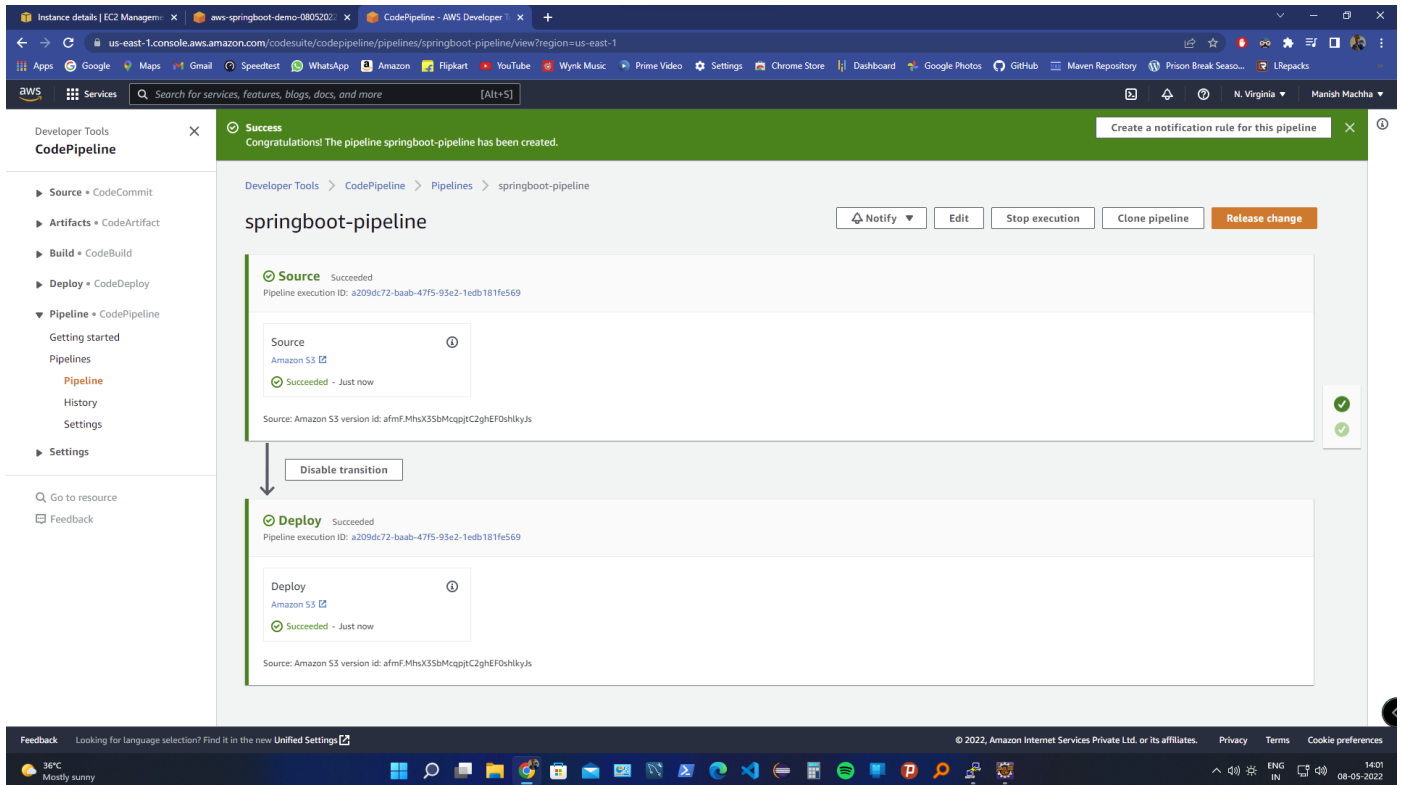
Property	Value
Owner	manishmachha
AWS Region	US East (N. Virginia) us-east-1
Last modified	May 8, 2022, 13:29:07 (UTC+05:30)
Size	43.0 MB
Type	jar
Key	springboot-h2-demo.jar
S3 URI	s3://aws-springboot-demo-08052022/springboot-h2-demo.jar
Amazon Resource Name (ARN)	arn:aws:s3::aws-springboot-demo-08052022/springboot-h2-demo.jar
Entity tag (Etag)	f5e38bd4a7047111bb4f45344649a7c4-3
Object URL	https://aws-springboot-demo-08052022.s3.amazonaws.com/springboot-h2-demo.jar

Below the 'Object overview' section is the 'Object management overview' section, which includes 'Bucket properties' and 'Management configurations'.

The left sidebar shows the 'Amazon S3' navigation menu with options like Buckets, Access Points, Object Lambda Access Points, Multi-Region Access Points, Batch Operations, Access analyzer for S3, Storage Lens, Dashboards, AWS Organizations settings, Feature spotlight, and AWS Marketplace for S3.

The bottom of the screenshot shows the Windows taskbar with the date and time as 08-05-2022, 14:00.

3. CI CD pipeline



4. Application Pages

Spring Boot AWS Demo

ID

Name

ID

jdbc:h2:mem:student

STUDENT

- ID
- NAME

Indexes

INFORMATION_SCHEMA

Users

H2 1.4.200 (2019-10-14)

Run Run Selected Auto complete Clear SQL statement:

select * from STUDENT;

ID	NAME
1	Manish
2	Ashish
3	Scooby

(3 rows, 2 ms)