



TRACKMAN
UNLEASH YOUR POTENTIAL

DAVE BILLINGHAM

09/12/2020

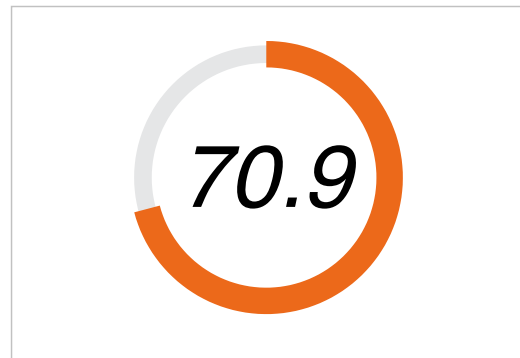
TRACKMAN COMBINE

The TrackMan Combine consists of 60 shots to 10 different targets from 60 yards and up to driver shots.

Combine Info

Player		Date
Dave Billingham		09/12/2020
Age	Hcp	Wind
44	6	-
Mode	Ball	Temp.
Indoor	Premium	-

Combine Score

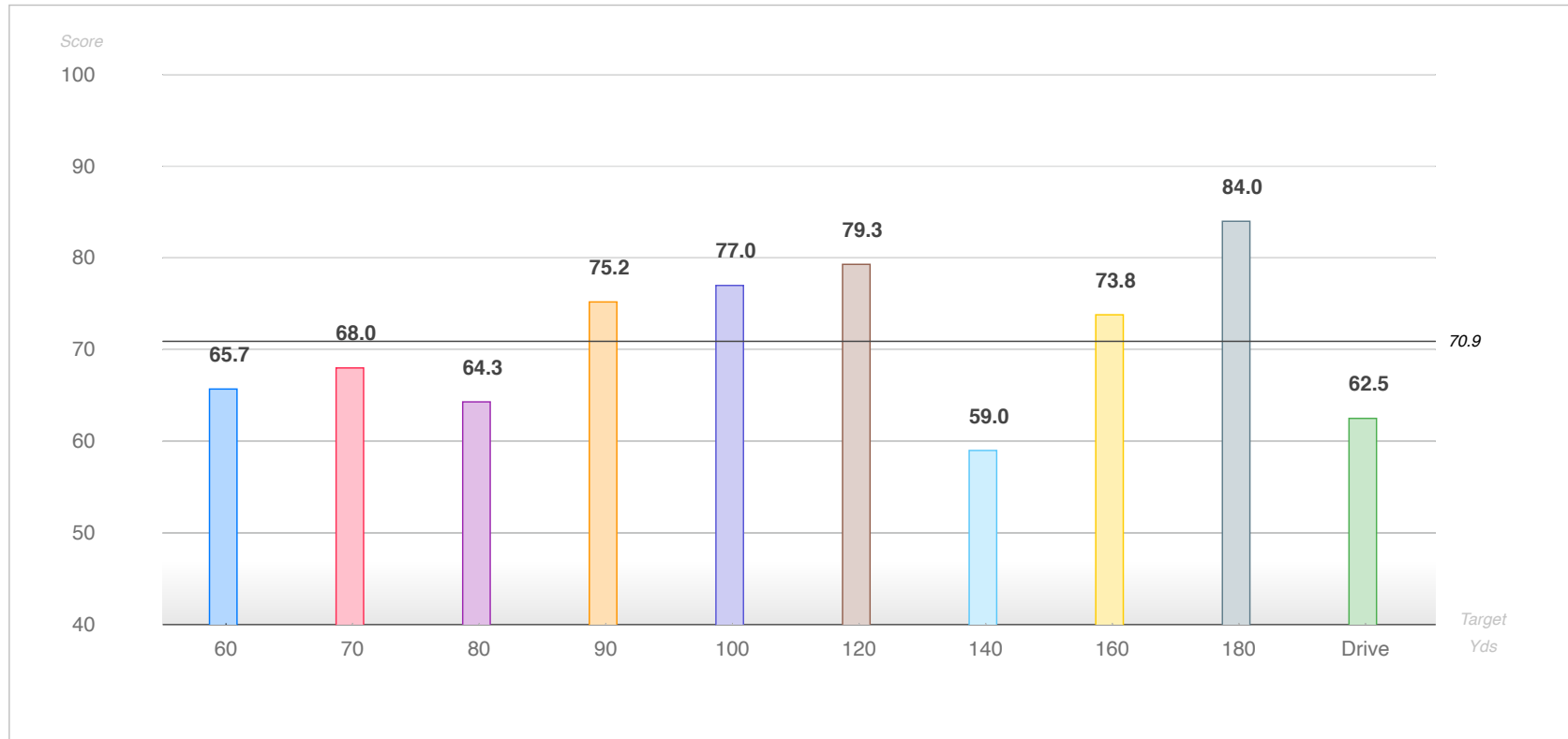


Estimated Handicap

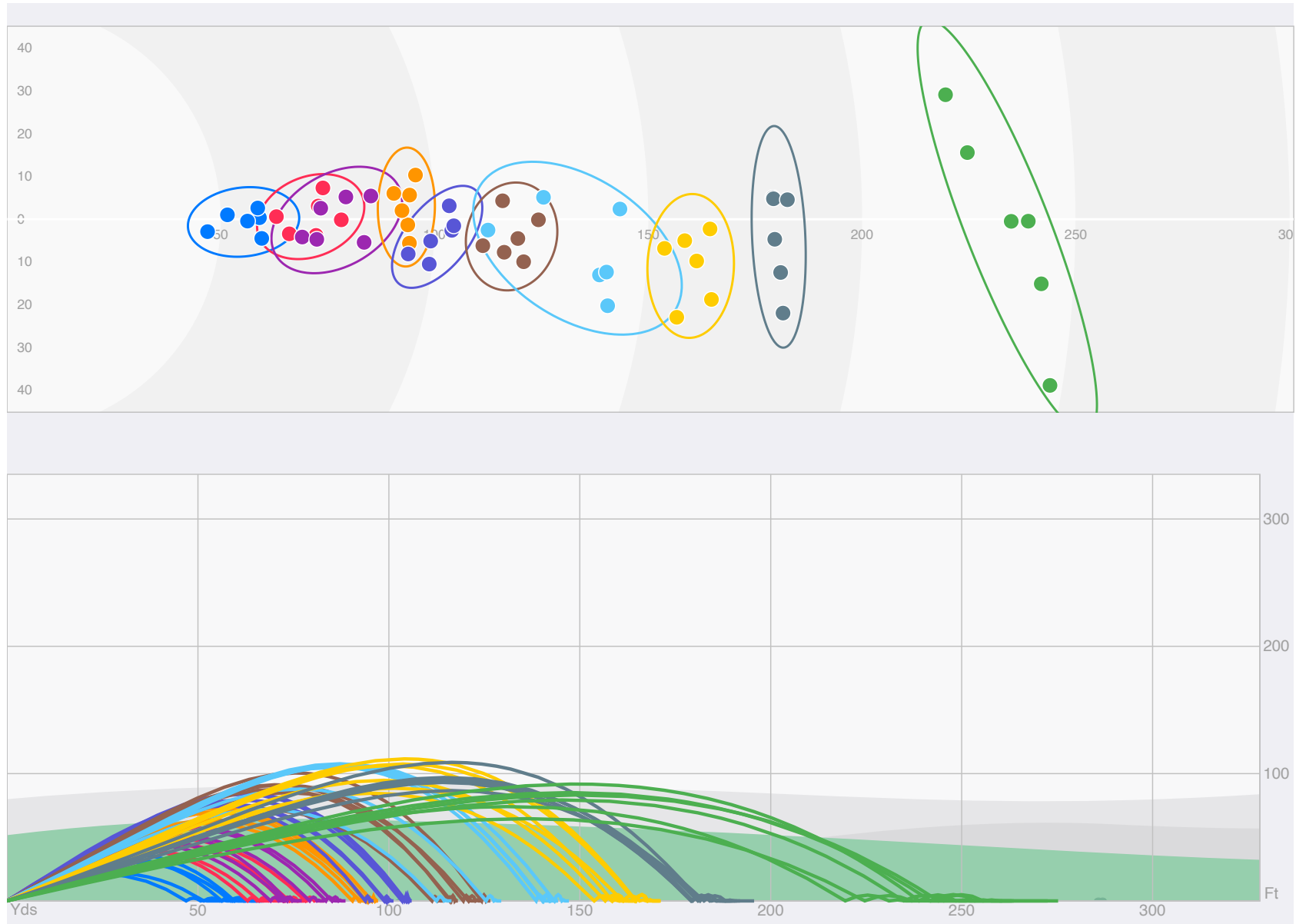
5

Your estimated handicap was calculated according to your test results and based on thousands of test results from other players.

AVERAGE SCORE PER TARGET



DISPERSION & TRAJECTORY



<div> <div>Target</div> <div>Score</div> </div> <div> <div>60_{yds}</div> <div>65.7</div> </div>										
	Score	Club Speed <i>Mph</i>	Ball Speed <i>Mph</i>	Spin Rate <i>Rpm</i>	Attack Ang. <i>Deg</i>	Carry <i>Yds</i>	Total <i>Yds</i>	Side <i>Ft</i>	From Pin <i>Ft</i>	Target <i>Yds</i>
1.	98.0	50.6	58.1	6290	-3.8	59.0	67.3	1.1L	3.1	60.0
2.	12.0	49.6	51.7	5830	-4.2	47.0	56.8	8.7R	40.2	60.0
3.	74.0	50.4	58.0	6630	-2.4	59.7	65.7	13.5R	13.5	60.0
4.	79.0	48.3	55.8	6080	-	56.3	63.1	1.3R	11.3	60.0
5.	85.0	49.3	57.6	6100	-2.4	58.7	66.7	7.9L	8.9	60.0
6.	46.0	49.3	54.8	5660	-4.0	51.6	62.7	3.1L	25.5	60.0
Average	65.7	49.6	56.0	6098	-3.4	55.4	63.7	1.9R	17.1	60.0
Consistency	28.7	0.8	2.3	312	0.8	4.6	3.5	2.2	12.4	0.0

<div> <div>Target</div> <div>Score</div> </div> <div> <div>70_{yds}</div> <div>68.0</div> </div>										
	Score	Club Speed <i>Mph</i>	Ball Speed <i>Mph</i>	Spin Rate <i>Rpm</i>	Attack Ang. <i>Deg</i>	Carry <i>Yds</i>	Total <i>Yds</i>	Side <i>Ft</i>	From Pin <i>Ft</i>	Target <i>Yds</i>
1.	79.0	59.3	65.8	7640	-1.8	72.4	76.7	11.3R	13.2	70.0
2.	56.0	59.4	69.2	7530	-2.8	78.2	83.0	0.4R	24.6	70.0
3.	74.0	54.4	61.9	7050	-2.8	66.1	71.8	10.2R	15.7	70.0
4.	63.0	52.8	60.0	6800	-0.8	63.0	68.4	1.8L	21.0	70.0
5.	56.0	58.1	66.9	7490	-2.4	74.2	79.2	22.0L	24.9	70.0
6.	80.0	56.7	65.9	7300	-2.8	72.9	78.0	9.2L	12.5	70.0
Average	68.0	56.8	64.9	7302	-2.2	71.1	76.2	1.8L	18.6	70.0
Consistency	10.1	2.5	3.1	294	0.7	5.1	4.8	3.5	5.1	0.0

<div> <div>Target</div> <div>Score</div> </div> <div> <div>80_{yds}</div> <div>64.3</div> </div>										
	Score	Club Speed <i>Mph</i>	Ball Speed <i>Mph</i>	Spin Rate <i>Rpm</i>	Attack Ang. <i>Deg</i>	Carry <i>Yds</i>	Total <i>Yds</i>	Side <i>Ft</i>	From Pin <i>Ft</i>	Target <i>Yds</i>
1.	71.0	62.3	72.7	7970	-2.6	83.7	87.2	16.2R	19.4	80.0
2.	44.0	57.1	63.8	7610	-4.3	69.2	73.7	12.5R	35.1	80.0
3.	59.0	58.0	65.8	7420	-2.0	72.6	77.3	14.1R	26.7	80.0
4.	66.0	62.1	73.6	7930	-2.6	85.3	88.8	16.3L	22.4	80.0
5.	78.0	61.1	70.1	7930	-2.8	79.4	83.5	15.6L	15.8	80.0
6.	68.0	60.0	66.7	8010	-1.0	73.4	76.2	7.7L	21.3	80.0
Average	64.3	60.1	68.8	7812	-2.6	77.3	81.1	0.5R	23.4	80.0
Consistency	10.7	2.0	3.6	219	1.0	5.9	5.7	4.3	6.2	0.0

<div> <div>Target</div> <div>Score</div> </div> <div> <div>90_{yds}</div> <div>75.2</div> </div>										
	Score	Club Speed <i>Mph</i>	Ball Speed <i>Mph</i>	Spin Rate <i>Rpm</i>	Attack Ang. <i>Deg</i>	Carry <i>Yds</i>	Total <i>Yds</i>	Side <i>Ft</i>	From Pin <i>Ft</i>	Target <i>Yds</i>
1.	87.0	70.1	79.6	8970	-2.0	93.7	95.1	4.0R	11.9	90.0
2.	73.0	69.7	80.2	8890	-2.1	94.3	95.4	16.8R	20.9	90.0
3.	91.0	67.3	78.3	8500	-2.4	92.4	95.0	6.0L	9.4	90.0
4.	77.0	67.1	76.9	8130	-1.9	90.7	94.0	18.1L	18.2	90.0
5.	72.0	68.8	79.4	8660	-3.8	94.3	96.9	16.9L	21.1	90.0
6.	51.0	69.8	81.0	8850	-2.0	96.1	97.7	31.0L	35.2	90.0
Average	75.2	68.8	79.2	8667	-2.4	93.6	95.7	8.5L	19.4	90.0
Consistency	12.9	1.2	1.3	286	0.7	1.7	1.3	4.8	8.3	0.0

<div> <div>Target</div> <div>Score</div> </div> <div> 100_{yds} 77.0 </div>										
	Score	Club Speed <i>Mph</i>	Ball Speed <i>Mph</i>	Spin Rate <i>Rpm</i>	Attack Ang. <i>Deg</i>	Carry <i>Yds</i>	Total <i>Yds</i>	Side <i>Ft</i>	From Pin <i>Ft</i>	Target <i>Yds</i>
1.	61.0	72.1	82.5	7900	-	99.3	101.8	31.5R	31.7	100.0
2.	83.0	72.2	83.3	9020	-1.8	99.2	100.2	15.3R	15.6	100.0
3.	62.0	72.3	79.8	7710	-	94.2	96.3	24.4R	30.6	100.0
4.	86.0	74.0	86.1	9190	-2.2	103.5	104.2	9.4L	14.0	100.0
5.	85.0	75.0	86.1	8090	-	104.1	105.6	7.8R	14.4	100.0
6.	85.0	76.1	86.5	8110	-	104.5	106.0	4.6R	14.3	100.0
Average	77.0	73.6	84.0	8337	-2.0	100.8	102.4	12.4R	20.1	100.0
Consistency	11.0	1.5	2.4	561	0.2	3.7	3.4	4.1	7.8	0.0

<div> <div>Target</div> <div>Score</div> </div> <div>120_{yds} 79.3</div>										
	Score	Club Speed	Ball Speed	Spin Rate	Attack Ang.	Carry	Total	Side	From Pin	Target
		<i>Mph</i>	<i>Mph</i>	<i>Rpm</i>	<i>Deg</i>	<i>Yds</i>	<i>Yds</i>	<i>Ft</i>	<i>Ft</i>	<i>Yds</i>
1.	70.0	74.6	94.8	7460	-3.4	121.2	124.9	29.8R	29.9	120.0
2.	68.0	76.1	89.6	8620	-4.4	111.5	114.5	18.6R	32.0	120.0
3.	75.0	74.6	93.5	8340	-3.0	116.5	118.3	23.2R	25.7	120.0
4.	89.0	75.8	94.4	7400	-0.8	119.6	122.5	13.5R	13.6	120.0
5.	84.0	77.9	94.1	8920	-1.6	116.0	116.6	12.9L	17.8	120.0
6.	90.0	77.0	98.0	7390	-1.2	124.3	126.6	0.4R	12.9	120.0
Average	79.3	76.0	94.1	8022	-2.4	118.2	120.6	12.1R	22.0	120.0
Consistency	8.8	1.2	2.4	628	1.3	4.1	4.4	4.4	7.6	0.0

<div> <div>Target</div> <div>Score</div> </div> <div>140_{yds} 59.0</div>										
	Score	Club Speed <i>Mph</i>	Ball Speed <i>Mph</i>	Spin Rate <i>Rpm</i>	Attack Ang. <i>Deg</i>	Carry <i>Yds</i>	Total <i>Yds</i>	Side <i>Ft</i>	From Pin <i>Ft</i>	Target <i>Yds</i>
1.	45.0	80.4	106.7	6700	-1.4	141.9	145.8	60.7R	60.7	140.0
2.	23.0	80.3	89.8	8000	0.0	112.5	116.4	7.6R	82.8	140.0
3.	66.0	80.3	105.7	6950	-1.8	139.2	142.6	39.1R	39.4	140.0
4.	68.0	79.7	106.1	6620	-0.4	140.8	144.5	37.1R	37.1	140.0
5.	93.0	80.0	107.7	6750	-1.8	143.4	147.2	7.2L	12.4	140.0
6.	59.0	81.2	97.2	7240	-0.5	125.6	129.5	15.4L	46.2	140.0
Average	59.0	80.3	102.2	7043	-1.0	133.9	137.7	20.3R	46.4	140.0
Consistency	21.5	0.4	6.5	474	0.7	11.2	11.1	8.3	21.7	0.0

<div>Target Score</div> <div>160_{yds} 73.8</div>										
	Score	Club Speed <i>Mph</i>	Ball Speed <i>Mph</i>	Spin Rate <i>Rpm</i>	Attack Ang. <i>Deg</i>	Carry <i>Yds</i>	Total <i>Yds</i>	Side <i>Ft</i>	From Pin <i>Ft</i>	Target <i>Yds</i>
1.	45.0	83.2	112.0	5540	-0.2	158.3	166.5	68.8R	69.5	160.0
2.	81.0	83.5	108.4	5120	1.0	153.9	164.2	20.5R	27.7	160.0
3.	55.0	83.7	117.7	5750	0.0	165.8	172.2	56.3R	58.1	160.0
4.	79.0	82.3	113.4	5380	-1.4	161.6	171.1	29.3R	29.6	160.0
5.	92.0	83.6	116.5	5730	-0.2	164.4	171.2	6.8R	15.0	160.0
6.	91.0	83.5	113.8	5910	0.0	158.6	164.8	15.0R	15.7	160.0
Average	73.8	83.3	113.6	5572	-0.1	160.5	168.3	32.8R	35.9	160.0
Consistency	17.7	0.5	3.0	262	0.7	4.0	3.3	6.8	20.7	0.0

<div> <div>Target</div> <div>Score</div> </div> <div>180_{yds} 84.0</div>										
	Score	Club Speed	Ball Speed	Spin Rate	Attack Ang.	Carry	Total	Side	From Pin	Target
		<i>Mph</i>	<i>Mph</i>	<i>Rpm</i>	<i>Deg</i>	<i>Yds</i>	<i>Yds</i>	<i>Ft</i>	<i>Ft</i>	<i>Yds</i>
1.	76.0	84.0	122.7	4820	-0.8	181.4	192.4	37.4R	37.5	180.0
2.	94.0	84.2	122.9	5140	-1.8	179.6	189.6	14.1R	14.1	180.0
3.	93.0	84.3	122.2	4980	-1.4	179.2	190.1	15.1L	15.4	180.0
4.	54.0	85.5	124.4	5010	0.6	182.8	192.0	65.9R	66.0	180.0
5.	94.0	83.8	120.6	4530	1.0	179.3	191.2	14.4L	14.5	180.0
6.	93.0	84.1	122.8	4550	-1.0	182.6	195.8	13.7L	15.7	180.0
Average	84.0	84.3	122.6	4838	-0.6	180.8	191.9	12.4R	27.2	180.0
Consistency	14.9	0.5	1.1	231	1.0	1.5	2.0	9.3	19.2	0.0

<div>Target</div> <div>Score</div> <div>Drive 62.5</div>										
	Score	Club Speed <i>Mph</i>	Ball Speed <i>Mph</i>	Spin Rate <i>Rpm</i>	Attack Ang. <i>Deg</i>	Carry <i>Yds</i>	Total <i>Yds</i>	Side <i>Ft</i>	From Pin <i>Ft</i>	Target <i>Yds</i>
1.	30.0	98.3	147.5	1850	4.2	247.0	278.7	116.6R	-	-
2.	91.0	98.0	143.7	2430	5.2	238.9	263.7	1.4R	-	-
3.	91.0	97.2	143.1	2330	3.6	234.9	263.3	1.5R	-	-
4.	75.0	97.0	144.7	1850	4.0	242.4	273.1	45.3R	-	-
5.	32.0	95.7	138.9	1900	4.2	221.4	254.3	87.4L	-	-
6.	56.0	96.7	143.4	1910	4.2	225.2	261.7	46.8L	-	-
Average	62.5	97.2	143.5	2045	4.2	235.0	265.8	5.1R	-	-
Consistency	25.2	0.8	2.6	240	0.5	9.1	7.9	19.8	-	-