

Credit Card Transaction Report

Revenue	Interest Earned	Total Transaction Amount	Total number of transaction	Average Transaction Amount
10.98M	7.98M	46M	667K	63.19
Total Customers		Annual fee	Average Utilization Ratio	
10K		3M	0.27	

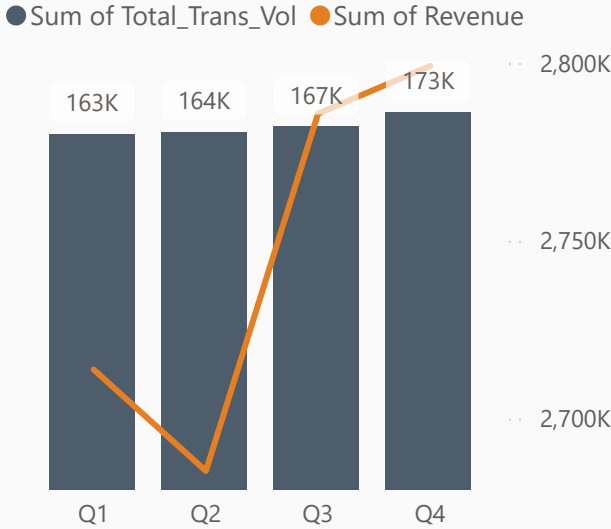
Blue	Platinum
Gold	Silver

Income Group

high	low	medium
------	-----	--------

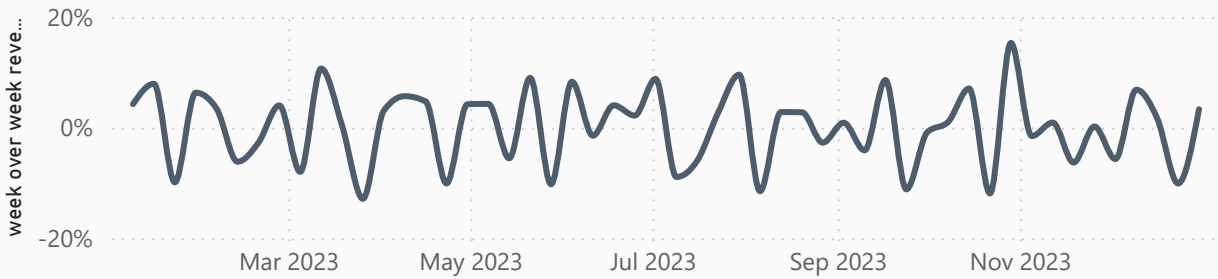
Female	Male
--------	------

Quarterly Performance

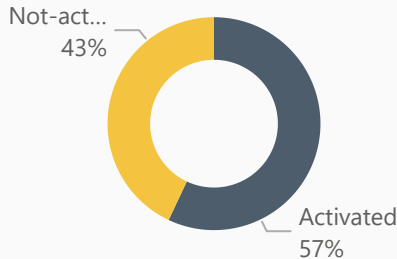


01-01-2023 31-12-2023

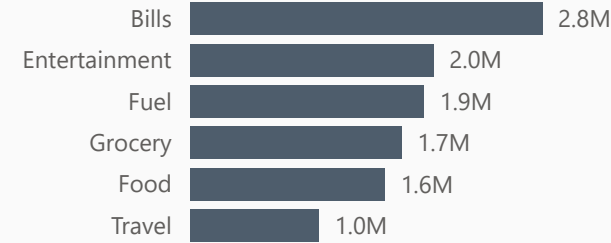
Change in Revenue % week by week




Early Activation (30D) status



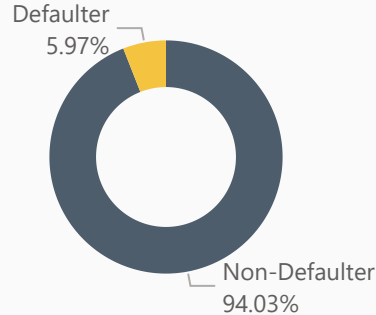
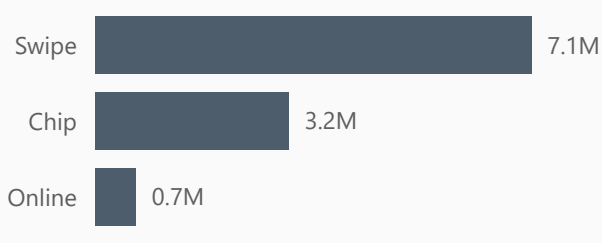
Revenue by Expense Type



Revenue by Card_Category



Revenue by Use Chip



Credit Card Customer Report

Total Customers Total number of transaction

10K

667K

Revenue

Interest Earned

Total Transaction Amount

Average Satisfaction

Average Age of Customer

10.98M

7.98M

46M


3.19

46.27

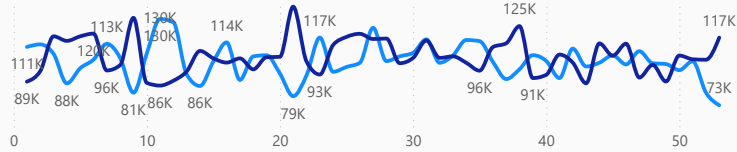
Blue	Gold
Platinum	Silver

<div>Personal_loan</div> <div>Customers</div> <div>yes1310</div> <div>no8983</div>	<div>House_Owner</div> <div>Customers</div> <div>yes4799</div> <div>no5494</div>	<div>Week number</div> <div>Cur. week revenue</div> <div>Pre. week revenue</div> <div>Change %</div> <div>11,99,862.32</div> <div>22,08,349.811,99,862.324.2%</div> <div>32,24,882.802,08,349.817.9%</div> <div>42,02,684.272,24,882.80-9.9%</div> <div>52,15,499.972,02,684.276.3%</div> <div>62,22,878.132,15,499.973.4%</div> <div>72,09,153.392,22,878.13-6.2%</div> <div>82,03,451.292,09,153.39-2.7%</div>
<div>Car_Owner</div> <div>Customers</div> <div>no6155</div> <div>yes4138</div>	<div>Marital_Status</div> <div>Customers</div> <div>Married5218</div> <div>Single4310</div> <div>Unknown765</div>	

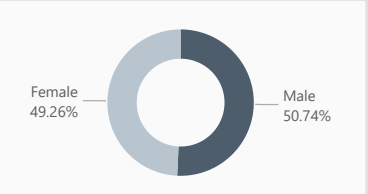
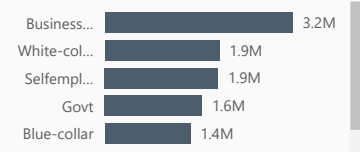
Revenue by Income Group



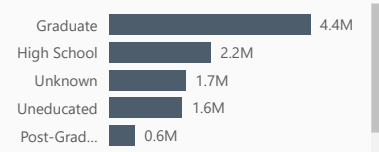
Revenue week by week



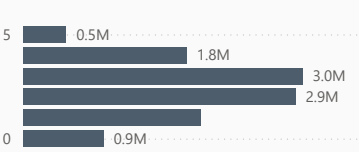
Revenue by Customer_Job



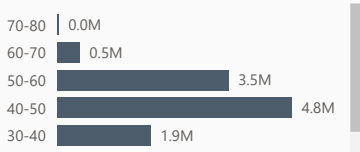
Revenue by Education_Level



Dependents per Customer



Revenue by Age Group



Revenue by top 6 states

