

# GUPTA ECOMMERCE SALES DASHBOARD

438K

Sum of Amount

37K

Sum of Profit


5615

Sum of Quantity

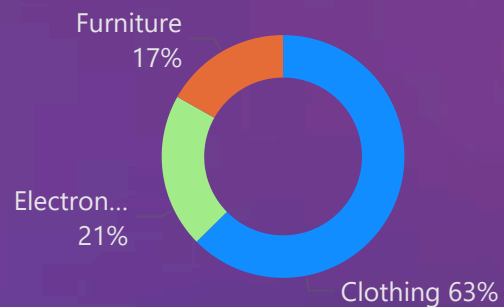
121K

Sum of AOV

Sum of Amount by State



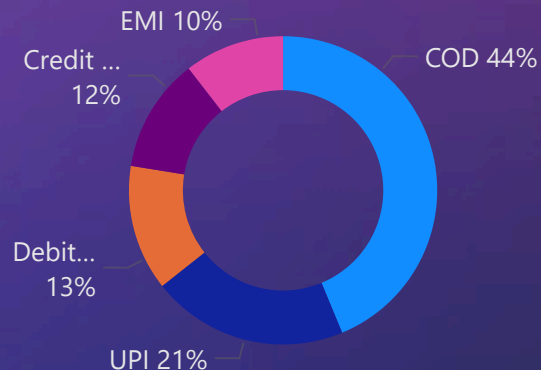
Sum of Quantity by Category



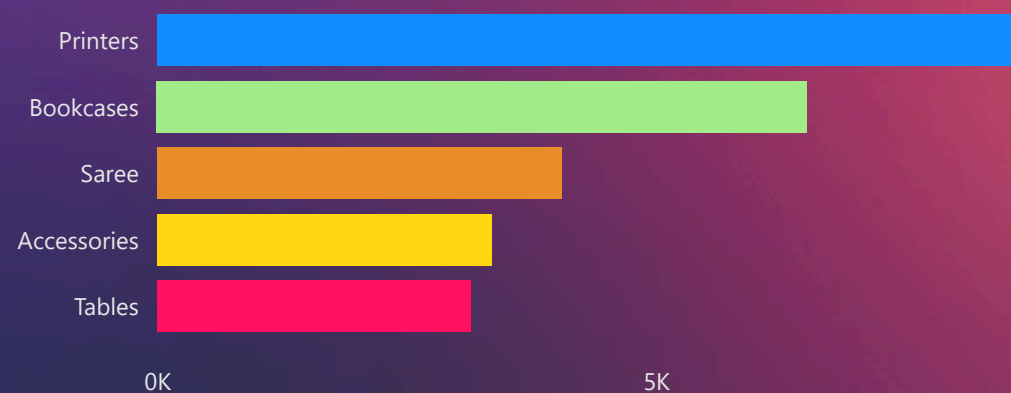
Sum of Amount by CustomerName



Sum of Quantity by PaymentMode



Sum of Profit by Sub-Category



Qtr 1

Qtr 2

Qtr 3

Qtr 4

All



Profit by Month

