

# CREDIT CARD TRANSACTION REPORT

55M

Sum of Revenue

45M

Sum of Total\_Trans...

7.84M

Sum of Interest\_Ea...

656K

Sum of Total\_Trans...

Card_Category	Sum of Revenue	Sum of Total_Trans_Amt	Sum of Interest_Earned
Blue	46139398	36957875	64,95,887.74
Silver	5586332	4586746	8,12,081.28
Gold	2454072	2024078	3,73,784.16
Platinum	1135608	953314	1,61,629.05
Total	55315410	44522013	78,43,382.23

Q2

Q3

Q1

Q4

Week\_Start\_...

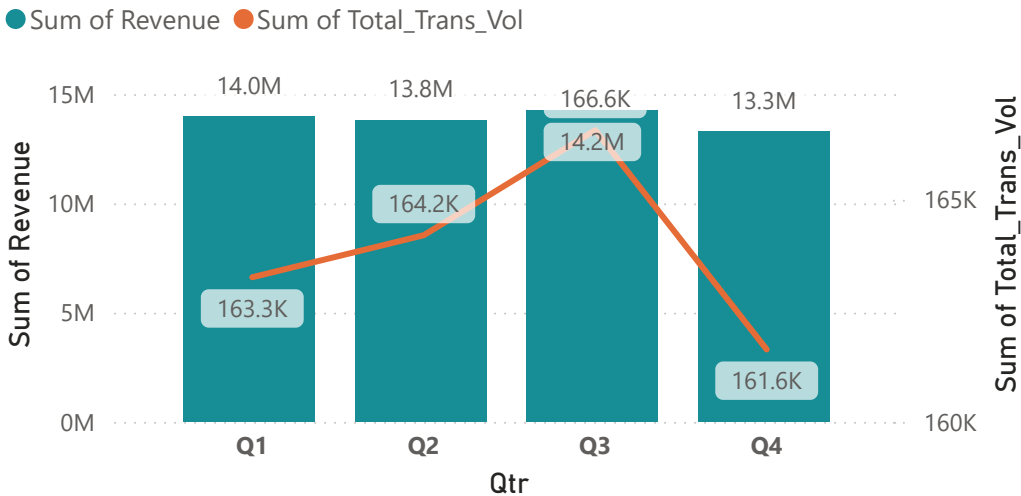
All

Blue

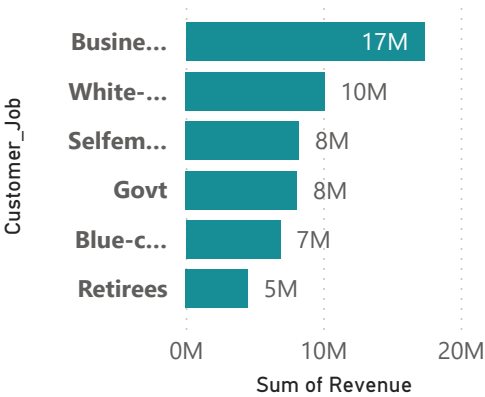
F

M

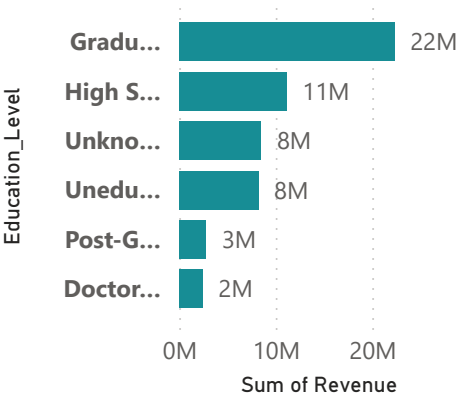
Sum of Revenue and Sum of Total\_Trans\_Vol by Qtr



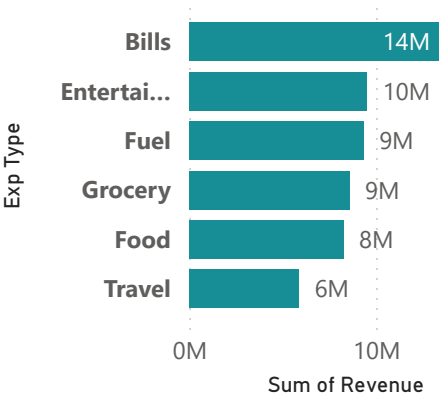
Revenue by type pf job



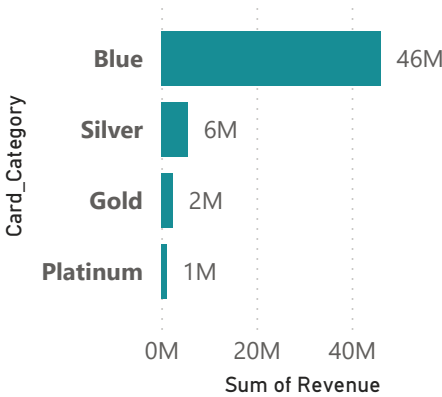
Revenue by education Type



Revenue by Exp Type



Revenue by card category



Revenue by use chip

