

# HR ANALYTICS DASHBOARD

Human...

Life Sciences

Marketing

Medical

Other

Overall Employees

1480

Attrition

238

Attrition Rate

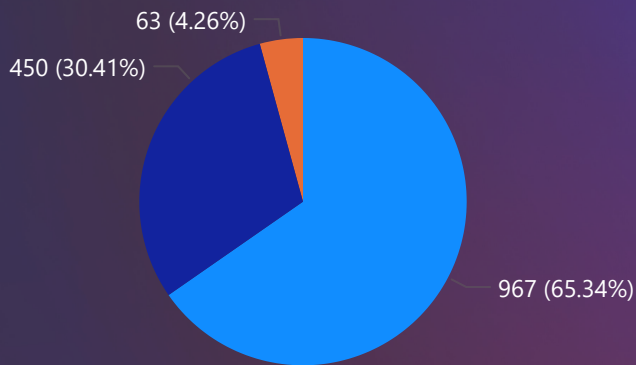
6.25%

Active Employees

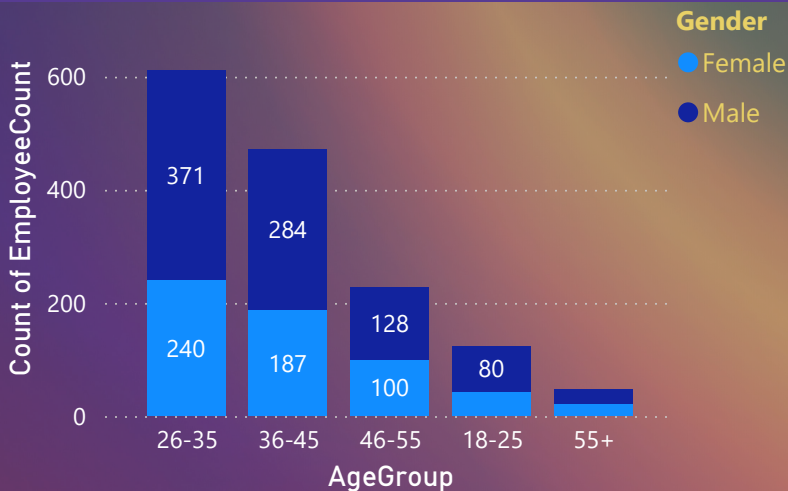
15

Department Wise Attrition

Department ● Research & Develop... ● Sales ● Human Resources



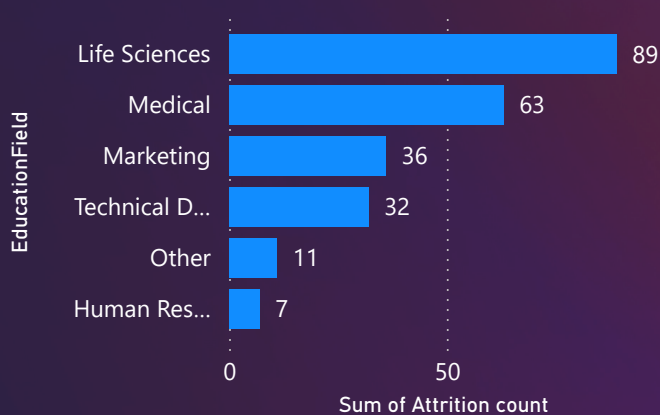
Number of Employees (Age Group)



Job Satisfaction Level

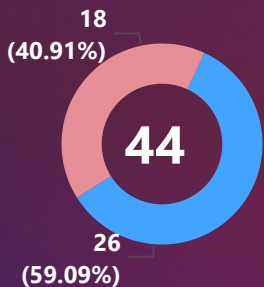
JobRole	1	2	3	4	Total
Human Resources	10	16	13	13	52
Research Director	15	16	27	22	80
Sales Representative	12	21	28	23	84
Manager	21	21	27	33	102
Healthcare Representative	27	19	43	43	132
Manufacturing Director	27	33	49	38	147
Laboratory Technician	56	48	76	81	261
Research Scientist	55	53	90	95	293
Sales Executive	70	55	91	113	329

Attrition count by EducationField

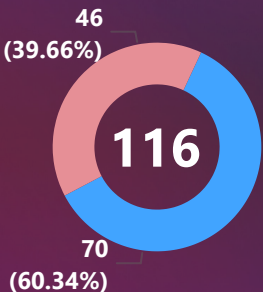


Attrition Rate by Gender for Different Age group

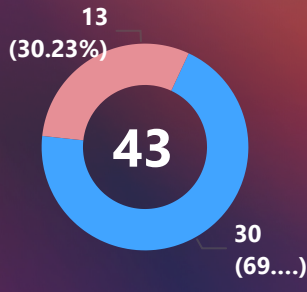
Under 25



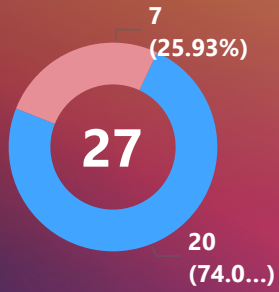
Between 18-25



Between 36-45



Between 46-55



Above 55

