

WORK REPORT

INCREMENT & BONUS-<http://13.50.232.185:8052/>

The screenshot shows a web application interface for calculating salary increments and bonuses. The browser address bar shows the URL <http://13.50.232.185:8052/>. The page title is "INCREMENT & BONUS".

Employee Details :
Senior Software Engineer

Name :
KUNCHALA VENKATESH

Employee-Id :
ATS0143

Base Salary (\$) :

Performance Rating (1-5) :

Code Quality Score (1-5) :

Annual Increment

Base Increment :	8.0%
Performance Bonus :	3.0%
Skills Bonus :	5.0%
Total Increment :	17.5%

New Salary : \$1,17,50,00,00,00,00,000

Annual Bonus

Base Bonus:	\$12,00,00,00,00,00,000
Performance Multiplier:	1.50x
Total Bonus:	\$18,00,00,00,00,00,000

Technical Skills

The Base salary(\$) field takes an excessive number of zeros(0000000000000000).
There is no validation to restrict input length.
Implement input validation to restrict salary input to a maximum of a reasonable limit.

INCREMENT & BONUS

Employee Details :
Senior Software Engineer

Name :
KUNCHALA VENKATESH

Employee-Id :
ATS0143

Base Salary (\$) :
100000

Performance Rating (1-5) :
100000000

Code Quality Score (1-5) :
10000000

Annual Increment

Base Increment :	8.0%
Performance Bonus :	199999994.0%
Skills Bonus :	5.0%
Total Increment :	215000002.5%

New Salary : \$2,15,00,01,02,500

Annual Bonus

Base Bonus:	\$12,000
Performance Multiplier:	33333333.33x
Total Bonus:	\$4,00,00,00,00,000

Technical Skills

Performance rating should be 1-5 but it takes out of the range.

Code Quality Source also the same.

Fix incorrect calculations.

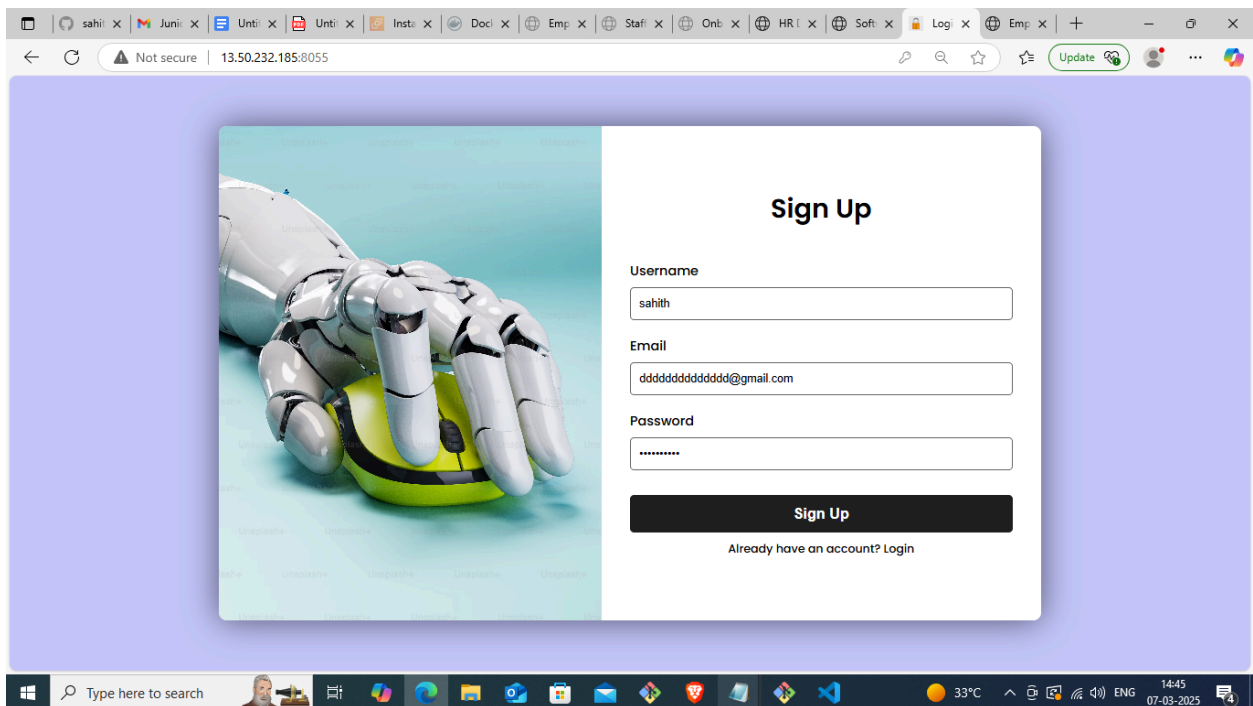
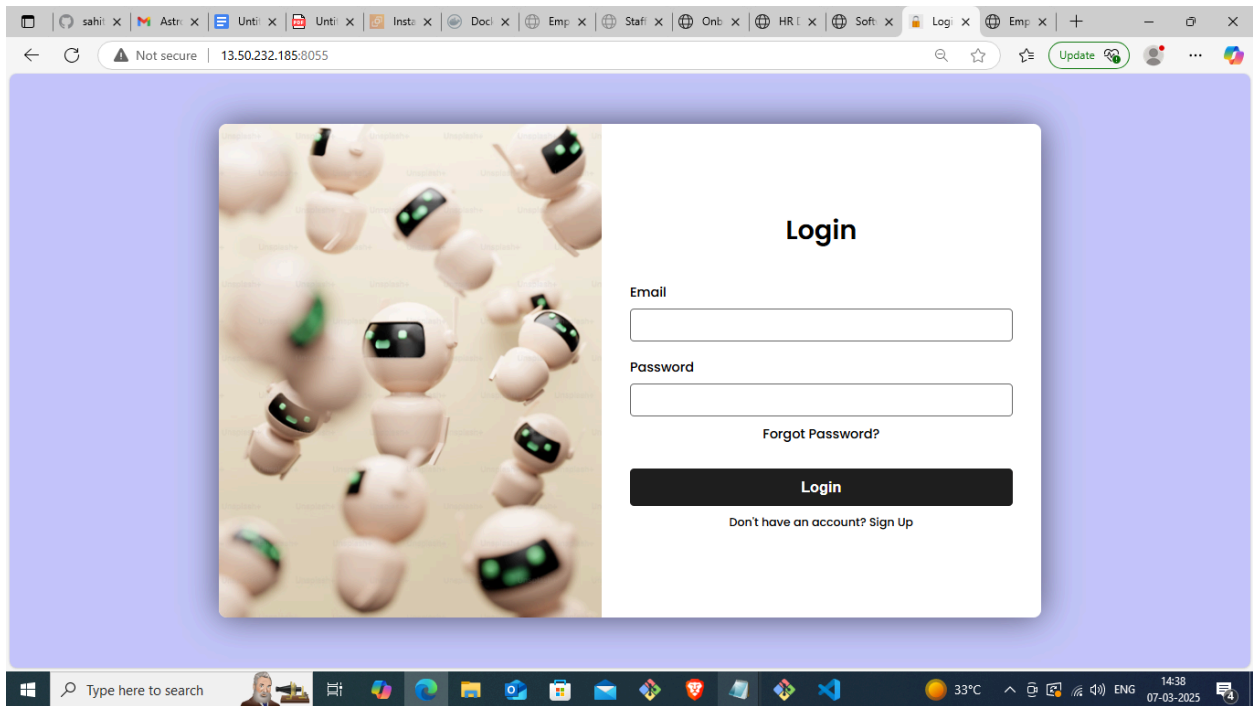
Use correct number formatting to avoid incorrect commas.

Ensure correct number formatting for salaries and bonuses.

Enforce data type checks to prevent incorrect calculations.

Improve the layout like a professional look.

LOGIN-PAGE-<http://13.50.232.185:8055/>



No Password Confirmation Field:

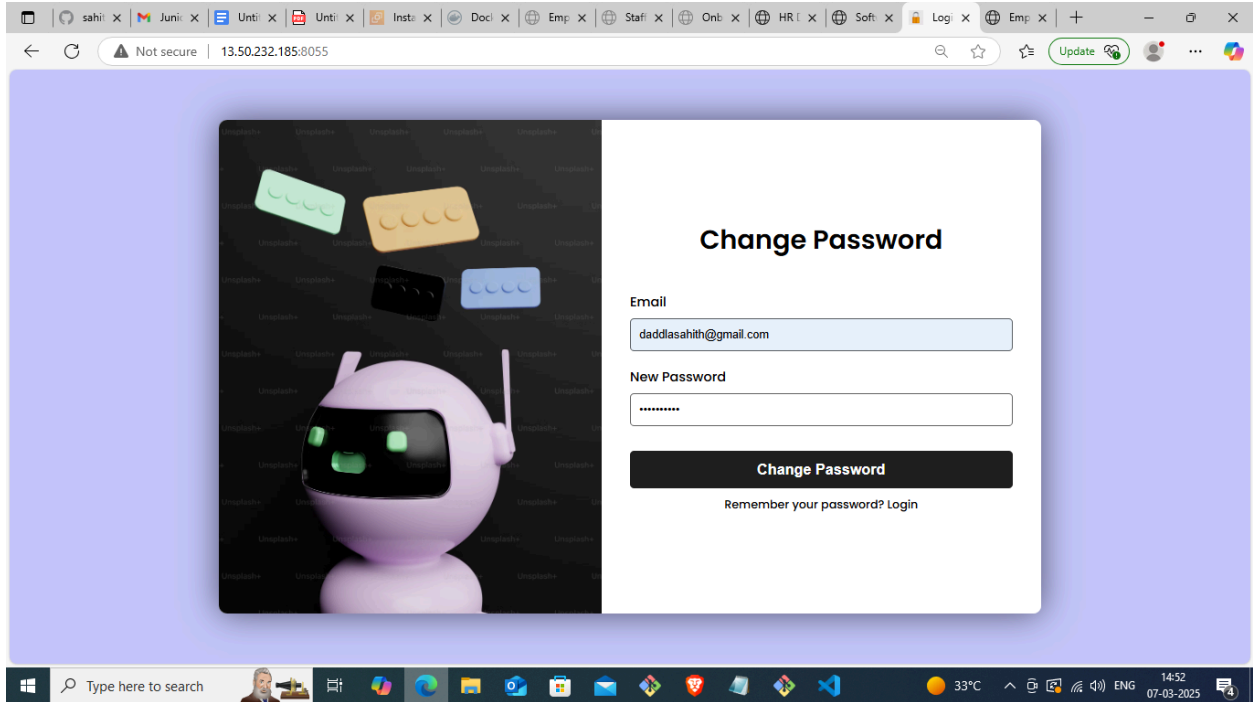
There is no way for the user to confirm if they typed their password correctly.

The email field accepts a long, repetitive email address.

The system may not validate proper email formats.

Missing password strength validation.

If a user leaves the field empty there are no error messages.



Missing confirm password field, users should confirm their new password to prevent typing mistakes.

Add confirm password field.

Compare the two passwords before submission.

After changing the password it's not redirect users to the login page after a few seconds.

Employee Onboarding Form-<http://13.50.232.185:8058/>

The screenshot shows a web browser window with multiple tabs open. The active tab displays an "Employee Onboarding Form". The form has five tabs: "Personal Details", "Educational Details", "Bank Details", "ID Uploads", and "Previous Company". The "Personal Details" tab is selected and contains the following fields:

- First Name***: ihukhsilaskjdk
- Last Name***: uhuiaegyafyuaf
- Email***: wtfawtfayufay@gmail.com
- Phone Number***: 8074636243
- Guardian Name***: Tharun
- Guardian Phone Number***: 08074636243
- Date of Birth***: 12 - 04 - 2000
- Gender***: Male
- Marital Status***: Single

A green "Next" button is located at the bottom left of the form. The browser's address bar shows "Not secure | 13.50.232.185:8058/?". The Windows taskbar at the bottom shows the search bar and various application icons.

In this the first name and last name contains random characters.

It's taking a lack of unrealistic names.

After entering the details it's not shown any error message on the fields.

Users will only know about errors after submission.

There is no restriction on the number of characters for names or phone numbers.

If the form is accidentally refreshed users lose all entered data.

The screenshot shows a web browser window with multiple tabs open. The address bar shows a 'Not secure' connection to '13.50.232.185:8058/?'. The page title is 'Employee Onboarding Form'. The navigation tabs are 'Personal Details', 'Educational Details' (active), 'Bank Details', 'ID Uploads', and 'Previous Company'. The 'Educational Details' section contains a form with the following fields: 'College Name*' (filled with 'euueiejudjeije'), 'Course*' (filled with 'yeydyueiuiue'), 'Branch*' (filled with 'tsftststst'), 'Passed Out Year*' (filled with '2021'), 'Pass Percentage*' (filled with '70'), and 'College Location*' (filled with 'usuuuu'). There is a green '+ Add More Education' button and orange 'Previous' and green 'Next' buttons at the bottom of the form.

It accepts random text instead of meaningful data.

Restrict percentage 0-100.

There is no validation to prevent incorrect years.

Show inline error messages.

Limit field lengths.

The screenshot shows the 'ID Uploads' section of the 'Employee Onboarding Form'. The navigation tabs are 'Personal Details', 'Educational Details', 'Bank Details', 'ID Uploads' (active), and 'Previous Company'. The 'Upload ID Documents' section has a label 'Upload Your ID' and a file upload area showing 'Choose File' and 'Screenshot (7).png'. There are orange 'Previous' and green 'Next' buttons at the bottom of the form.

In this it accepts invalid documents also.

Employee Onboarding Form

Personal Details Educational Details **Bank Details** ID Uploads Previous Company

Bank Details

Bank Name* Account Number* IFSC Code*

indian bank 12345678911 IBOI1234F

Previous Next

Invalid bank details are also accepted.
After submitting it's not showing any confirmation or successful message.