

# SUPER STORE SALES DASHBOARD

Central

East

South

West

Sales

27.45K

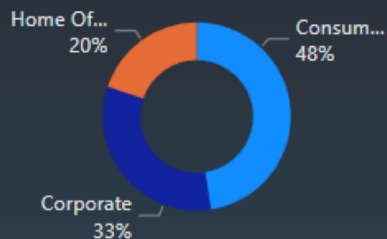
Sales

341.0...

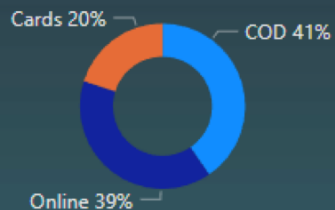
Sales

5239

## Sum of Sales by Segment

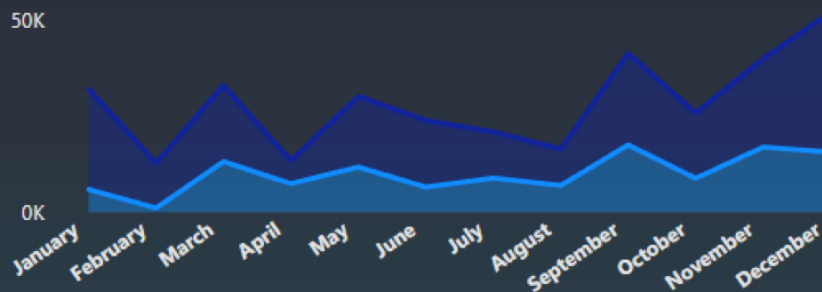


## Sum of Sales by Payment Mode



## Monthly Sales by YoY

Year ● 2019 ● 2020



## Sales by Ship Mode

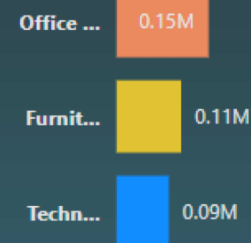


## Monthly Sales by YoY


Year ● 2019 ● 2020



## Sales by Category



## Sales by SubCategory



# SUPER STORE SALES DASHBOARD

Central

East

South

West

Sales

53.40K

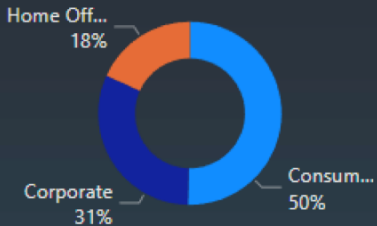
Sales

450.2...

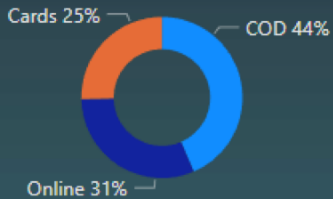
Sales

6251

Sum of Sales by Segment

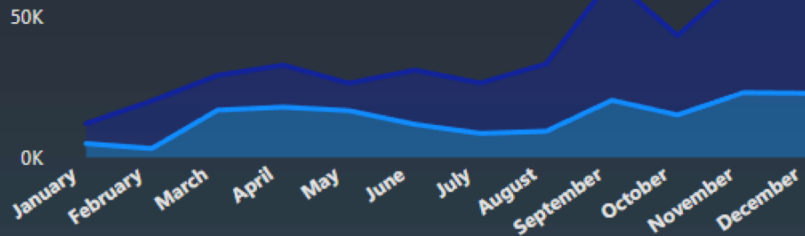


Sum of Sales by Payment Mode



Monthly Sales by YoY

Year ● 2019 ● 2020

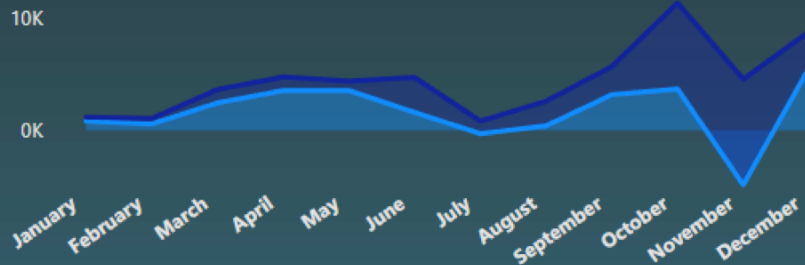


Sales by Ship Mode




Monthly Sales by YoY


Year ● 2019 ● 2020



Sales by Category



Sales by SubCategory



# SUPER STORE SALES DASHBOARD

Central

East

South

West

Sales

26.55K

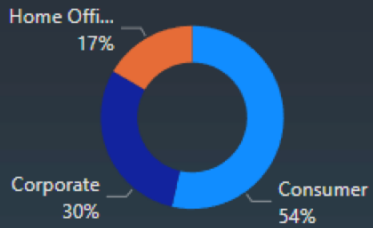
Sales

252.1...

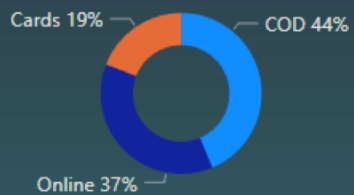
Sales

3529

## Sum of Sales by Segment

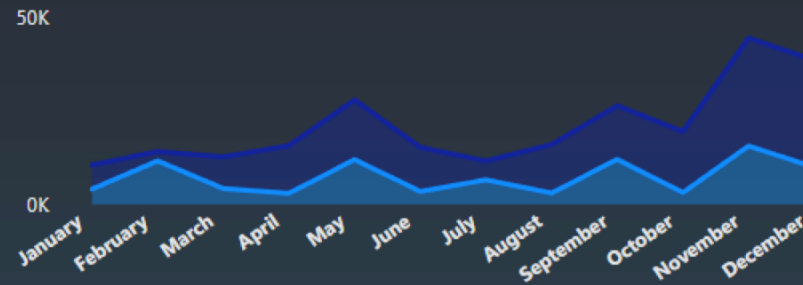


## Sum of Sales by Payment Mode



## Monthly Sales by YoY

Year ● 2019 ● 2020

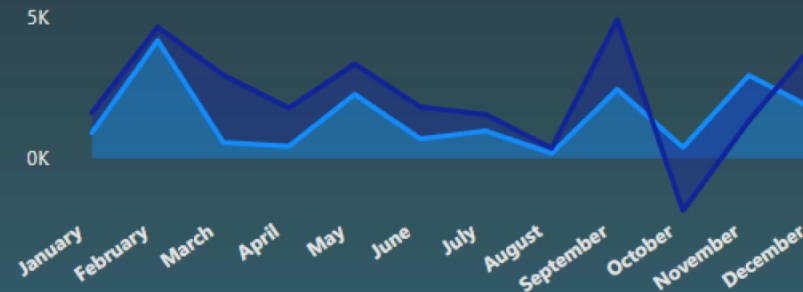


## Sales by Ship Mode




## Monthly Sales by YoY


Year ● 2019 ● 2020



## Sales by Category



## Sales by SubCategory



# SUPER STORE SALES DASHBOARD

Central

East

South

West

Sales

67.86K

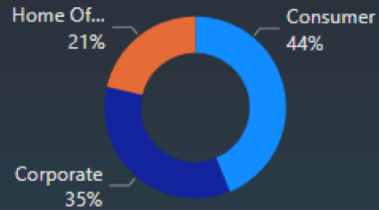
Sales

522.4...

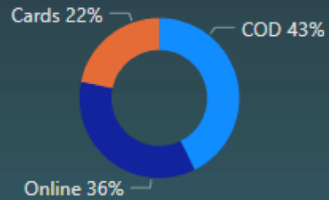
Sales

7298

## Sum of Sales by Segment

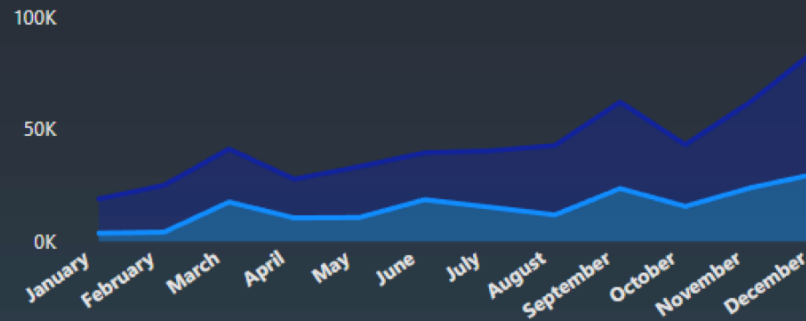


## Sum of Sales by Payment Mode



## Monthly Sales by YoY

Year ● 2019 ● 2020

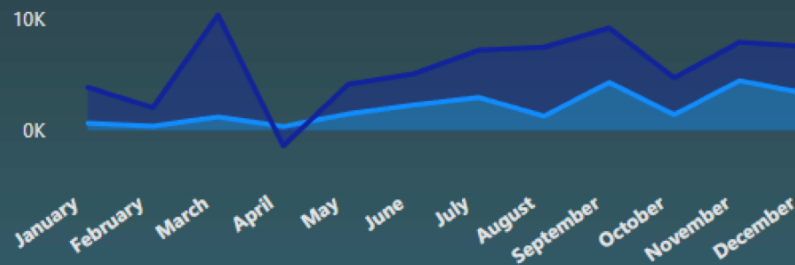


## Sales by Ship Mode

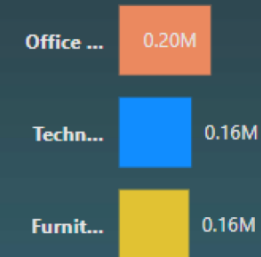


## Monthly Sales by YoY


Year ● 2019 ● 2020



## Sales by Category

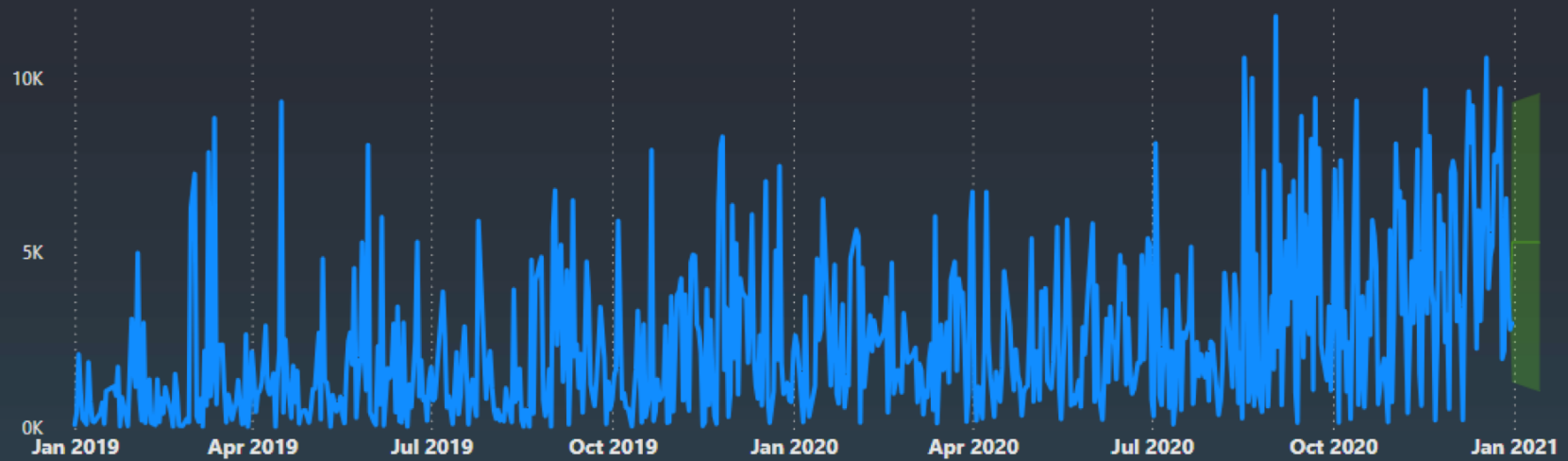


## Sales by SubCategory



## SUPER STORE SALES FORECAST - 15 DAYS FORECAST

Sum of Sales by Order Date



Sum of Sales by Order Date

