

Main page:

The screenshot shows a web browser window with the title "Customer relationship manager". The address bar shows "localhost:8080/Customer_Relationship_Management/". The page has a header with the title "Customer Relationship Management" in a large, elegant font. Below the header is a blue button labeled "Add Customer". The main content area features a table with four columns: "First Name", "Last Name", "Email", and "Action". The table contains four rows of data, each representing a customer. The "Action" column for each row contains two buttons: "Update" (blue) and "Delete" (red).

First Name	Last Name	Email	Action
Harry	Potter	harry.potter@jkrowling.com	Update Delete
Hermione	Granger	hermione.granger@gmail.com	Update Delete
Ronald	Weasley	ronald.weasley@jkrowling.com	Update Delete
Ginny	Weasley	ginny.weasley@jkrowling.com	Update Delete

Adding a customer:

The screenshot shows a web browser window with the title "Add customer form". The address bar shows "localhost:8080/Customer_Relationship_Management/add". The page has a header with the title "Customer Relationship Management" in a large, elegant font. Below the header is a section titled "Save Customer". This section contains three input fields for "First Name", "Last Name", and "Email". The "First Name" field contains the text "Tom", the "Last Name" field contains "Riddle", and the "Email" field contains "tom.riddle@jkrowling.com". Below the input fields is a blue button labeled "Save". At the bottom of the form, there is a blue link labeled "Back to List".

Save Customer

First Name:

Last Name:

Email:

[Save](#)

[Back to List](#)

After adding customer:

Customer Relationship Management

[Add Customer](#)

First Name	Last Name	Email	Action
Harry	Potter	harry.potter@jkrowling.com	Update Delete
Hermione	Granger	hermione.granger@gmail.com	Update Delete
Ronald	Weasley	ronald.weasley@jkrowling.com	Update Delete
Ginny	Weasley	ginny.weasley@jkrowling.com	Update Delete
Tom	Riddle	tom.riddle@jkrowling.com	Update Delete

Updating a customer:

Customer Relationship Management

Save Customer

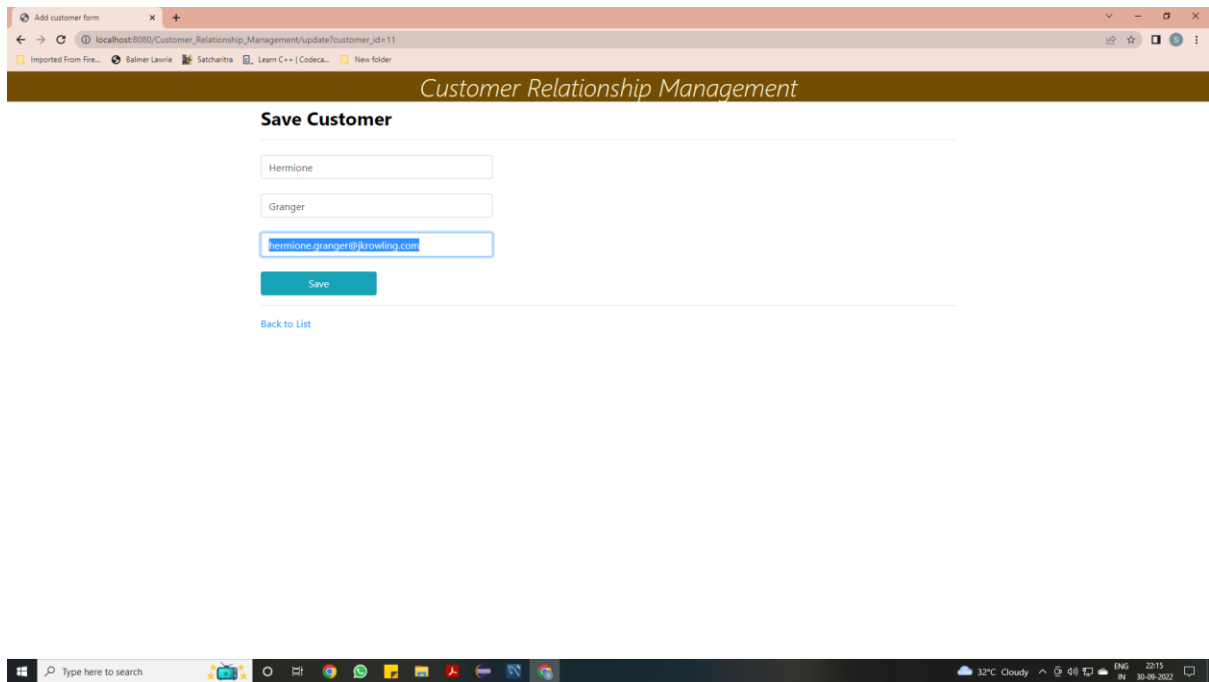
Hermione

Granger

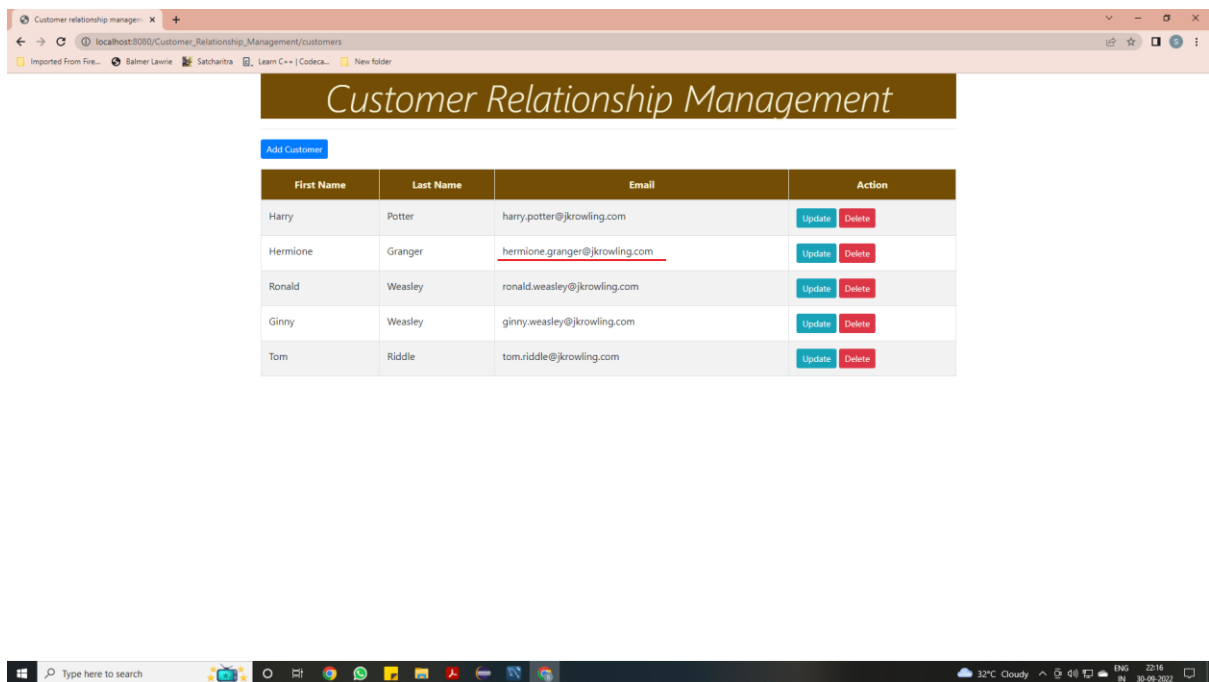
hermione.granger@gmail.com

[Save](#)

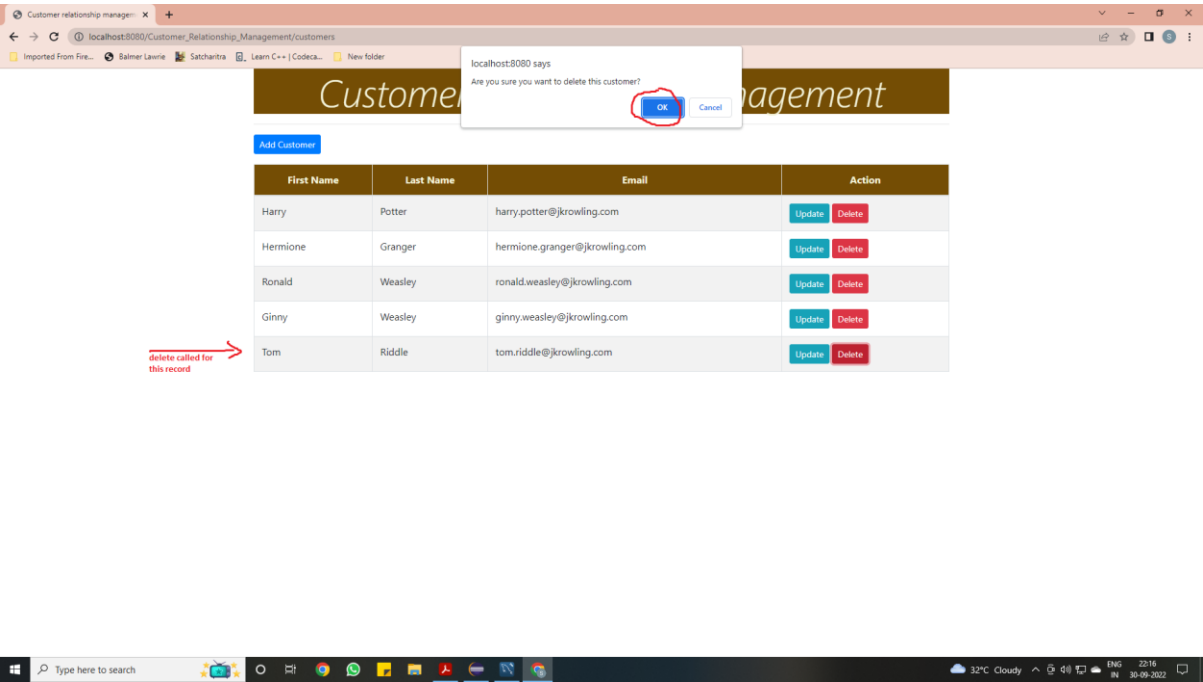
[Back to List](#)



After update operation:



Deleting a customer:



After delete operation:

