

Date

Date

08-11-201001-02-2022

Cars by Model_name

1000

Count of Model Name

Cars by Company

1000

Count of Company Name

Cars by Department

992

Count of department

PopularBrand

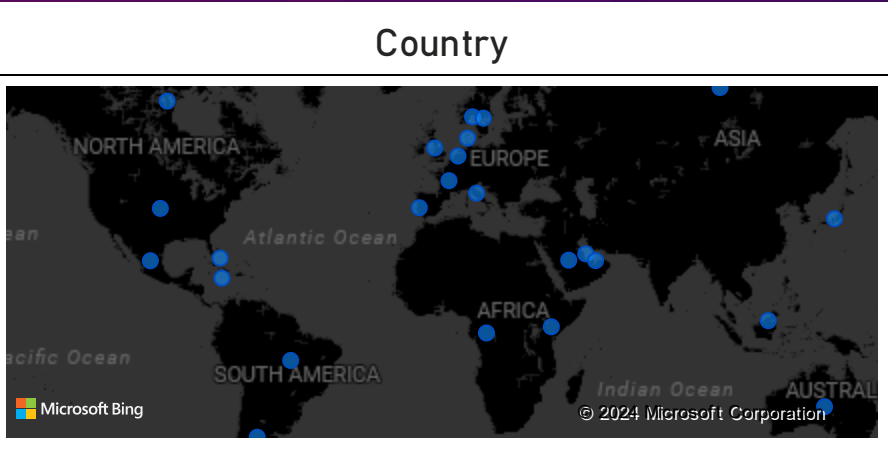
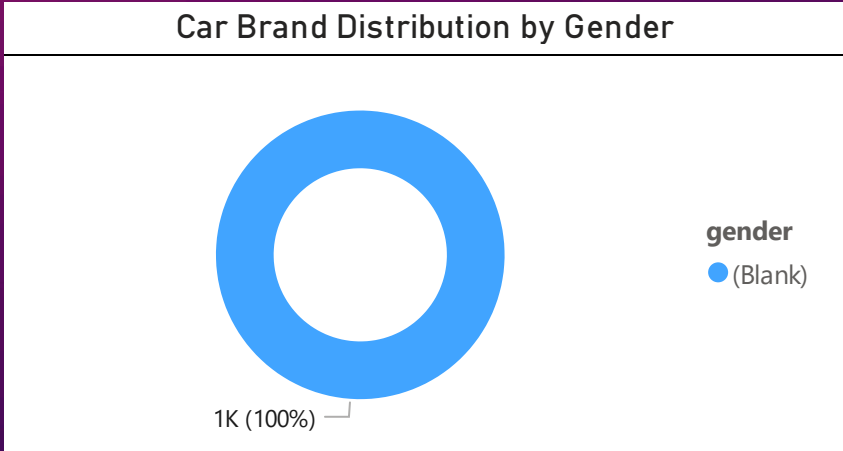
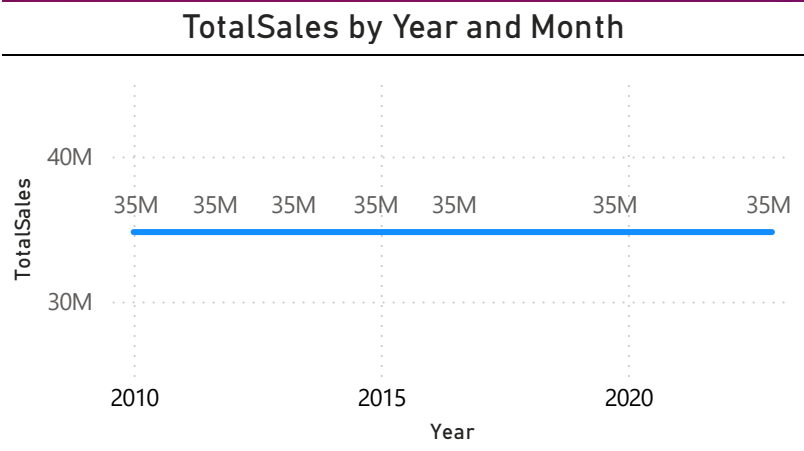
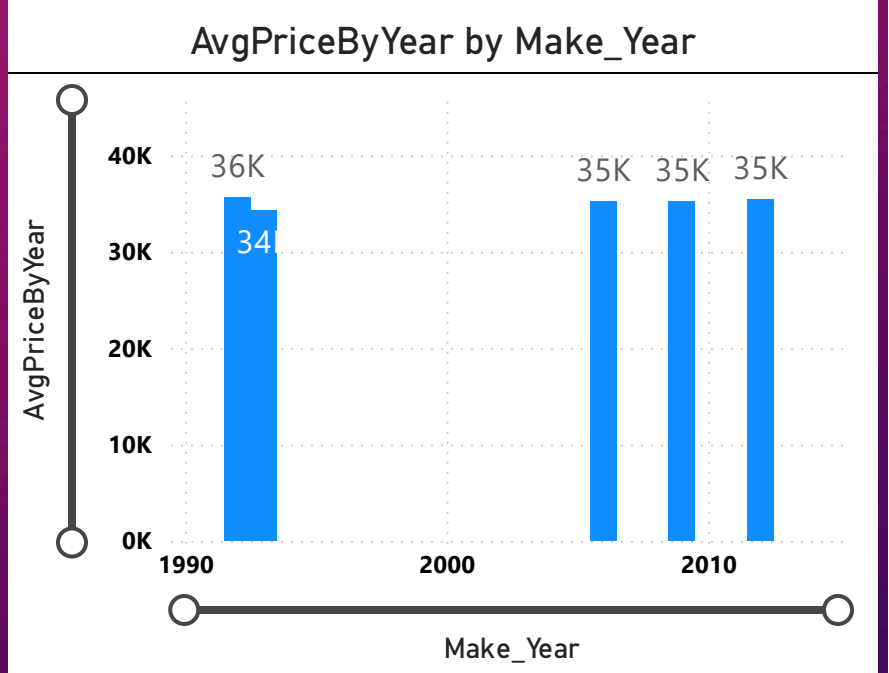
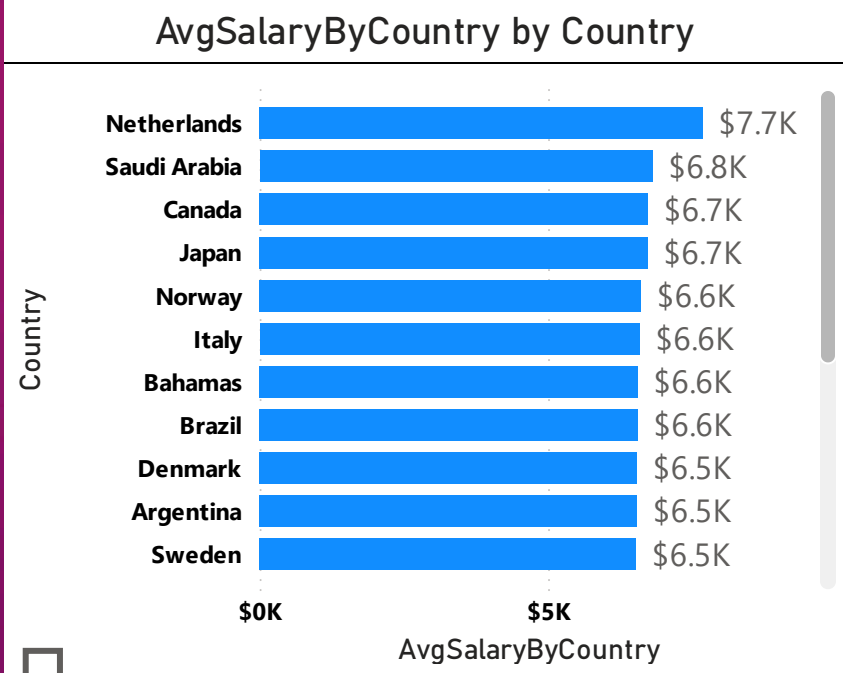
Ford

MostPopularBrandByGender

Make_Year

All

gender	Sum of salary	Company_Name	MostPopular
		Acura	Acura
Agender	3,733.00	Acura	
Bigender	13,558.00	Acura	
Female	49,180.00	Acura	
Male	1,10,710.00	Acura	
Non-binary	4,515.00	Acura	
Polygender	13,194.00	Acura	
		Aston Martin	Aston Martin
Male	16,601.00	Aston Martin	
		Audi	Audi
Female	1,27,151.00	Audi	
Genderfluid	3,048.00	Audi	
Total	63,88,324.00		Ford



Ask questions

Ask a question about your data

Try one of these to get started

top countries by total sales

what is the total sales by country

Show all suggestions

Content

1.Overview: Key insights on car sales, buyer details, and company data for strategic decisions.

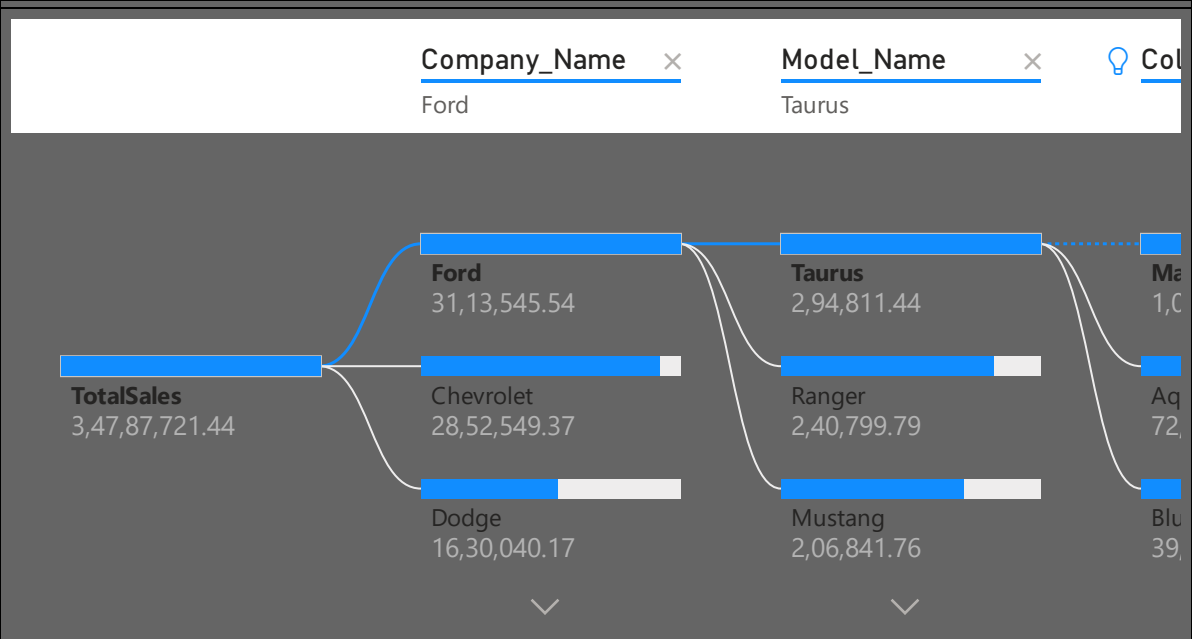
2.Date Filter: Adjust the slider to analyze car sales and trends over time.

3.Car Counts: See top brands, companies, and buyer departments driving sales.

4.Recent Activity: Latest car purchase dates for each buyer to target active customers.

5.Salary Insights: Compare average buyer salaries across countries to find high-value markets.

6.Price Trends: Average car prices by make year to understand value



Ask a question about your data

Try one of these to get started

top countries by total sales

what is the total sales by country

what is the total sales by colour

Show all suggestions