

total\_profit

\$1.30M

Total\_profit %

39.88

MostOrderedProduct\_name

1992 Ferrari 360...

City\_Name

London

Sum of Sales

3.25M

Sales\_2004 and Sales\_200...

\$0.43M

Goal: (Blank) (+Infinity%)

December

Month\_Name

All

Year\_Orders

(Blank)200320042005

Sum of Sales by ProductName

productLine

Classic ...

Vintage...

Trucks a...

Motorc...

Planes

Ships

Trains

Trains

2.03%

Classi...

42.13%

Vintage Cars

18.69%

Tru...

11....

M...

10...

PI... 8...

Sum of QtyOdr by ProductName

Classic Cars

13K

Vintage Cars

8K

Trucks ...

4K

Planes

4K

Motor...

4K

Ships

3K

Sum of QtyOdr by Year

Sum of quantityOrdered

40K

36K

48K

20K

0K

2003

2004

2005

order\_year

Top 10 Selling product

productName

1992 Ferr...

1952 Alpi...

2001 Ferr...

1969 For...

1968 For...

1917 Gra...

2003 Harl...

1998 Chr...

1956 Por...

1948 Por...

\$103.48K

\$67.99K

\$59.85K

\$57.4K

\$56.46K

\$54.56K

\$54.19K

\$52.21K

\$50.34K

\$49.86K

\$0.0M

\$0.1M

Sum of Sales

productName

Sum of quantityOrdered

Sum of Sales

18th century schooner

323

\$36,723.25

18th Century Vintage Horse Carriage

290

\$27,643.4

1900s Vintage Bi-Plane

279

\$17,709.89

1900s Vintage Tri-Plane

287

\$19,462.95

1903 Ford Model A

310

\$39,273.93

1904 Buick Runabout

311

\$24,699.96

1911 Ford Town Car

326

\$18,043.57

1912 Ford Model T Delivery Wagon

325

\$25,327.15

1913 Ford Model T Speedster

353

\$33,114.79

1917 Grand Touring Sedan

354

\$54,561.5

1917 Maxwell Touring Car

360

\$31,541.52

1926 Ford Model A

382

\$32,352.82

Total

35601

\$32,50,217.7

Count of customerNumber by cou...

AMERICA

EUROPE

AFRICA

SOUTH AMERICA

Atlantic Ocean

Indian Oce

Microsoft Bing

© 2024 Microsoft Corporation

multirow card

1

Count of offi...

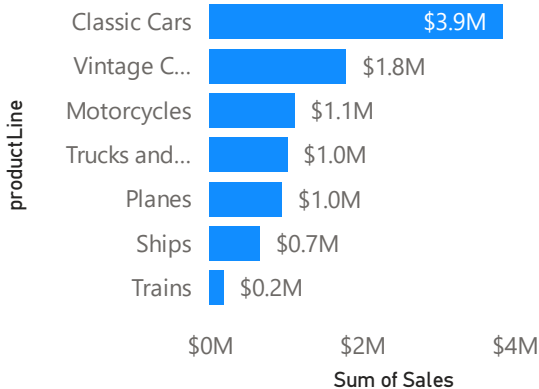
2

Count of em...

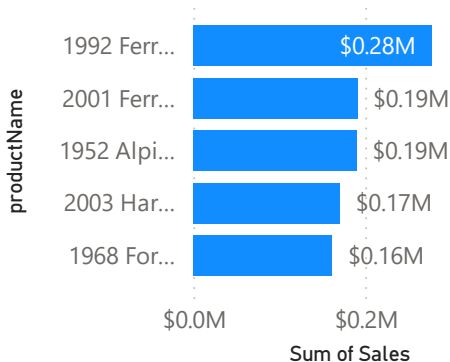
122

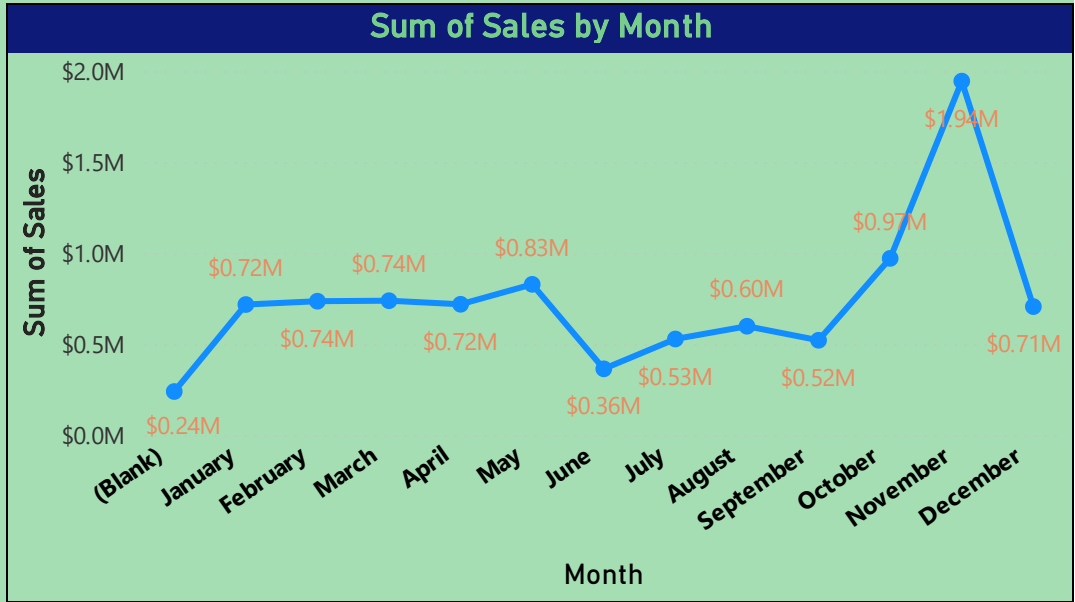
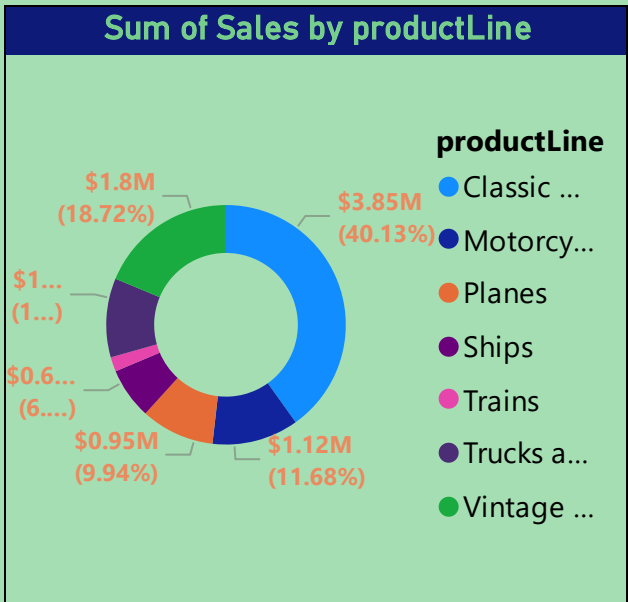
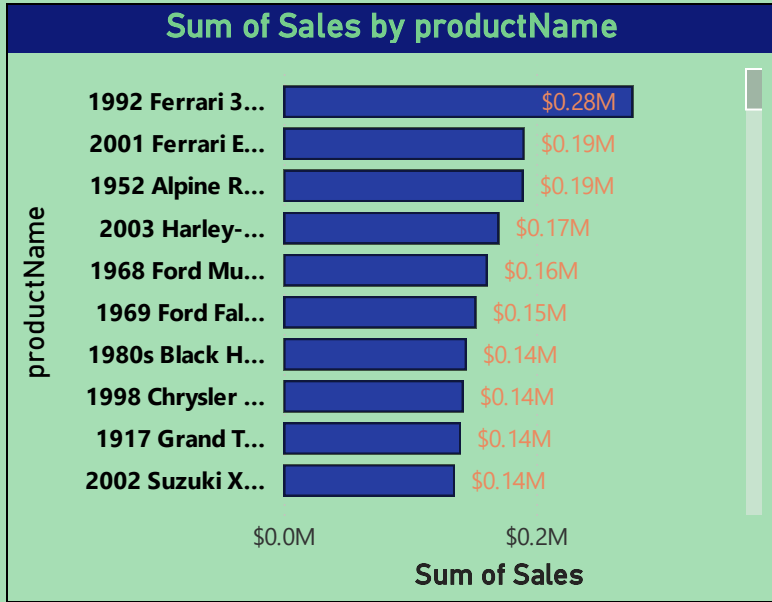

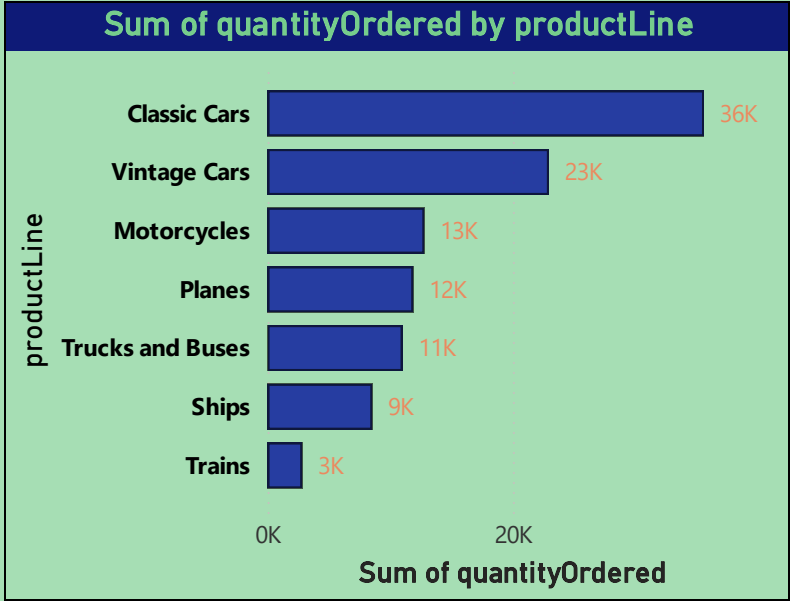
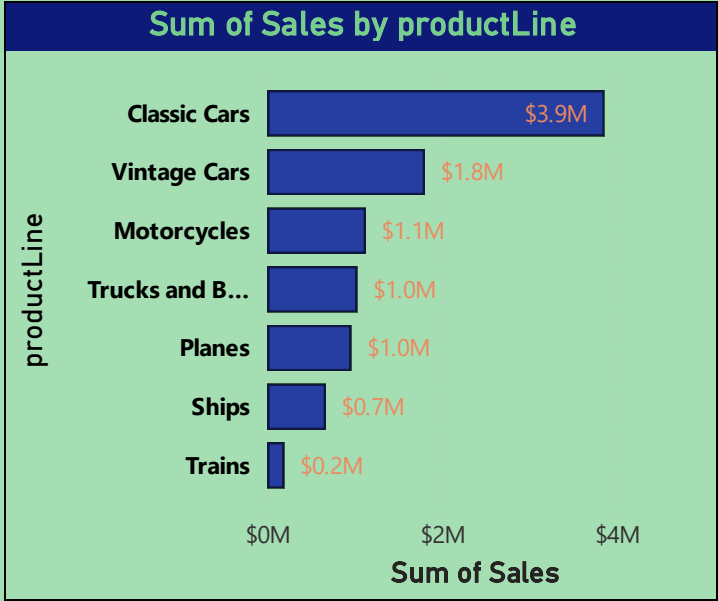
Count of cus...

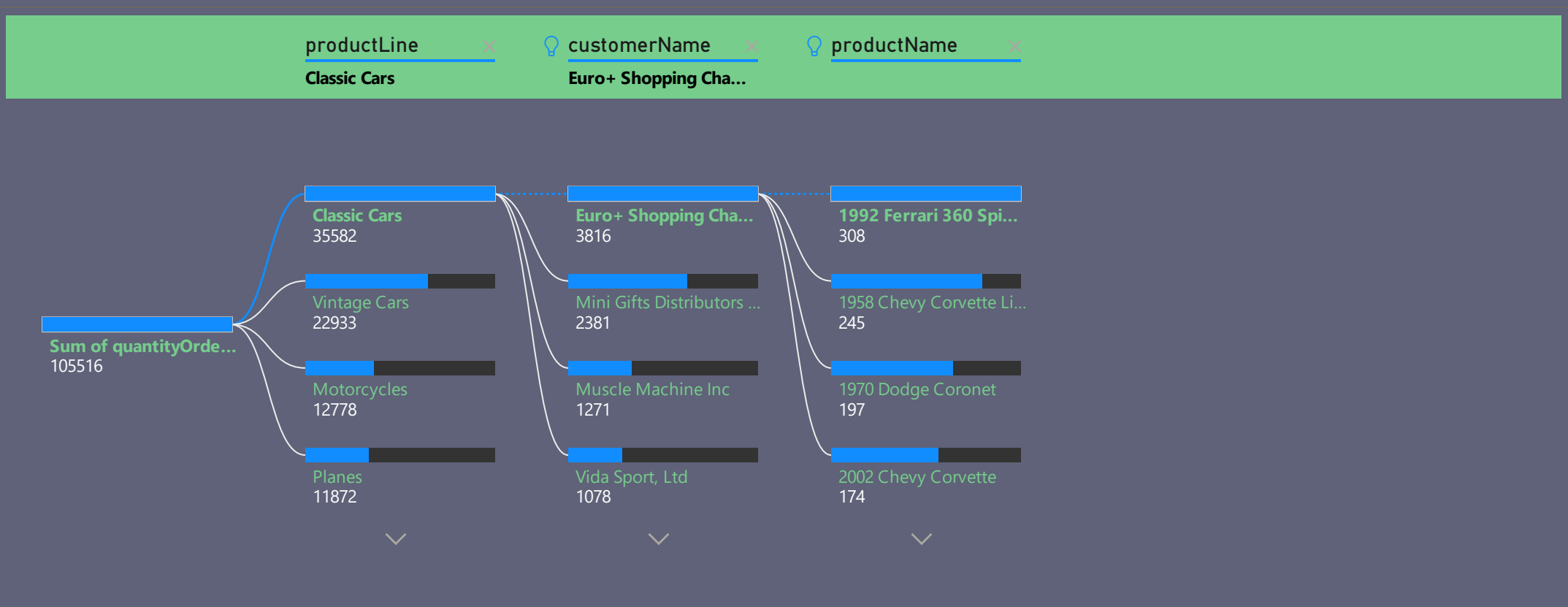
## Sum of Sales by productLine



## Sum of Sales by productName







## Key influencers Top segments

What influences Sales to Increase ?

When...

....the average of Sales increases by

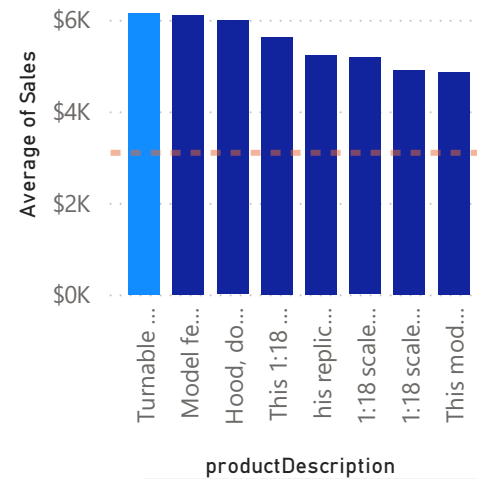
productDescription is Turnable front wheels; steering function; detailed interior; detailed engine; opening hood; opening trunk; opening doors; and detailed chassis.

\$3.05K

productDescription is Model features, official Harley Davidson logos and insignias, detachable rear wheelie bar, heavy diecast metal with resin parts, authentic multi-color tampo-printed graphics, separate engine drive belts, free-turning front fork, rotating tires and rear racing slick, certificate of authenticity, detailed

\$2.92K

← Sales is more likely to increase when productDescription is Turnable front wheels; steering function; detailed interior; detailed engine; opening hood; opening trunk;



☐ Only show values that are influencers

## Question & Answer

i Help Q&A und...

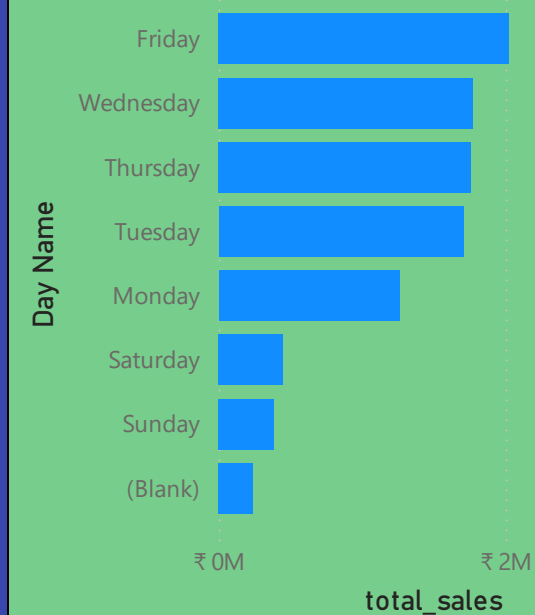
Add synonyms now

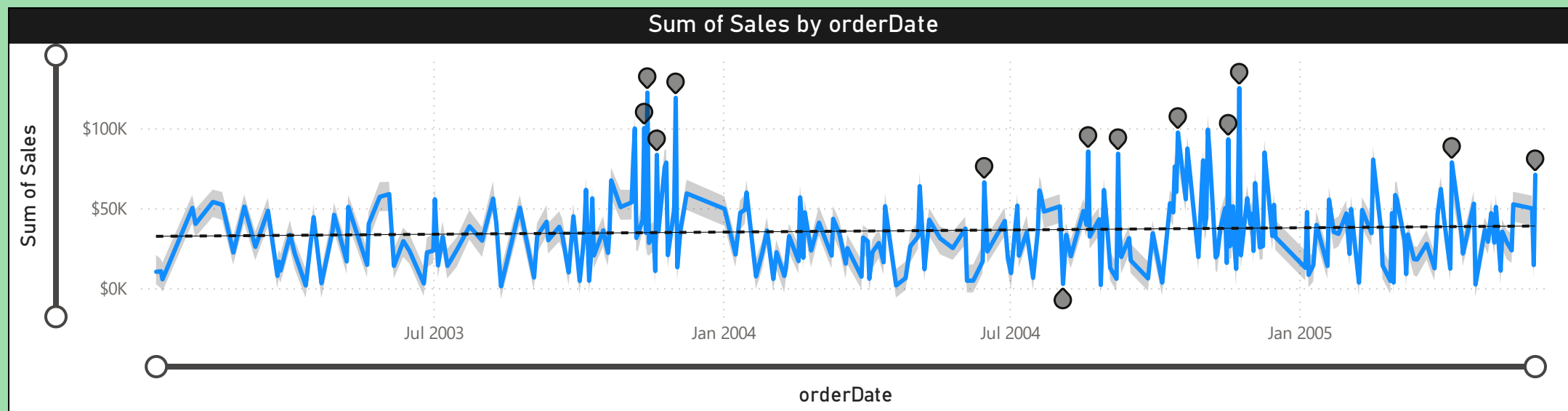


**top day names by total sales**



Showing results for Top 10 day name of orders by total sales of order details





## Build visuals with your data

Select or drag fields from the **Data** pane onto the report canvas.

