

# Credit Card Transaction Report

Revenue

57M

TOT TNX AMT

46M

TOT Intrest

8M

Count

656K

Card_Category	Sum of REVENUE	Sum of Total_Trans_Amt	Sum of Interest_Earned
Blue	47188612	37840749	66,14,172.62
Gold	2533682	2091362	3,84,755.16
Platinum	1135608	953314	1,61,629.05
Silver	5659109	4647596	8,21,922.98
Total	56517011	45533021	79,82,479.81

Q4

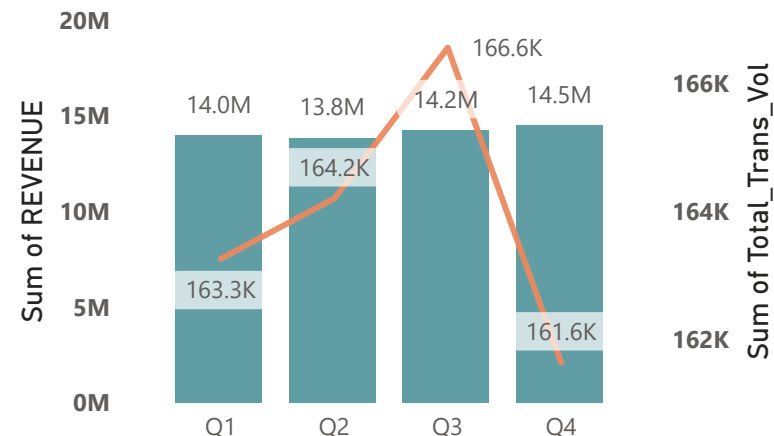
Q3

Q2

Q1

## QTR REVENUE and Total\_Trans count

Sum of REVENUE Sum of Total\_Trans\_Vol



Week Start Date

All

F

M

LOW

MID

HIGH

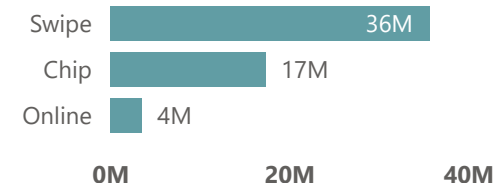
Gold

Silver

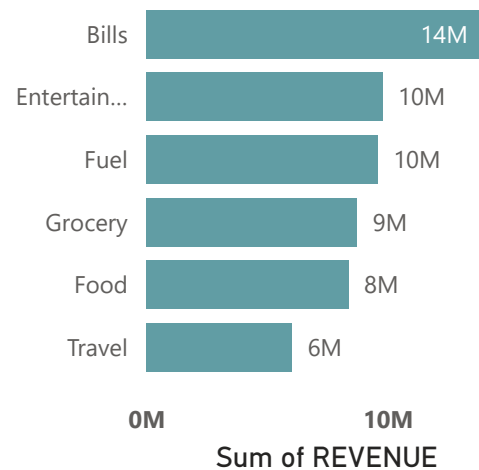
Blue

Platinum

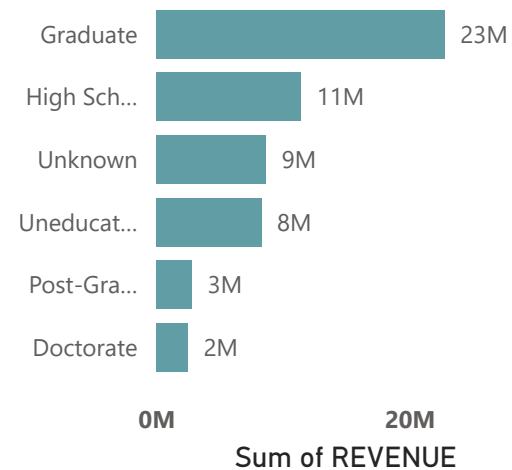
## Revenue by Chip



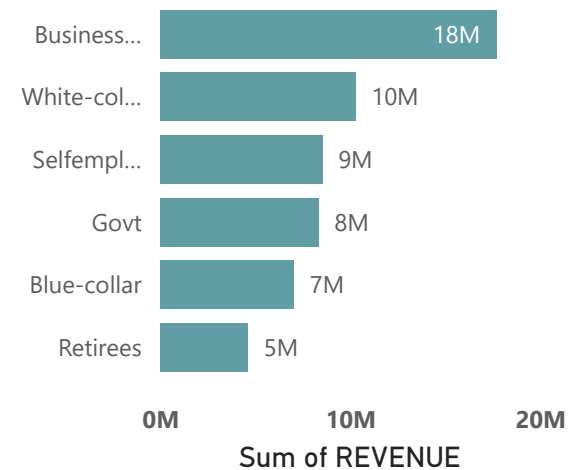
## Revenue by Expenditure Type



## Revenue by Education



## Revenue by Job



## Revenue by Card Type

