

# **airbnb listings and Host Analysis**

## **Property Overview**



Get a quick view of how listings are spread across the city. This section covers room types, pricing, availability and key property features.

Property Overview

## **Host Activity and Performance**



See how hosts manage their listings and perform on the platform. This includes listing volume, reviews and license compliance.

Host Activity and Performance



**Created by Sai Charan**





21K

\$188

3.9

Total Proproperties Average Price Average Rating

## Dashboard

### Room Categories



Home

Property Overview

Host Activity and Performance

885K

Total Reviews

3.9

Average Rating

18K

Without License

24K

Total Baths

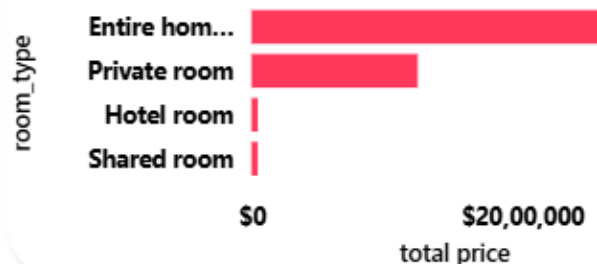
36K

Total Beds

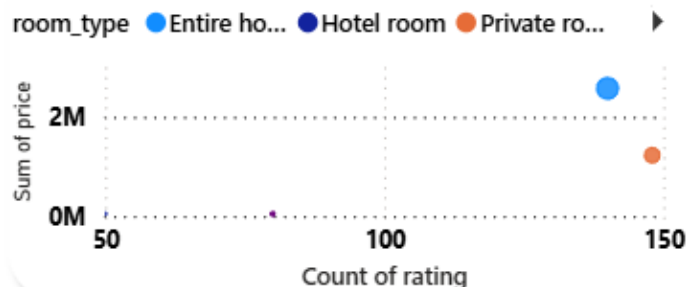
4M

365 days Available Rooms

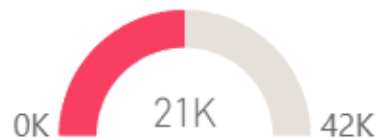
### Total Price by room type



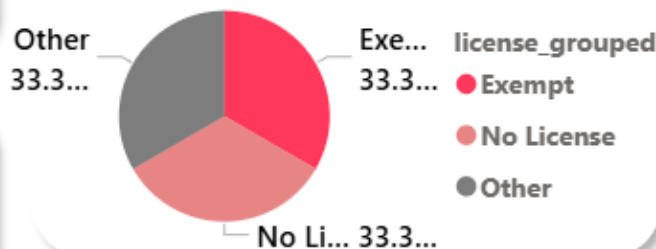
### rating by reviews by room type



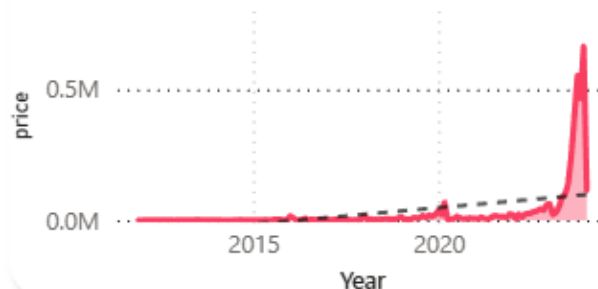
### Total Proproperties



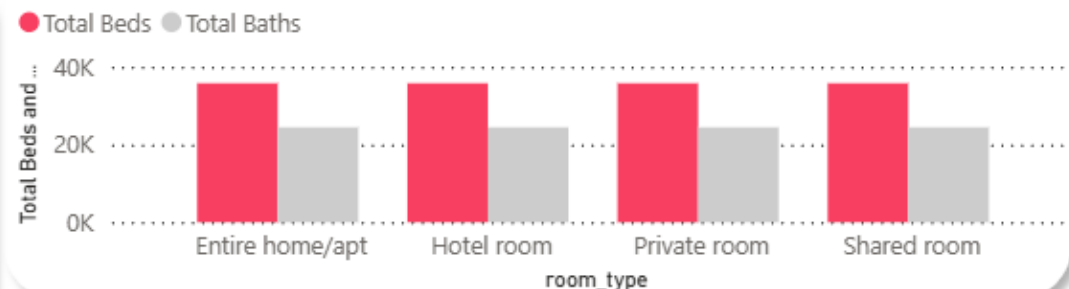
### Total Proproperties by license



### price by Year



### Total Beds and Total Baths by room\_type



id	Sum of price	Average of rating	First room_type	room_type
6050000000000000000	100610	4.00	Private room	Private room
17160286	100000	4.48	Private room	Private room
1030000000000000000	18315	2.14	Entire home/apartment	Entire home,
1020000000000000000	16948	2.58	Entire home/apartment	Entire home,
1010000000000000000	13512	3.26	Entire home/apartment	Entire home,
13925864	10000	4.14	Entire home/apartment	Entire home,
31219800	10000	4.50	Shared room	Shared room
Total	3896707	3.88	Entire home/apartment	



12K

Total Hosts

\$861M

Total Revenue

4

Avg Host Rating

## Dashboard

### Room Categories

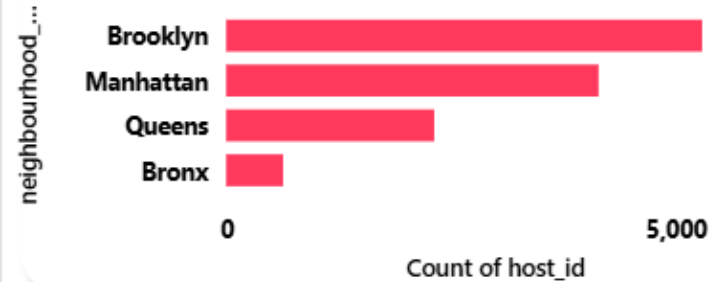


Home

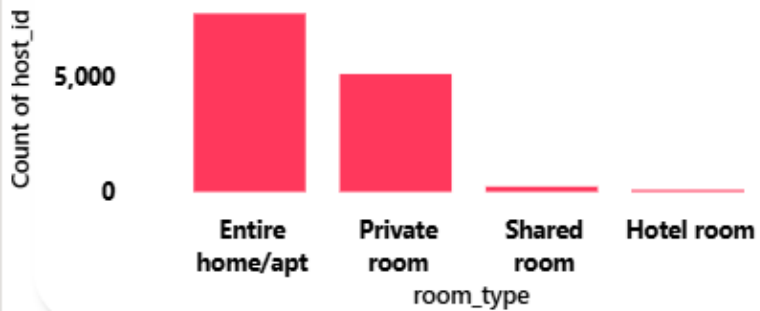
Property Overview

Host Activity and  
Performance

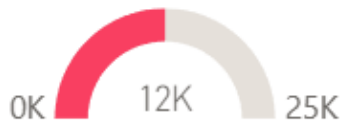
### Count of host\_id by neighbourhood\_group



### Count of host\_id by room\_type



### Total Hosts



11K

Active Hosts

1.67

Avg Listings per Host

\$41K

Average Revenue

3K

Multi Listing Hosts

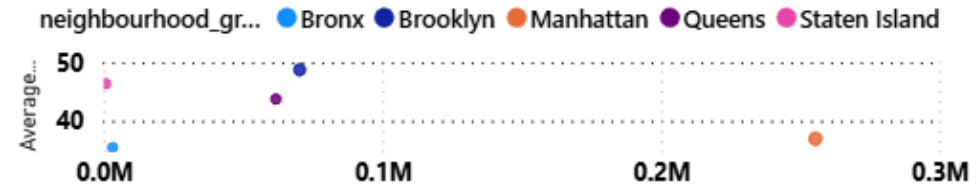
11K

Hosts Without License

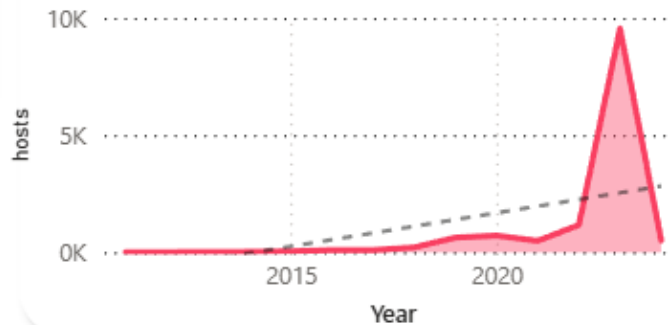
### host\_id by license\_grouped



### host listings, Average reviews and Average price by neighbourhood\_group



### hosts by Year



host_id	Average Revenue	license_grouped	room_type
550403525	\$45,018	Other	Entire home/apt
549467833	\$12,926	Other	Private room
549272578	\$1,05,595	Exempt	Entire home/apt
548991436	\$28,210	Exempt	Entire home/apt
548607214	\$37,560	Exempt	Entire home/apt
548379842	\$22,154	Exempt	Entire home/apt
548313465	\$79,376	Exempt	Entire home/apt
548244201	\$60,452	Exempt	Entire home/apt
Total	\$41,431		