

Adidas Sales Database



Month

- ☐ January
- ☐ Febru...
- ☐ March
- ☐ April
- ☐ May
- ☐ June
- ☐ July
- ☐ August
- ☐ Septe...
- ☐ October
- ☐ Nove...
- ☐ Dece...

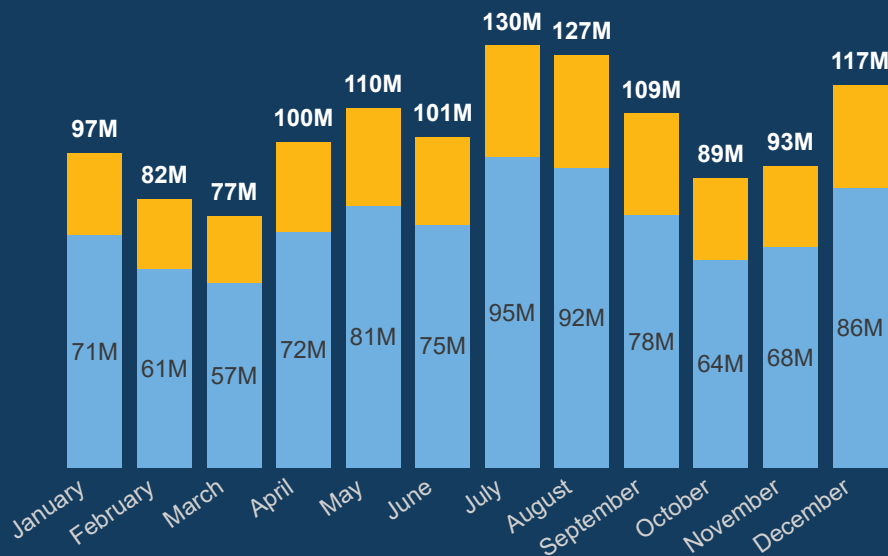
Year

2020

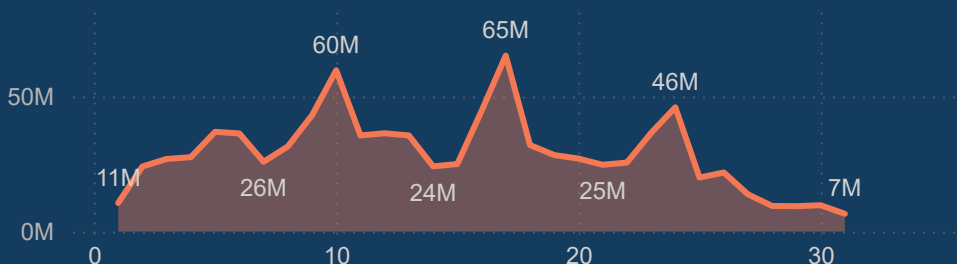
2021

Total Sales and Profit by Month

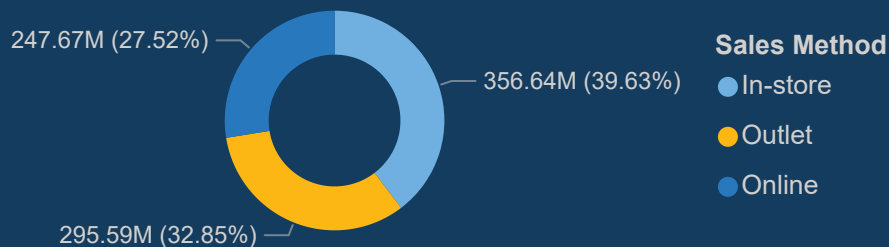
● Sum of Total Sales ● Sum of Operating Profit



Total Sales by Day



Total Sales by Sales Method



Sales Method

In-store

Online

Outlet

Retailer

Amazon

Foot Locker

Kohl's

Sports Direct

Walmart

West Gear

State

All

Region

Midwest

Northeast

South

Southeast

West

2M

Units Sold

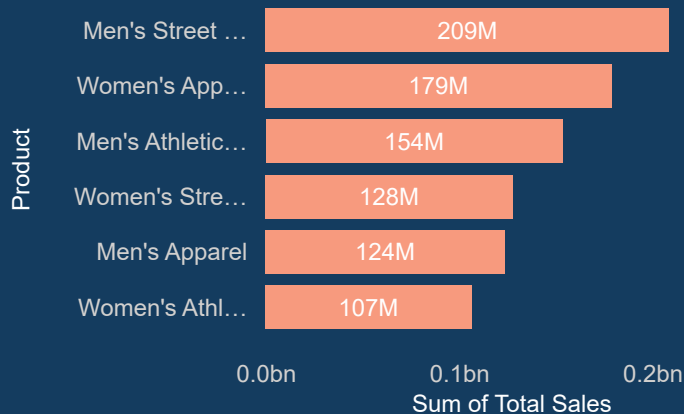
899.90M

Total Sales

332.13M

Total Profit

Total Sales by Product



Total Sales by State

