



Sales Dashboard-

Sales

2,225,831,159

Customer

3134

Sales/Customer

710,221

Territory

33

Sales/Territory

67,449,429

Discount

35805296

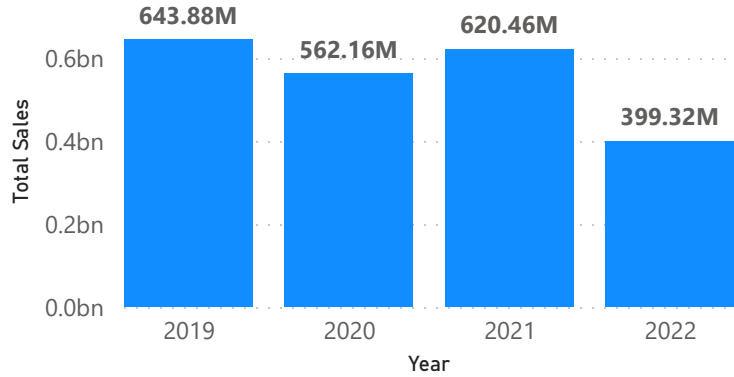
Carrying

4809705

Other Income

618290

Year wise Sales



Current ...

All

Current ...

All

Ranking

- ☐ Top 5
- ☐ Top 10
- ☐ Top 20
- ☐ Top 100

Customer

All

Territory

All

Category

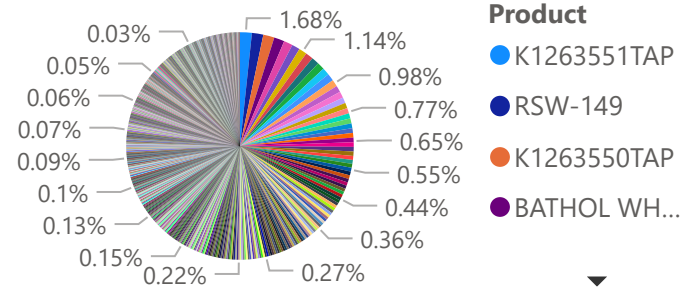
All

Sub Category

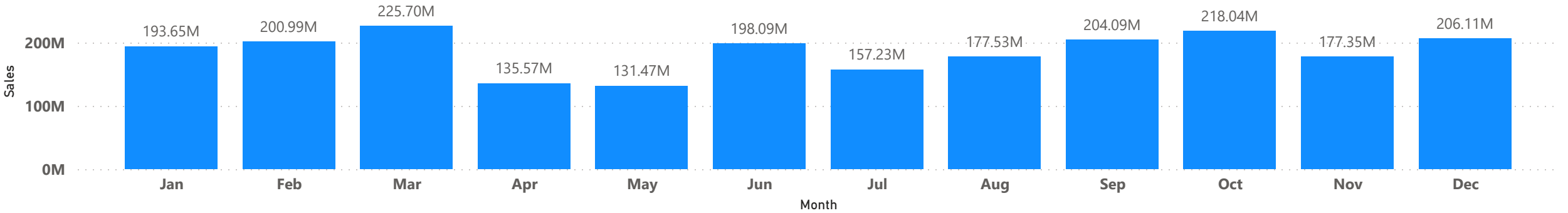
All

- Product
- ☐ Select all
- ☐ FELINO trim ...
- ☐ S45 BUILD I...
- ☐ C15120/25W...

Top N Product



Month wise Sales Trend



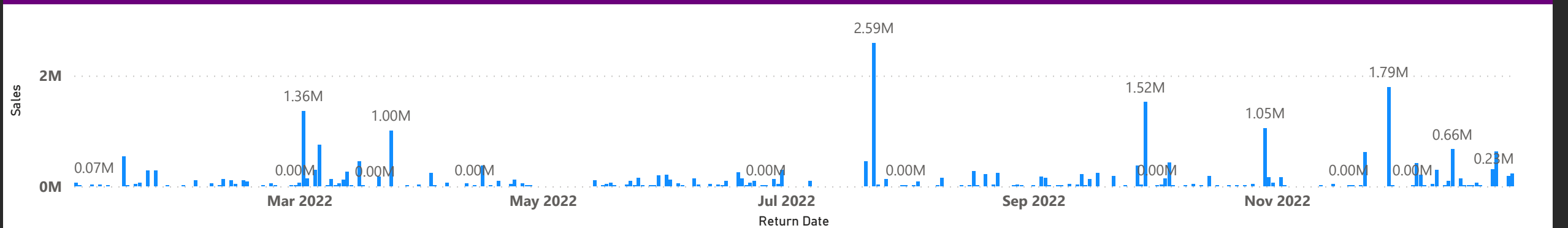


Return Dashboard

Product

All

All



Collection

2,133,418,989

Customer

11804

Collection/Customer

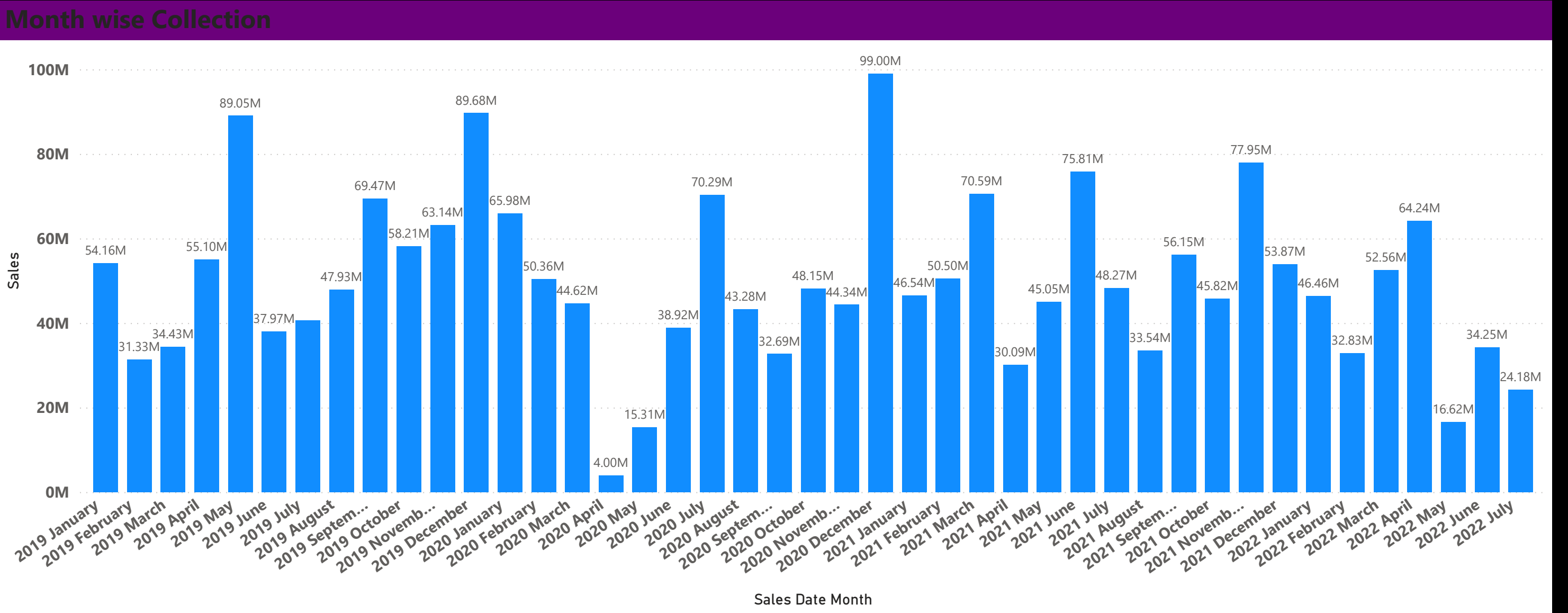
932,031

Current Year

All

Current Month

All



2,225,831,159

3134

710,221



Customer

All



Territory

All

Category

☐ Select all

Sub Category

☐ Select all

Product

☐ Select all☐ FELINO trim s...

☐ S45 BUILD IN ...

☐ C15120/25W ...

Cumulative Summary 80/20)

Cumulative Details (80/20)

Ranking

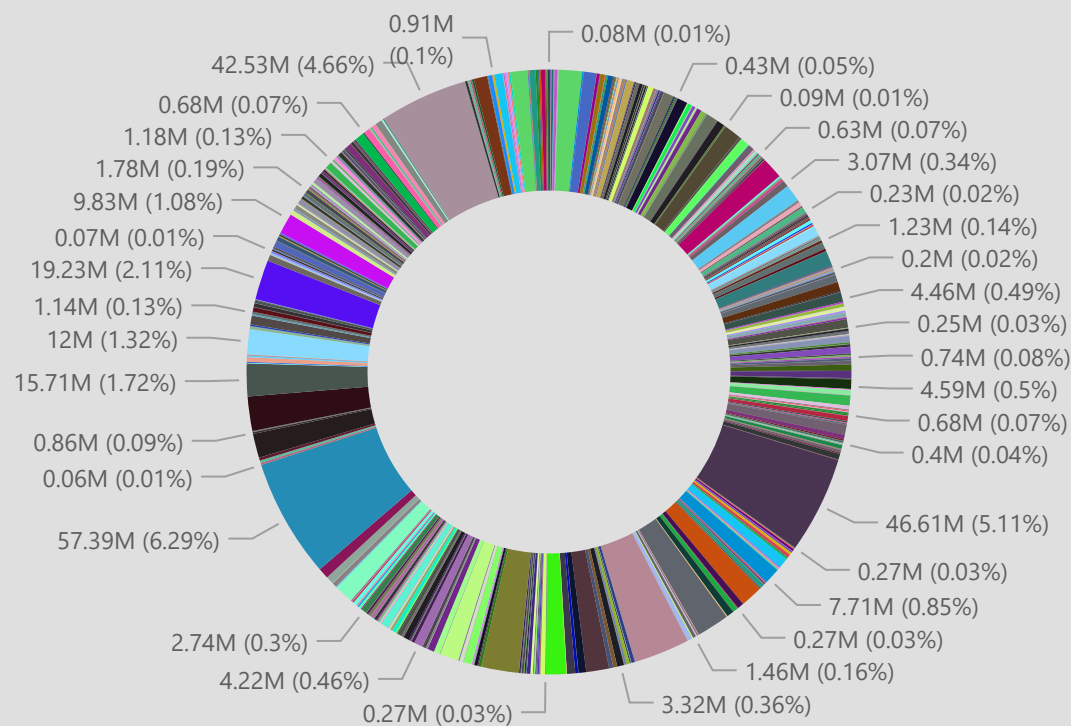
□ Top 5

☐ Top 10

☐ Top 20

☐ Top 100

Top N Customer



Name of Customer

- 10min interior nest

● 17 ECB

● 2D Architects

● A Cube Limited

● A Z M Shakhawat Hossain Dr.

● A.B.M. Badrul Amin

● A.H.Khan & Com

● A.K Azad

● A.K.M Akhtaruzzaman

● A.K.M Tanvir Hassan Niru Arch.

● A.S.M Hasan Zaheed

● A2A+ Partner

● Aadi BD Ltd.

● Aakash Development

←

Home

Territory Dashboard

→

Sales

399,322,282

Territory

27

Current ...

2022

Customer

All

Category

All

Product

Select all

FELINO trim s...

S45 BUILD IN ...

H1291 Graphit...

Current ...

All

Territory

All

Sub Category

All

Rank...

Top 5

Top 10

Top 20

Top 100

Top N Territory

Count of ...

0.00K

2.86K

ToRankTerritory

73M

56M

41M

18M

14M

Territory

Top N Customer

...

0.00M

26.57M

...

26.57M

12M

9.21M

6.68M

Name of Customer

Category wise Sales Ledger

Year	2022		Tot^
Territory	Qty. (Sft/Pcs)	Amount	Qty. (Sft/Pcs)
TA-99, Inter Company	54,735.74	14,526,151	54,735.74
MQS CTG	69.00	72,524	69.00
LI0095-LIGHT PRODUCTS-CFAL4020-15W 6000K	4.00	2,960	4.00
0	4.00	2,960	4.00
LI0171-LIGHT PRODUCTS-CFAL933-12W 5000K	2.00	2,896	2.00
0	2.00	2,896	2.00
LI0303-LIGHT PRODUCTS-2691-LED Graphite/Warm White LED 7W 3000K	2.00	3,192	2.00
0	2.00	3,192	2.00
LI0449-LIGHT PRODUCTS-9040/S	2.00	4,430	2.00
0	2.00	4,430	2.00
LI0533-LIGHT PRODUCTS-3 Watt G9 LED Bulb	4.00	792	4.00
Total	1,044,494.77	399,322,282	1,044,494.77

Total Sales and Customer Count by Month

Total Sales

Customer Count

43M

210

205

36M

218

44M

39M

181

28M

122

42M

186

17M

38M

167

37M

42M

157

32M

119

Month

←

Home

Stock Dashboard P2

Sales Qty
6.03M

Stock Qty
1.37M

Turnover Ratio
440.7%

Category

All

Sub-Cat

All

Stock Month

1

2

3

4

5

>

Distribution of Revenue			
ABC ?	X [Uniform Demand]	Y [Variable Demand]	Z [Uncertain Demand]
⊕ A [High Value]	1,543,429,288	329,421,012	256,649,138
⊕ B [Medium Value]	354,500	7,571,208	62,633,982
⊕ C [Less Value]	4,405	248,349	23,801,259
Total	1,543,788,194	337,240,568	343,084,379

Distribution of Stock (Qty)			
ABC ?	X [Uniform Demand]	Y [Variable Demand]	Z [Uncertain Demand]
⊕ A [High Value]	634,712.00	226,659.94	2,919.00
⊕ B [Medium Value]	5,742.67	54,875.68	2,094.45
⊕ C [Less Value]	11,561.81	143,828.18	28,090.02
Total	652,016.48	425,363.80	33,103.47

Select Year

☐ 2019

☐ 2020

☐ 2021

☐ 2022

Prod...

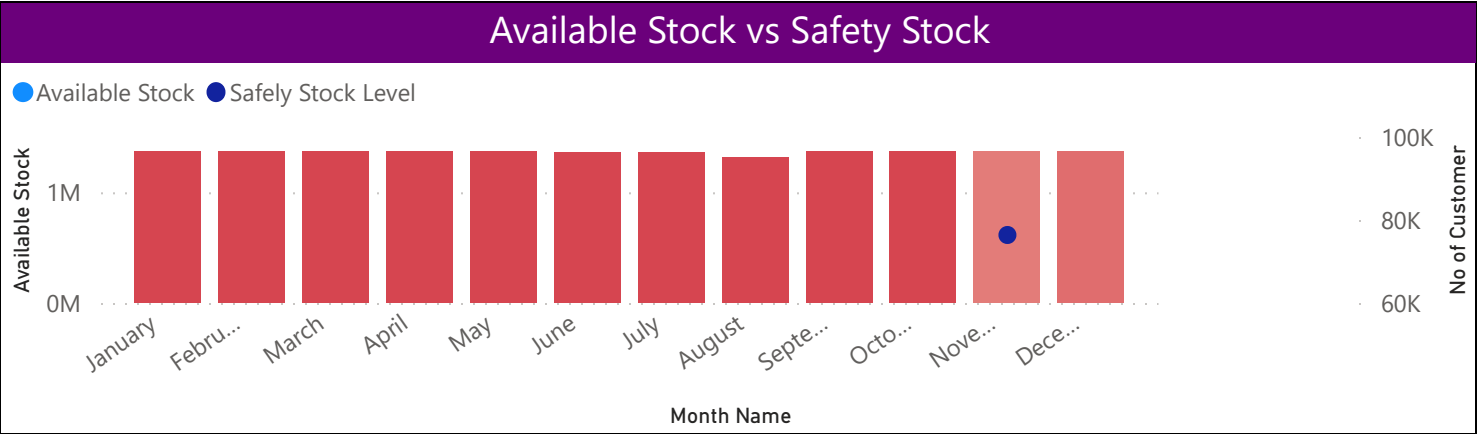
☐ Select all

☐ (Blank)

☐ FELINO t...

☐ S45 BUIL...

Inventory Turnover Ratio			
ABC ?	X [Uniform Demand]	Y [Variable Demand]	Z [Uncertain Demand]
⊕ A [High Value]	842.6%	266.3%	767.7%
⊕ B [Medium Value]	46.9%	25.4%	234.0%
⊕ C [Less Value]	145.2%	1.6%	36.6%
Total	823.3%	145.7%	113.6%



Sales
2,225,831,159

Carrying
4,809,705

Discount
35,805,296

Return
109,544,551

Other Income
618,290

Net Income
2,085,909,307₺

Current Year

- Select all
- (Blank)
- 2019
- 2020
- 2021

Current Month

- Select all
- (Blank)
- January
- February
- March
- April
- May
- June
- July
- August
- September
- October
- November
- December

Years

▼

All

▼

Month

▼

All

▼

Warehouse

▼

All

▼

Territory

▼

All

▼

Total Quantity

155,677

Item Code	Allocation Qty	Month	Warehouse
TI3417	154.67	November	01-ADN Bashundhara
TI3419	112.00	November	01-ADN Bashundhara
TI3424	101.33	November	01-ADN Bashundhara
TI3425	192.00	November	01-ADN Bashundhara
TI3426	64.00	November	01-ADN Bashundhara
TI3433	101.33	November	01-ADN Bashundhara
TI3434	144.00	November	01-ADN Bashundhara
TI3455	165.33	November	01-ADN Bashundhara
TI3457	112.00	November	01-ADN Bashundhara
WO1558	777.13	November	07- ADN Savar
WO1559	5.15	November	07- ADN Savar
BS1006-1/5	6.00	October	02-TechTrio
BS1006-2/5	6.00	October	02-TechTrio
Total	155,677.32		