

# Credit Card Transaction Report

Revenue  
**55M**

Interest  
**7.84M**

Amount  
**45M**

Count  
**656K**

Week\_start\_date  
All

Q4

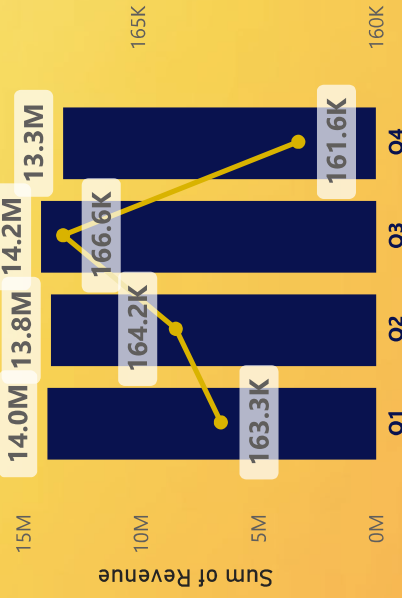
Q3

Q2

Q1

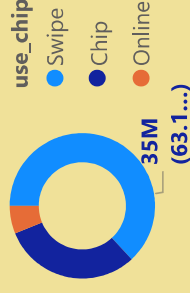
## QTR Revenue and Total Transaction Amount

Sum of Revenue Sum of total\_trans\_ct

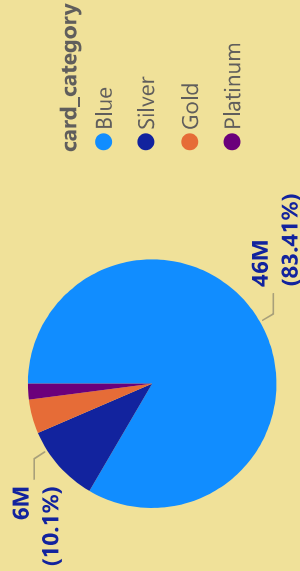


card_category	Sum of Revenue	Sum of total_trans_amt	Sum of interest_earned
Blue	46139398	36957875	64,95,887.74
Gold	2454072	2024078	3,73,784.16
Platinum	1135608	953314	1,61,629.05
Silver	5586332	4586746	8,12,081.28
Total	55315410	44522013	78,43,382.23

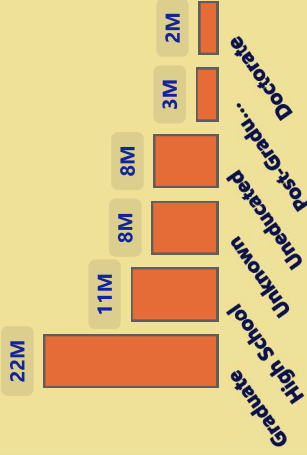
## Card Type by Revenue



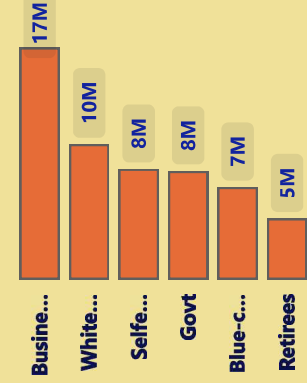
## Revenue per Card Type



## Revenue by Education



## Revenue per Job



## Revenue per Expenditure Type

