

INSURANCE RISK & CLAIM ANALYSIS

Select Measure

Total Policies

Total Policies

6792

Total Claim Amount

\$33.7M

Average of Claim Freq

0.5

Avg Claim Amount

\$5.0K



Male Count

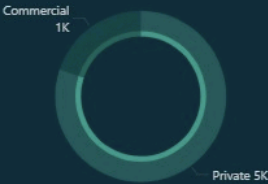
3.4K



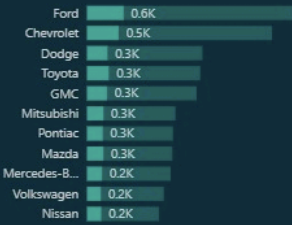
Female...

3.4K

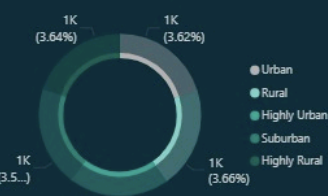
Total Policies by Car Use



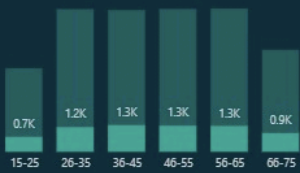
Total Policies by Car Make



Total Policies by Coverage Zone



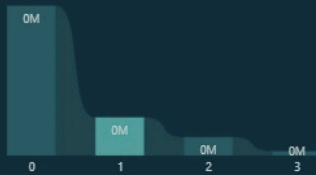
Total Policies by Age Group



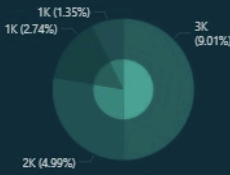
Total Policies by Car Year



Total Policies by Kids Driving



Total Policies by Education



Claim amount by Education & Marital Status

Education	Divorced	Married	Seperated	Single
Bachelors	\$3.1M	\$5.5M	\$1.6M	\$6.8M
High School	\$0.1M	\$1.5M	\$0.4M	\$7.2M
Masters	\$0.9M	\$1.7M	\$0.5M	\$2.2M
PhD	\$0.4M	\$0.7M	\$0.2M	\$1.1M
Total	\$4.4M	\$9.3M	\$2.7M	\$17.3M