

Modeling View Help Format Data / Drill

Power Query Editor

Transform Add Column View Tools Help

| | 1.2 Row ID | ABC Order Priority | 1.2 Discount | 1.2 Unit Price | 1.2 |
|----|------------|--------------------|--------------|----------------|-----|
| 1 | 18606 | Not Specified | 0.01 | 2.88 | |
| 2 | 20847 | High | 0.01 | 2.84 | |
| 3 | 23086 | Not Specified | 0.03 | 6.68 | |
| 4 | 23087 | Not Specified | 0.01 | 5.68 | |
| 5 | 23088 | Not Specified | 0 | 205.99 | |
| 6 | 23597 | Medium | 0.09 | 55.48 | |
| 7 | 25549 | Low | 0.08 | 120.97 | |
| 8 | 20228 | Not Specified | 0.02 | 500.98 | |
| 9 | 19483 | Low | 0.08 | 6.48 | |
| 10 | 24782 | High | 0.01 | 90.24 | |
| 11 | 24563 | Critical | 0.07 | 6.48 | |
| 12 | 24564 | Critical | 0.01 | 4.84 | |
| 13 | 24565 | Critical | 0.1 | 85.99 | |
| 14 | 21866 | High | 0.05 | 12.28 | |
| 15 | 20876 | Medium | 0.08 | 140.98 | |
| 16 | 20877 | Medium | 0.1 | 286.85 | |
| 17 | 22241 | Critical | 0.06 | 15.57 | |
| 18 | 21776 | Critical | 0.06 | 9.48 | |
| 19 | 23328 | High | 0.04 | 10.98 | |
| 20 | 24844 | Medium | 0.09 | 78.69 | |
| 21 | 24846 | Medium | 0.08 | 3.28 | |
| 22 | 24087 | Medium | 0.05 | 3.70 | |

Query Settings

▲ PROPERTIES

Name

Orders

All Properties

▲ APPLIED STEPS

Source

Navigation

Promoted Headers

Changed Type

Removed Top Rows

Promoted Headers1

Changed Type1

X Removed Blank Rows

File Home Insert Modeling View Help Format Data / Drill **Table tools**

Name Returns

Mark as date
table ▾

Structure

Calendars

Manage
relationships

Relationships

New
measureQuick
measureNew
columnNew
table

Calculations




< Back to report

Region

All

- ☐ Central
- ☐ East
- ☐ South
- ☐ West



Filters

Search

Filters on this visual

Region

is (All)

Add data fields here

Filters on this page

Add data fields here

Filters on all pages

Add data fields here

Visualizations



Field

Region

Drill through

Cross-report

Off

Keep all filters

On

Add drill-through field



Type here to search



File Home Insert Modeling View Help Format Data / Drill

Clipboard: Paste, Cut, Copy, Format painter

Data: Get data, Excel, Power BI datasets, SQL Server, Enter data, Recent sources

Queries: Transform data, Refresh data

Insert: New visual, Text box, More visuals

Calculations: New measure, Quick measure

Share: Publish

| Customer Name | Product Category | Region |
|-----------------------|------------------|---------|
| Aaron Davies Bruce | Furniture | West |
| Aaron Davies Bruce | Office Supplies | West |
| Aaron Day | Office Supplies | South |
| Aaron Day | Technology | South |
| Aaron Dillon | Furniture | Central |
| Aaron Dillon | Office Supplies | Central |
| Aaron Fuller Davidson | Furniture | East |
| Aaron Riggs | Furniture | West |
| Aaron Riggs | Office Supplies | West |
| Aaron Riggs | Technology | West |
| Aaron Shaffer | Office Supplies | West |
| Adam Barton | Furniture | Central |
| Adam Barton | Office Supplies | Central |
| Adam Barton | Technology | Central |
| Adam G Sawyer | Furniture | Central |
| Adam G Sawyer | Office Supplies | Central |
| Adam G Sawyer | Technology | Central |
| Adam McKinney | Office Supplies | East |
| Adam Saunders Gray | Furniture | West |
| Adam Saunders Gray | Office Supplies | West |
| Adam Saunders Gray | Technology | West |
| Alan Atkins | Office Supplies | South |
| Alan Briggs | Office Supplies | East |

Filters

Search

Filters on this visual

Customer Name
is (All)

Product Category
is (All)

Region
is (All)

Add data fields here

Filters on this page

Add data fields here

Visualizations



Values

- Customer Name
- Product Category
- Region

Drill through

Cross-report

Off

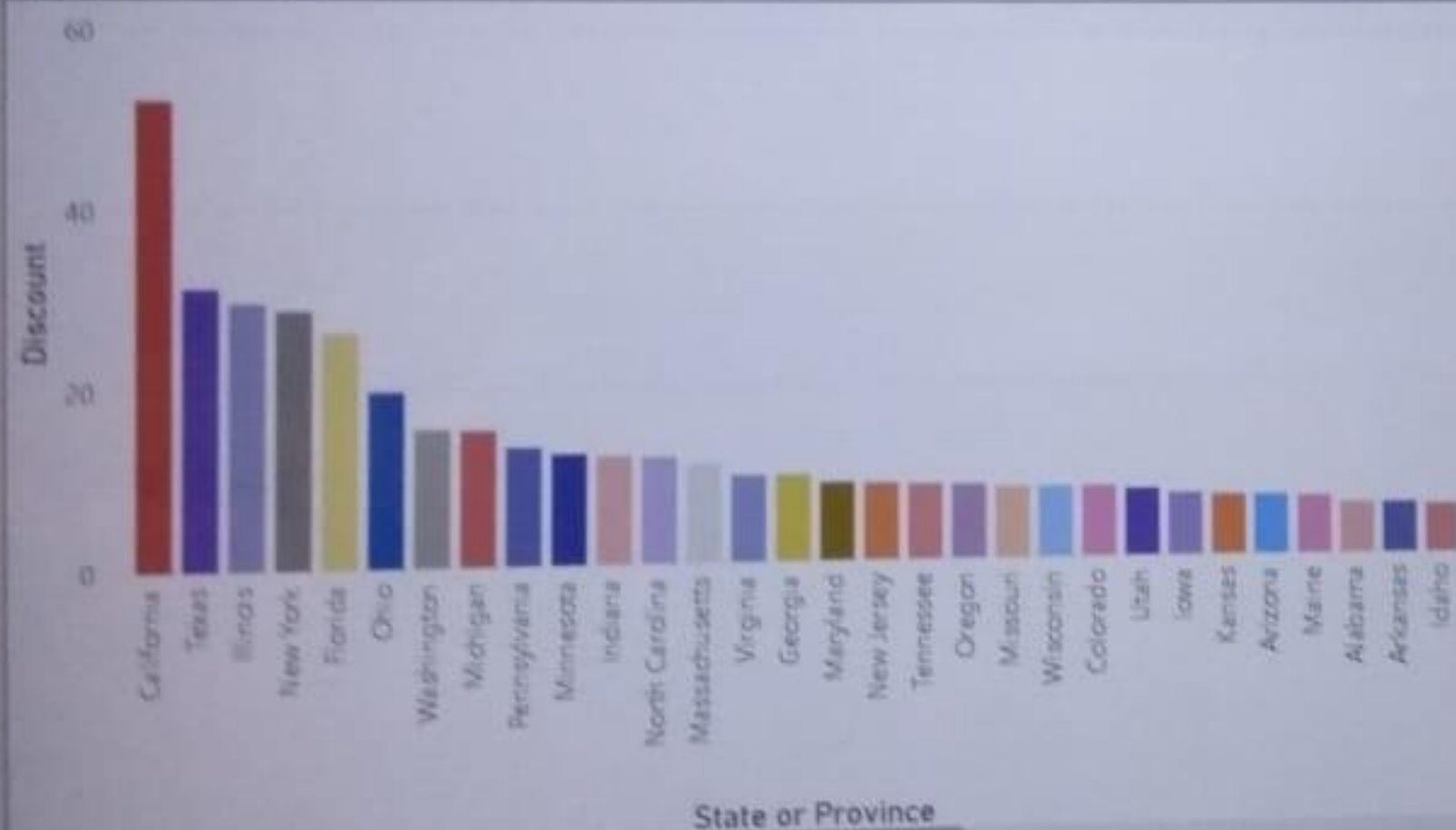
Keep all filters

Fields

Search

- Customer Name
- Product Category
- Region
- ...

File Home Insert Modeling View Help Format Data / Drill

[Back to report](#) | **DISCOUNT** BY STATE OR PROVINCE

Filters

Search

Filters on this visual

Discount
is (All)State or Province
is (All)

Add data fields here

Filters on this page

Add data fields here

Filters on all pages

Add data fields here

Visualizations



Search

General

X axis

On

Y axis

On

Data colors

Data labels

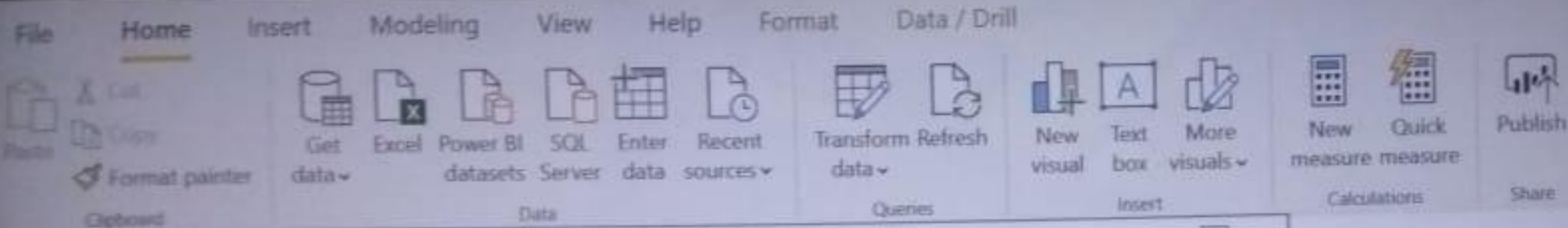
Off

Plot area

Fields

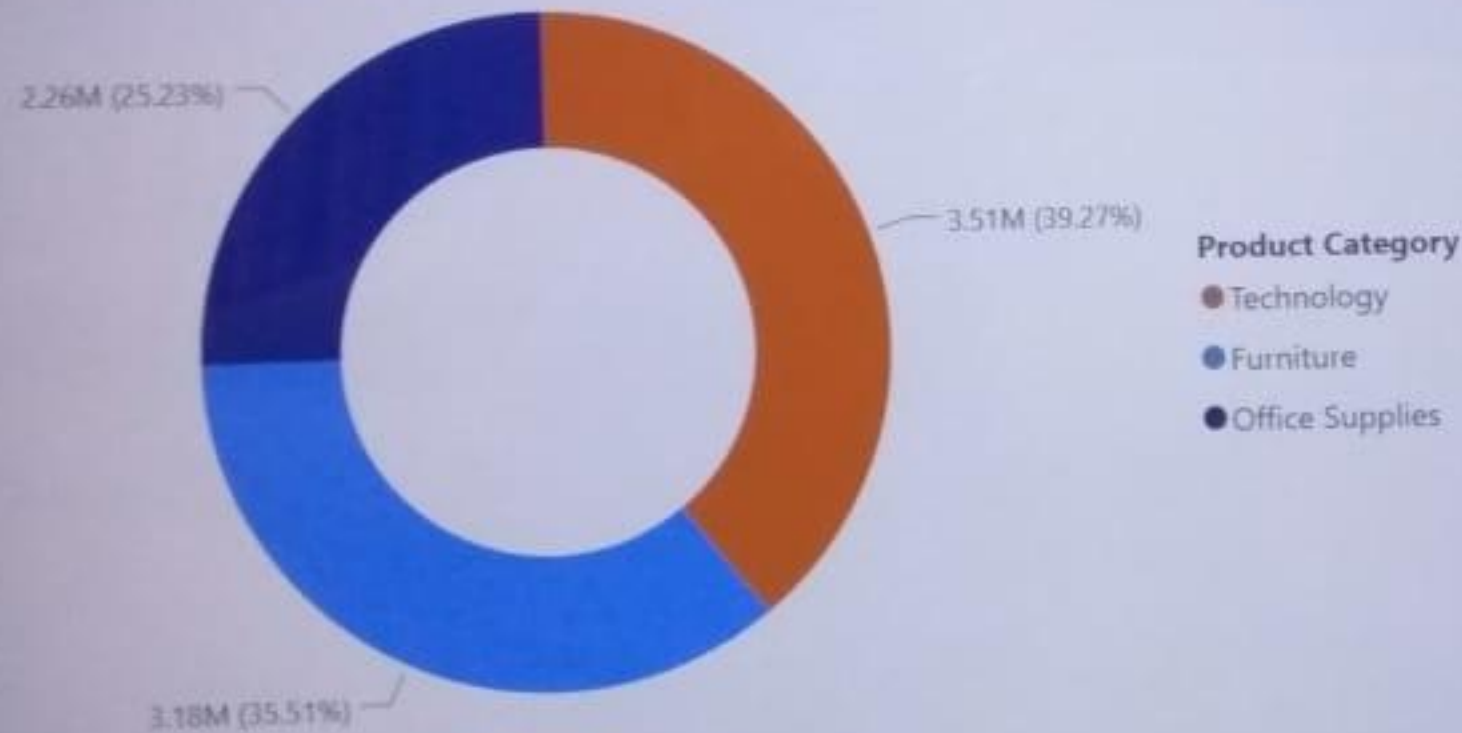
Search

- ☐ Customer
- ☐ Customer S
- ☒ Discount
- ☐ Order Date
- ☐ Order ID
- ☐ Order Prior
- ☐ Postal Code
- ☐ Product Ba
- ☐ Product Ca
- ☐ Product Co
- ☐ Product S
- ☐ Profit
- ☐ Quantity
- ☐ Region
- ☐ Row ID
- ☐ Sales



< Back to report

SALES BY PRODUCT CATEGORY



Filters

Search

Filters on this visual

Product Category is (All)

Sales is (All)

Add data fields here


Filters on this page

Add data fields here

Filters on all pages

Add data fields here

Visualizations



Legend

Product Category

Details

Add data fields here

Values

Sales

Tooltips

Add data fields here

Fields

Search

