

FIFA World Cup Analysis

Presented by
Sai Krishna Tandasi



Contents

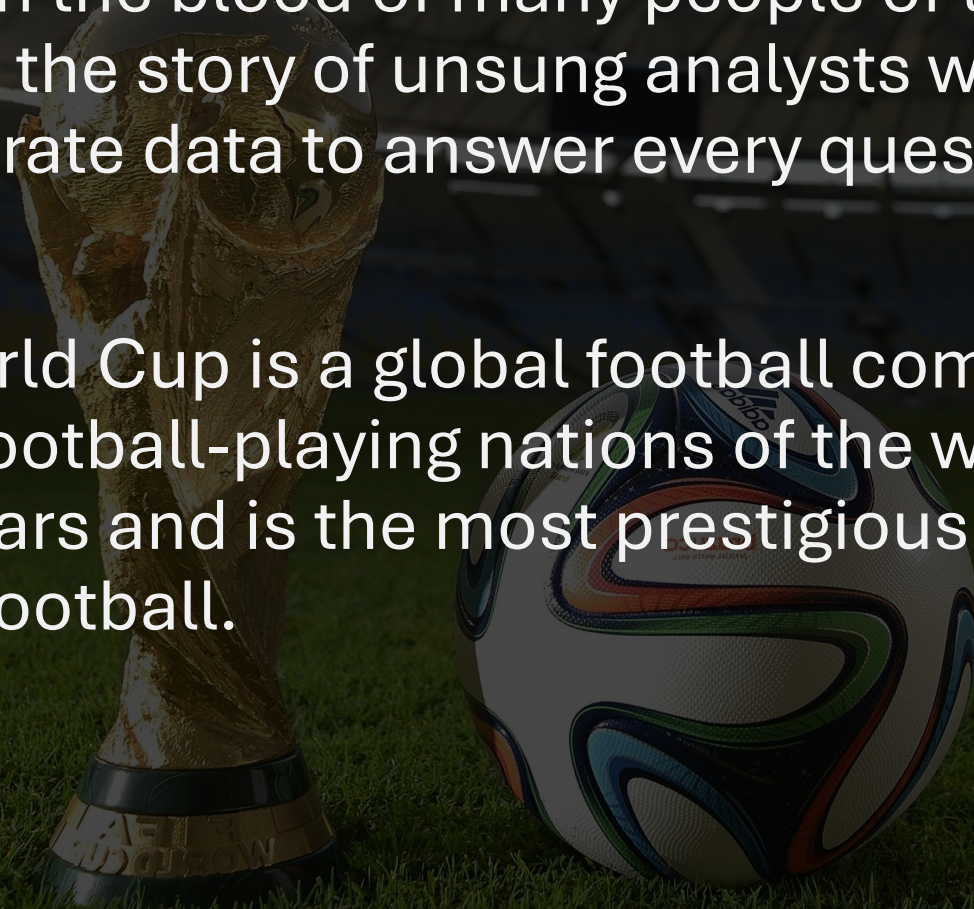
- Introduction
- Process
- Dashboard
- Insights
- Conclusion



Introduction

With FIFA is in the blood of many people of the world. You are tasked to tell the story of unsung analysts who put great efforts to provide accurate data to answer every question of fans.

The FIFA World Cup is a global football competition contested by the various football-playing nations of the world. It is contested every four years and is the most prestigious and important trophy in the sport of football.



Process

Data Understanding

- Understood the data and found Key Performance Indicators (KPIs) of the data

Data Cleaning

- Removed unnecessary columns which have no impact in KPIs
- Excel, Power Query

Data Analysis

- Derived dominant categories in each KPI(Area and Production) with various filters
- Derived some key visual insights
- Python, Pandas, Seaborn

Uncovering Insights

- Created visual Dashboards showing the impact of various sectors influencing the KPIs
- Microsoft Power BI

Dashboard

FIFA World Cup Analysis

Year

All

Total Matches

836

Total Attendance

38M

Goals Scored

2414

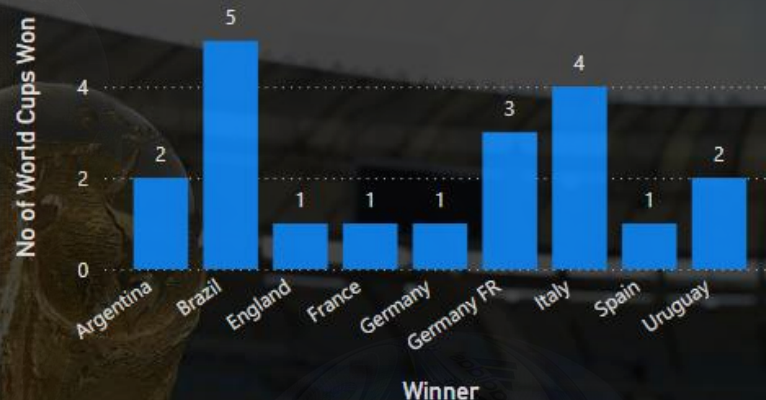
Total Players

7635

Top 10 Players by Goals Scored

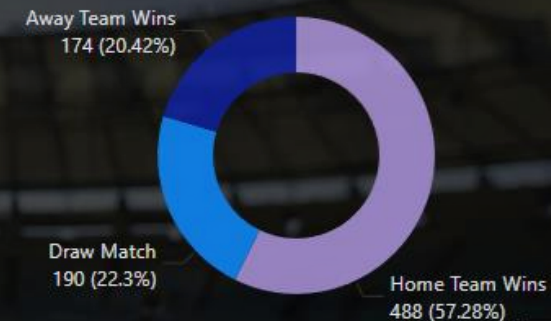


Country Wise World Cups Won



Distribution on Winning Type

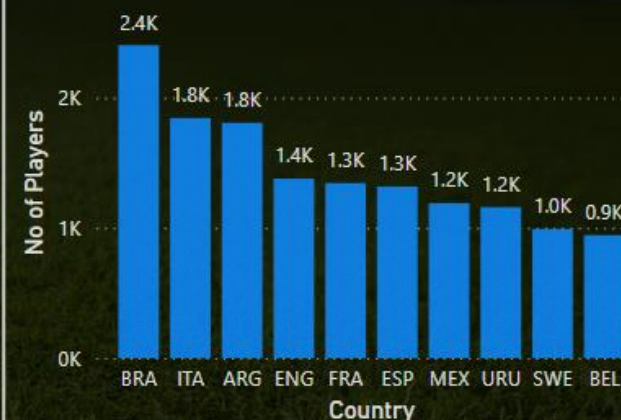
Home Team Wins Draw Match Away Team Wins



Sum of Attendance by Year



Top 10 Countries with more Players



Conclusion

The World Cup's Growth: From humble beginnings in 1930 with just 13 teams, the tournament has exploded to 32 teams today, reflecting its soaring global popularity!

Goal-Scoring Evolution: While total goals per tournament have seen highs of 171, the average goals per match has taken a nosedive from 4+ in the 1950s to 2.5 today. Is it tactics or just tighter defense?

Brazil's Reign: The Selecao leads with 5 World Cup titles, but underdogs are nipping at their heels. Upsets have increased by 30% since the 1980s, adding a dose of unpredictability!

The 12th Man: Home teams enjoy a massive advantage, scoring an average of 1.8 goals per match compared to just 1.02 for away teams.

Player Legends: From Miroslav Klose's record 16 goals to Lothar Matthäus' 25 appearances, the data highlights the legends who've left their mark on the tournament.

