

ELVA

SALES REPORT: PERIOD1 VS PERIOD2

₹42.60 Cr
Formatted Gro...

6117
Total Pcs (P1)

95.42K
AvgBill_P1

Incentive C...
DJ+ ▾

Type of Store
All ▾

₹23.64 Cr
Formatted Gro...

3366
Total Pcs (P2)

112.98K
AvgBill_P2

78.52K
AvgUnitPrice (...)

92.88K
AvgUnitPrice (...)

94
Store Count (...)

98
Store Count (P2)


54.35%
Margin % (P1)

53.02%
Margin % (P2)

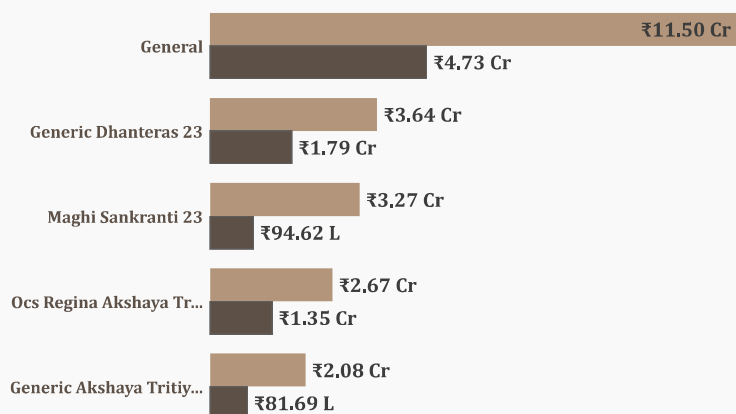
16.56 Kg
Metal Wt (P1)

8.63 Kg
Metal Wt (P2)

Gross Amount (P1) and Gross Amount (P2) by Store Name



Gross Amount (P1) and Gross Amount (P2) by Collection



Period 1

09-02-2024 ▾ 25-05-2024 ▾

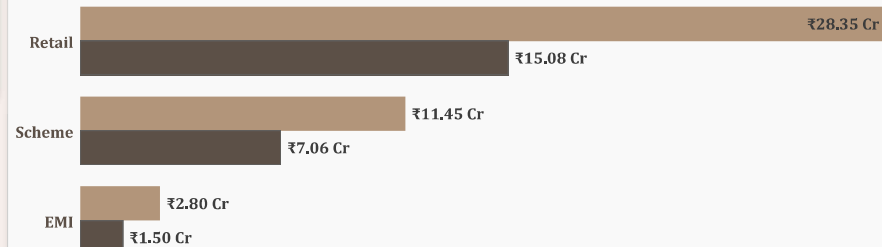


Period 2

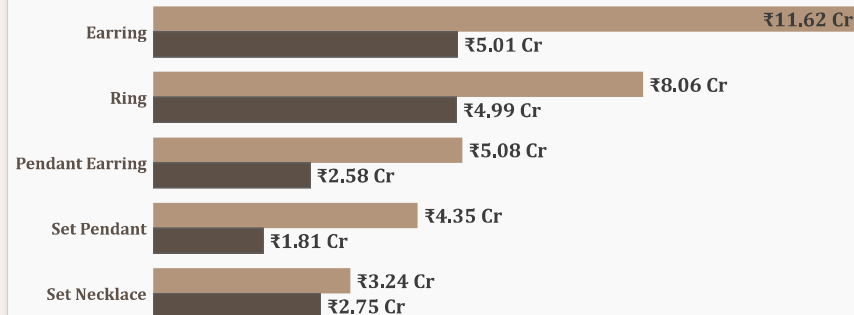
30-03-2025 ▾ 18-05-2025 ▾



Gross Amount (P1) and Gross Amount (P2) by Sale Type



Gross Amount (P1) and Gross Amount (P2) by Product Category



Gross Amount (P1) and Gross Amount (P2) by Brand and Sub Brand

