

HOTEL REVENUE

Filter by city

All

Filter by room_type

All

Filter by month

2022-05

2022-06

2022-07

Filter by weeknum

19

20

21

22

23

24

25

26

27

28

29

30

31

Revenue

2bn

REPAR

7.34K

Occupancy%

57,79 %

WOW Change



-1,00

WOW Change



-1,00

WOW Change



-1,00

ADR

12,70K

DSRN

18,55M

Realization%

70,14 %

WOW Change



-1,00

WOW Change



-1,00

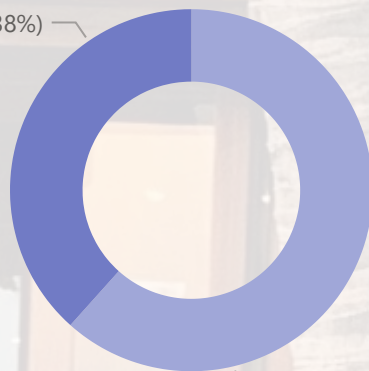
WOW Change



0,00

Revenue by category

1bn (38,38%)



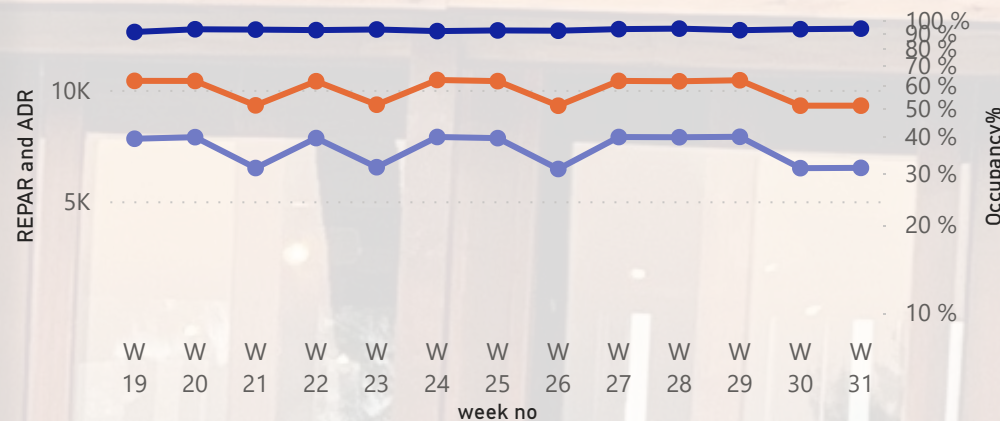
category

Luxury

Business

Trend by key_Metrics

REPAR ADR Occupancy%



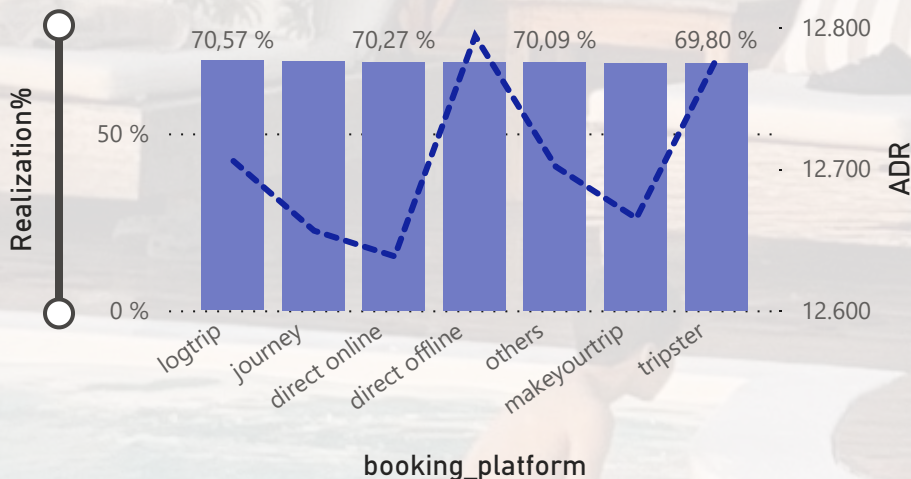
day_type	Occupancy%	Realization%	ADR	REPAR
weekday	55,85 %	69,94 %	12.682,41	7082,53
weekend	62,64 %	70,59 %	12.725,49	7971,63
Total	57,79 %	70,14 %	12.695,75	7336,56

Property by key_Metrics

property_id	property_name	city	Revenue	REPAR	ADR	Avg_Rating	Occupancy%	Cancellation%	Realization%	DSRN	DURN	DBRN
19558	Atliq Grands	Bangalore	54M	5,53K	12,47K	23,67	44,33 %	24,49 %	70,06 %	0,59M	33,23	0,05K
17564	Atliq Seasons	Mumbai	65M	7,40K	16,60K	22,96	44,57 %	24,81 %	70,59 %	0,72M	30,52	0,04K
18559	Atliq Exotica	Hyderabad	47M	4,06K	9,11K	23,30	44,57 %	24,33 %	70,57 %	0,52M	40,26	0,06K
17562	Atliq Bay	Mumbai	51M	6,80K	15,17K	23,66	44,86 %	25,44 %	69,60 %	0,56M	25,91	0,04K
18563	Atliq Palace	Hyderabad	44M	5,01K	9,48K	30,73	52,89 %	26,00 %	69,57 %	0,49M	35,69	0,05K
17560	Atliq City	Mumbai	87M	7,76K	14,63K	30,36	53,07 %	25,12 %	69,51 %	0,95M	45,37	0,07K
19561	Atliq Blu	Bangalore	72M	6,77K	12,72K	30,79	53,25 %	24,64 %	69,80 %	0,79M	43,48	0,06K
18558	Atliq Grands	Hyderabad	46M	5,51K	10,33K	30,65	53,38 %	25,07 %	69,73 %	0,50M	33,87	0,05K
16562	Atliq Bay	Delhi	56M	6,25K	11,71K	30,66	53,40 %	25,24 %	69,34 %	0,61M	36,29	0,05K
19563	Atliq Palace	Bangalore	68M	6,77K	12,67K	30,19	53,42 %	25,36 %	69,50 %	0,74M	40,84	0,06K
17558	Atliq Grands	Mumbai	74M	7,95K	14,84K	30,51	53,60 %	25,67 %	69,91 %	0,81M	38,22	0,05K
16560	Atliq City	Delhi	54M	6,28K	11,71K	30,13	53,61 %	24,03 %	71,20 %	0,60M	36,26	0,05K
19559	Atliq Exotica	Bangalore	59M	6,85K	12,75K	30,44	53,73 %	24,54 %	70,76 %	0,65M	36,12	0,05K
18561	Atliq Blu	Hyderabad	55M	5,68K	8,68K	42,47	65,46 %	24,27 %	70,36 %	0,61M	49,29	0,07K
19560	Atliq City	Bangalore	81M	8,96K	13,68K	42,84	65,53 %	26,46 %	69,00 %	0,89M	44,77	0,06K
19562	Atliq Bay	Bangalore	81M	9,31K	14,18K	42,79	65,66 %	24,29 %	70,47 %	0,89M	44,42	0,06K
Total			1688M	7,34K	12,70K	36,19	57,79 %	24,84 %	70,14 %	18,55M	1.024,64	1,46K

Realization% and ADR by booking_platform

Realization% ADR



ADR-Average Daily Rating, REPAR-Revenue Per Available Room, DSRN-Daily Sellable Rooms, DURN-Daily Utilized Room Nights, DBRN -Daily Booked Room Nights

Revenue by week no and category

category ● Business ● Luxury

