

Sales Dashboard

05-01-2022

29-12-2022

Botswana

South Africa



₹ 9.07M

Revenue



₹ 1.12M

Total Profit



10

Brands



15

Models

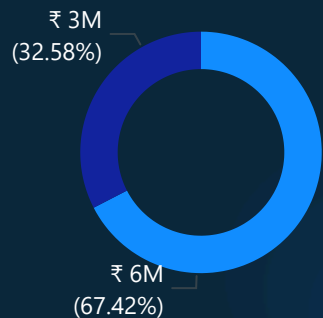


347

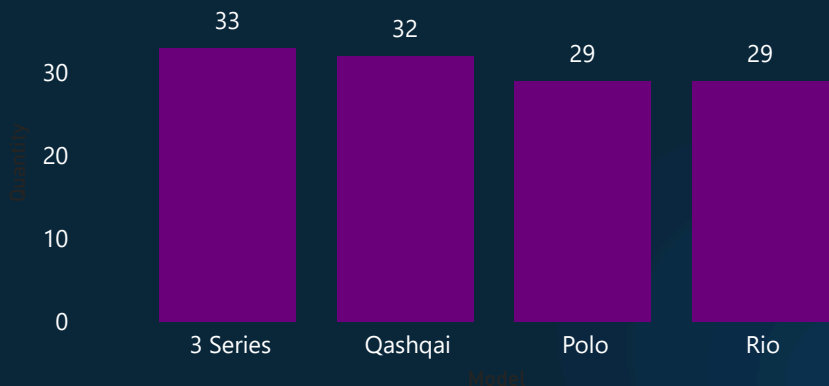
Cars Sold

Revenue by Country

● Botswana ● South Africa

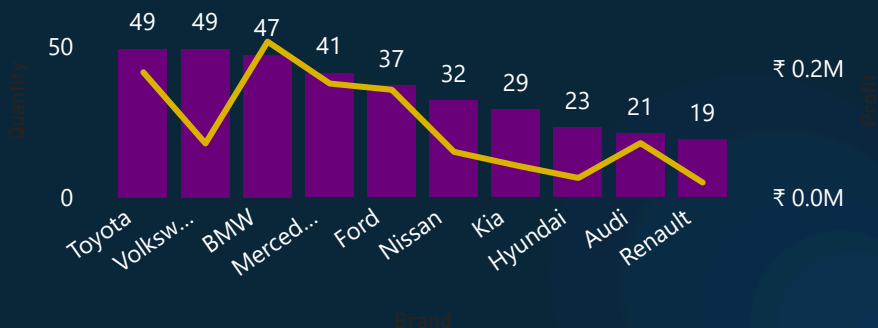


Quantity by Model



Quantity and Profit by Brand

● Quantity ● Profit



Revenue and Quantity by City and Country



Profit and Quantity diverged the most when the Brand was BMW, when Profit were 241453 higher than Quantity.

Revenue for Botswana (₹ 61,16,000) was higher than South Africa (₹ 29,55,000).

Total Quantity was higher for Botswana (236) than South Africa (111).

Kgosi Car Dealership in Country Botswana made up 14.12% of Quantity.

Average Quantity was higher for South Africa (37) than Botswana (33.71).

Sales Dashboard

05-01-2022

29-12-2022

Botswana

South Africa

Key influencers

Top segments

What influences Total Profit to Increase ?

When...

...the average of Total Profit increases by

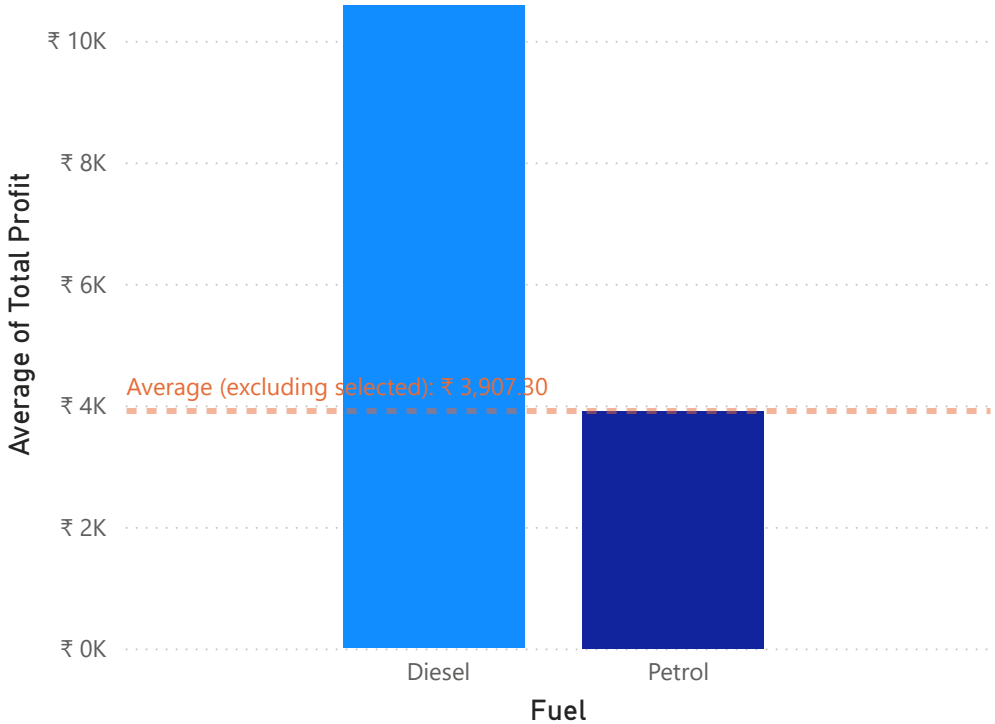
Fuel is Diesel

₹ 6.67K

EngineSize (L) goes up 0.49

₹ 1.33K

← Total Profit is more likely to increase when Fuel is Diesel than otherwise (on average).



☐ Only show values that are influencers