

# Cucumber Report

05-Mar-2023, 5:23:07 PM

Start : Mar 05, 5:23:04.758 PM

End : Mar 05, 5:23:05.363 PM

Duration : 0.605 s

Features

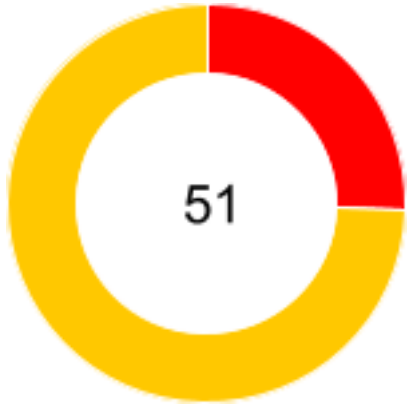
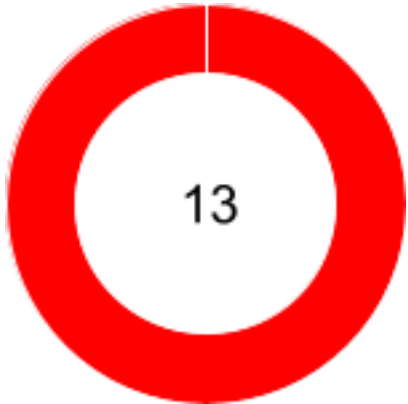
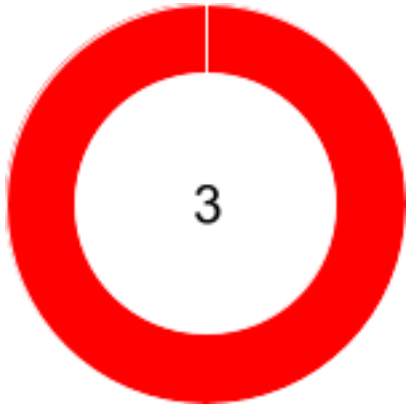
Scenarios

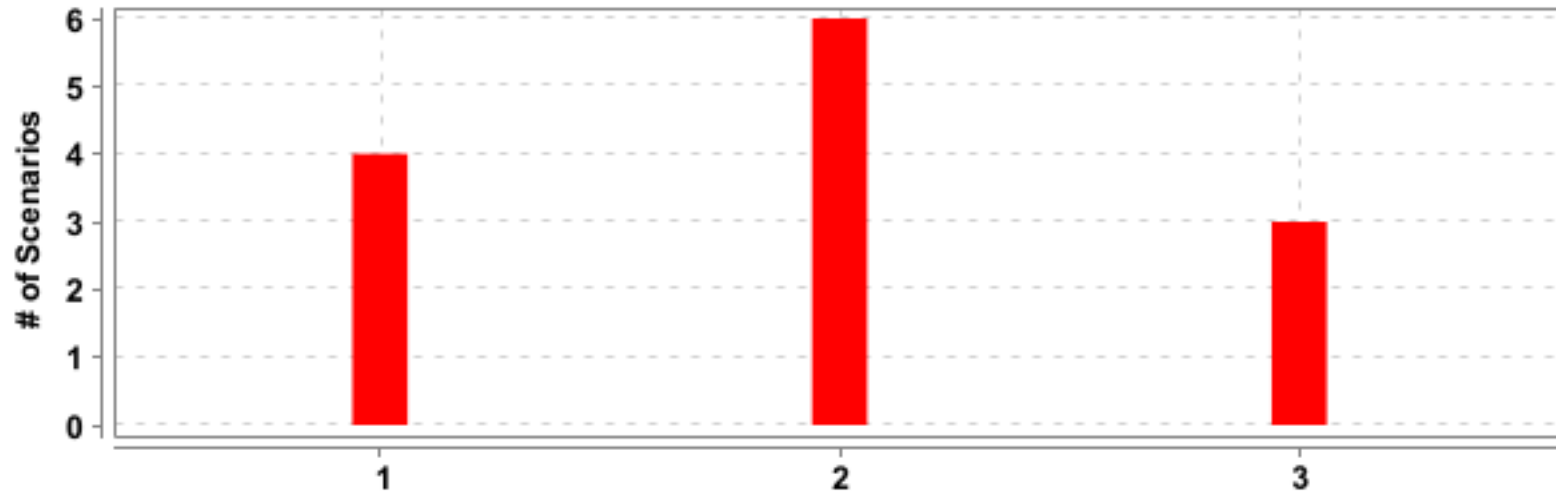
Steps

PASSED - 0  
FAILED - 3  
SKIPPED - 0

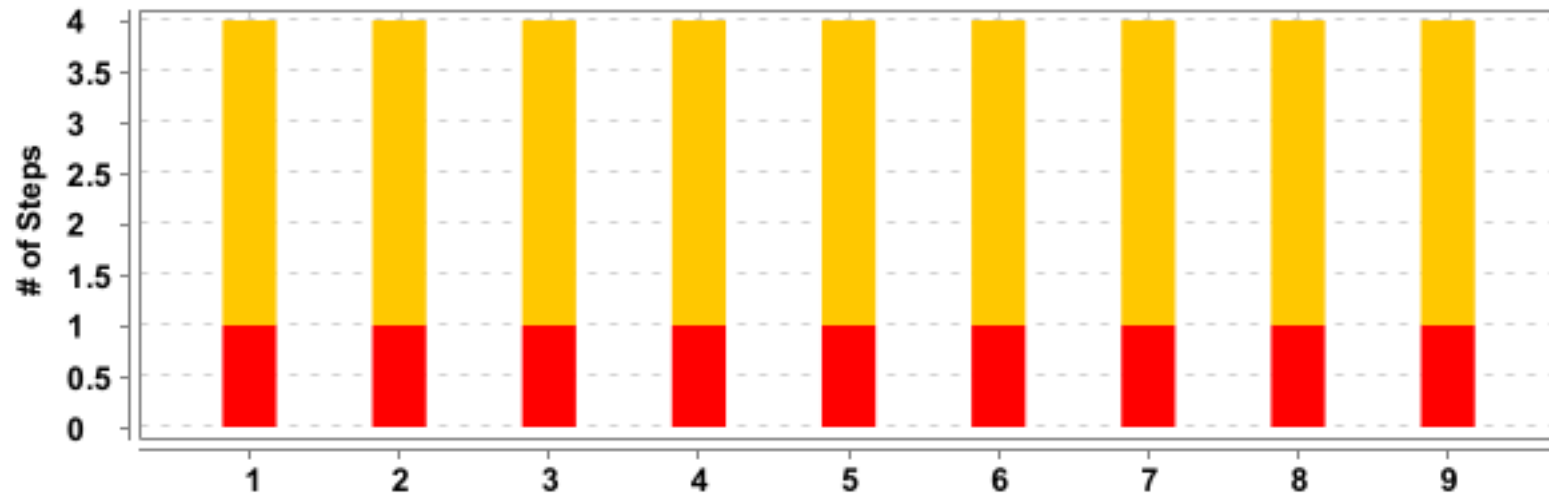
PASSED - 0  
FAILED - 13  
SKIPPED - 0

PASSED - 0  
FAILED - 13  
SKIPPED - 38

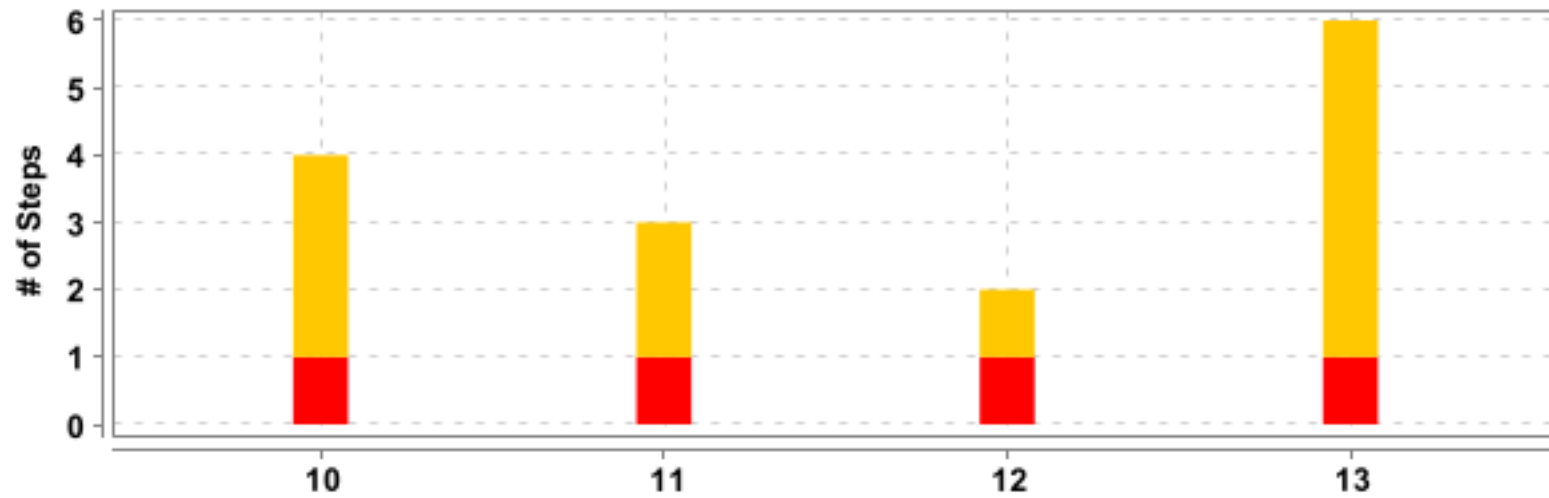




#	Feature Name	T	P	F	S	Duration
1	<u>Account Page Feature</u>	4	0	4	0	0.605 s
2	<u>Contact Us Feature</u>	6	0	6	0	0.225 s
3	<u>Login page feature</u>	3	0	3	0	0.071 s


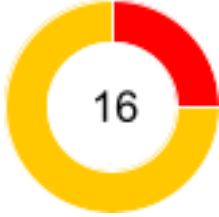


#	Feature Name	Scenario Name	T	P	F	S	Duration
1	<u>Account Page Feature</u>	<u>Accounts page title</u>	4	0	1	3	0.076 s
2	<u>Account Page Feature</u>	<u>Accounts section count</u>	4	0	1	3	0.014 s
3	<u>Account Page Feature</u>	<u>Accounts page title</u>	4	0	1	3	0.007 s
4	<u>Account Page Feature</u>	<u>Accounts section count</u>	4	0	1	3	0.065 s
5	<u>Contact Us Feature</u>	<u>Contact Us scenario with different set of data</u>	4	0	1	3	0.015 s
6	<u>Contact Us Feature</u>	<u>Contact Us scenario with different set of data</u>	4	0	1	3	0.016 s
7	<u>Contact Us Feature</u>	<u>Contact Us scenario with different set of data</u>	4	0	1	3	0.016 s
8	<u>Contact Us Feature</u>	<u>Contact Us scenario with different set of data</u>	4	0	1	3	0.022 s
9	<u>Contact Us Feature</u>	<u>Contact Us scenario with different set of data</u>	4	0	1	3	0.017 s

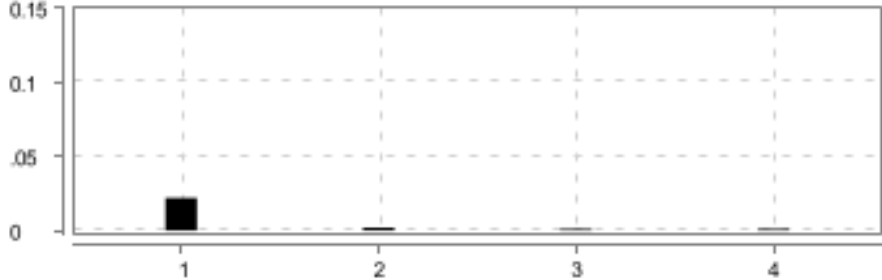



#	Feature Name	Scenario Name	T	P	F	S	Duration
10	<u>Contact Us Feature</u>	<u>Contact Us scenario with different set of data</u>	4	0	1	3	0.009 s
11	<u>Login page feature</u>	<u>Login page title</u>	3	0	1	2	0.008 s
12	<u>Login page feature</u>	<u>Forgot Password link</u>	2	0	1	1	0.005 s
13	<u>Login page feature</u>	<u>Login with correct credentials</u>	6	0	1	5	0.012 s

**(F)- Account Page Feature**

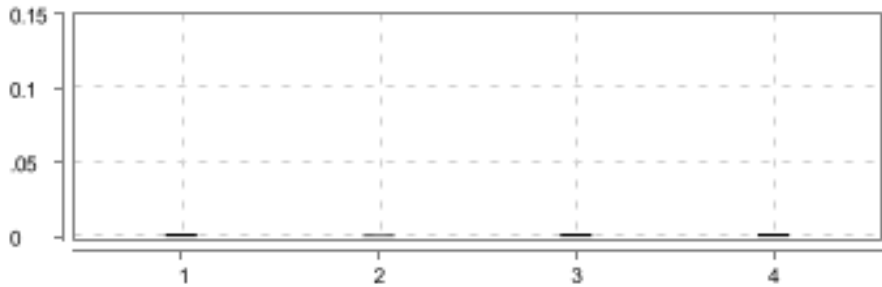

<b>FAILED</b>	<b>DURATION - 0.605 s</b>	Scenarios		Steps	
/ 5:23:04.758 PM // 5:23:05.363 PM /		Total - 4	4	Total - 16	16
		Pass - 0		Pass - 0	
		Fail - 4		Fail - 4	
		Skip - 0		Skip - 12	

**(S)- Accounts page title**

<b>FAILED</b>	<b>DURATION - 0.076 s</b>		Steps	
/ 5:23:04.767 PM // 5:23:04.843 PM /			Total - 4	
Account Page Feature			Pass - 0	
@accounts			Fail - 1	
			Skip - 3	

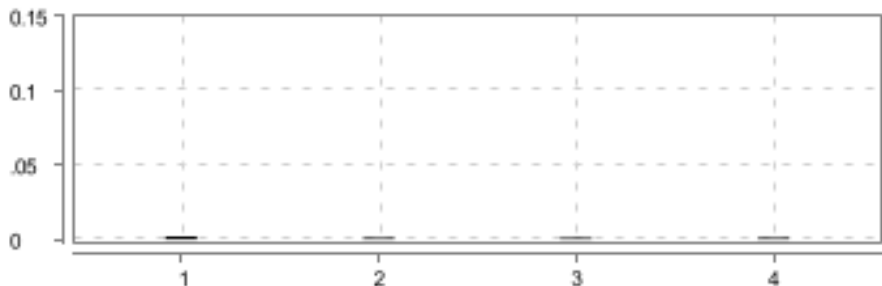
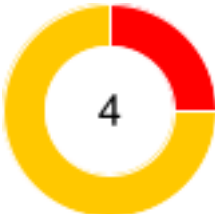
#	Step / Hook Details		Status	Duration
1	Given - Given user has already logged in to application		FAILED	0.022 s
	username	password		
	dec2020secondbatch@gmail.com	Selenium@12345		
	Step undefined			
2	Given - Given user is on Accounts page		SKIPPED	0.002 s
3	When - When user gets the title of the page		SKIPPED	0.001 s
4	Then - Then page title should be "My account - My Store"		SKIPPED	0.001 s

**(S)- Accounts section count**

<b>FAILED</b>	DURATION - 0.014 s		<b>Steps</b> Total - 4 Pass - 0 Fail - 1 Skip - 3	
/ 5:23:04.899 PM // 5:23:04.913 PM /				
Account Page Feature				
@accounts				

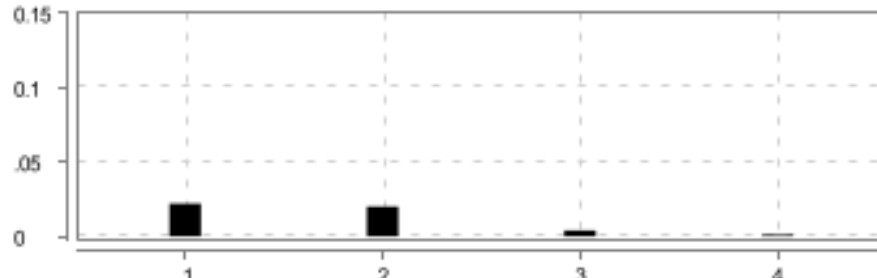
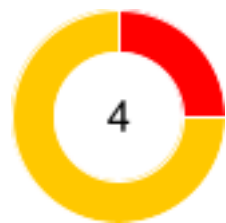
#	Step / Hook Details	Status	Duration						
1	Given - Given user has already logged in to application	FAILED	0.002 s						
	<table><tr><td>username</td><td>password</td></tr><tr><td>dec2020secondbatch@gmail.com</td><td>Selenium@12345</td></tr></table>			username	password	dec2020secondbatch@gmail.com	Selenium@12345		
	username			password					
	dec2020secondbatch@gmail.com			Selenium@12345					
Step undefined									
2	Given - Given user is on Accounts page	SKIPPED	0.001 s						
3	Then - Then user gets accounts section	SKIPPED	0.002 s						
	<table><tr><td>ORDER HISTORY AND DETAILS</td></tr><tr><td>MY CREDIT SLIPS</td></tr><tr><td>MY ADDRESSES</td></tr><tr><td>MY PERSONAL INFORMATION</td></tr><tr><td>MY WISHLISTS</td></tr><tr><td>Home</td></tr></table>			ORDER HISTORY AND DETAILS	MY CREDIT SLIPS	MY ADDRESSES	MY PERSONAL INFORMATION	MY WISHLISTS	Home
	ORDER HISTORY AND DETAILS								
	MY CREDIT SLIPS								
	MY ADDRESSES								
	MY PERSONAL INFORMATION								
	MY WISHLISTS								
Home									
4	And - And accounts section count should be 6	SKIPPED	0.002 s						

**(S)- Accounts page title**

<b>FAILED</b>	DURATION - 0.007 s		<b>Steps</b> Total - 4 Pass - 0 Fail - 1 Skip - 3	
/ 5:23:05.275 PM // 5:23:05.282 PM /				
Account Page Feature				
@accounts				


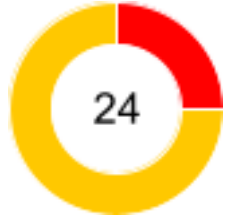
#	Step / Hook Details	Status	Duration				
1	Given - Given user has already logged in to application	FAILED	0.002 s				
	<table><tr><td>username</td><td>password</td></tr><tr><td>dec2020secondbatch@gmail.com</td><td>Selenium@12345</td></tr></table>			username	password	dec2020secondbatch@gmail.com	Selenium@12345
	username			password			
	dec2020secondbatch@gmail.com			Selenium@12345			
Step undefined							
2	Given - Given user is on Accounts page	SKIPPED	0.001 s				
3	When - When user gets the title of the page	SKIPPED	0.001 s				
4	Then - Then page title should be "My account - My Store"	SKIPPED	0.001 s				

**(S)- Accounts section count**

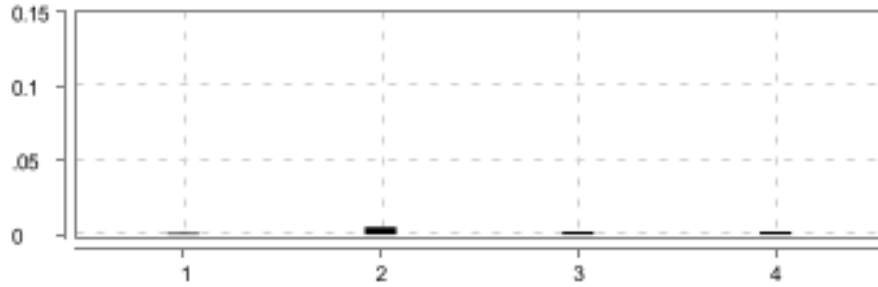

FAILED		DURATION - 0.065 s			Steps Total - 4 Pass - 0 Fail - 1 Skip - 3			
/ 5:23:05.298 PM // 5:23:05.363 PM /								
Account Page Feature								
@accounts								

#	Step / Hook Details	Status	Duration	
1	Given - Given user has already logged in to application	FAILED	0.022 s	
	username			password
	dec2020secondbatch@gmail.com			Selenium@12345
	Step undefined			
2	Given - Given user is on Accounts page	SKIPPED	0.020 s	
3	Then - Then user gets accounts section	SKIPPED	0.004 s	
	ORDER HISTORY AND DETAILS			
	MY CREDIT SLIPS			
	MY ADDRESSES			
	MY PERSONAL INFORMATION			
	MY WISHLISTS			
	Home			
4	And - And accounts section count should be 6	SKIPPED	0.001 s	

**(F)- Contact Us Feature**

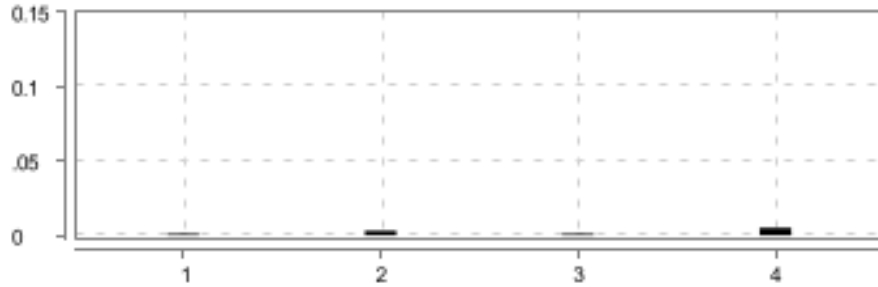

<b>FAILED</b>	<b>DURATION - 0.225 s</b>	Scenarios		Steps	
/ 5:23:04.945 PM // 5:23:05.170 PM /		Total - 6		Total - 24	
		Pass - 0		Pass - 0	
		Fail - 6		Fail - 6	
		Skip - 0		Skip - 18	

**(S)- Contact Us scenario with different set of data**

<div>FAILED</div> <div>DURATION - 0.015 s</div>			Steps	<div>Total - 4</div> <div>Pass - 0</div> <div>Fail - 1</div> <div>Skip - 3</div>	
/ 5:23:04.947 PM // 5:23:04.962 PM /					
Contact Us Feature					

#	Step / Hook Details	Status	Duration
1	Given - Given user navigates to contact us page	FAILED	0.001 s
	Step undefined		
2	When - When user fills the form from given sheetname "contactus" and rownumber 0	SKIPPED	0.005 s
3	And - And user clicks on send button	SKIPPED	0.002 s
4	Then - Then it shows a successful message "Your message has been successfully sent to our team."	SKIPPED	0.002 s

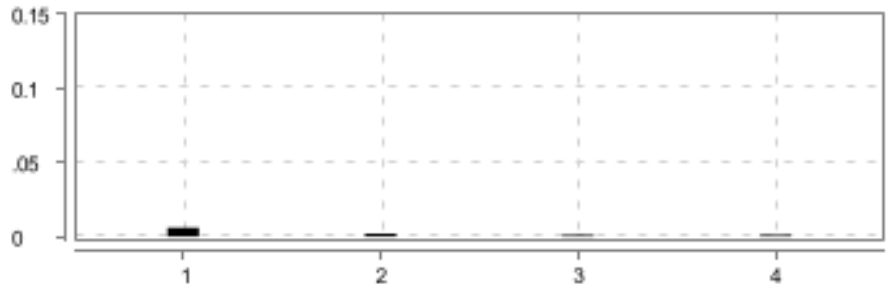
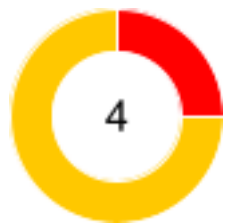
**(S)- Contact Us scenario with different set of data**

<div>FAILED</div> <div>DURATION - 0.016 s</div>			Steps	<div>Total - 4</div> <div>Pass - 0</div> <div>Fail - 1</div> <div>Skip - 3</div>	
/ 5:23:04.992 PM // 5:23:05.008 PM /					
Contact Us Feature					



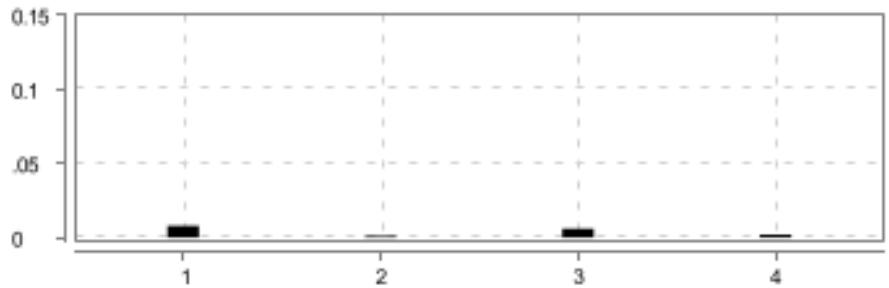
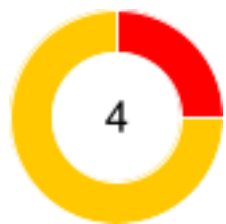
#	Step / Hook Details	Status	Duration
1	Given - Given user navigates to contact us page Step undefined	FAILED	0.001 s
2	When - When user fills the form from given sheetname "contactus" and rownumber 1	SKIPPED	0.003 s
3	And - And user clicks on send button	SKIPPED	0.001 s
4	Then - Then it shows a successful message "Your message has been successfully sent to our team."	SKIPPED	0.005 s

**(S)- Contact Us scenario with different set of data**

<b>FAILED</b>	<b>DURATION - 0.016 s</b>		<b>Steps</b> Total - 4 Pass - 0 Fail - 1 Skip - 3	
/ 5:23:05.029 PM // 5:23:05.045 PM /				
Contact Us Feature				

#	Step / Hook Details	Status	Duration
1	Given - Given user navigates to contact us page Step undefined	FAILED	0.006 s
2	When - When user fills the form from given sheetname "contactus" and rownumber 2	SKIPPED	0.002 s
3	And - And user clicks on send button	SKIPPED	0.001 s
4	Then - Then it shows a successful message "Your message has been successfully sent to our team."	SKIPPED	0.001 s

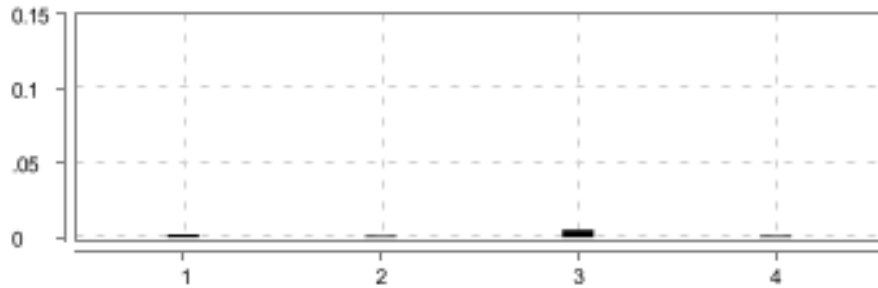
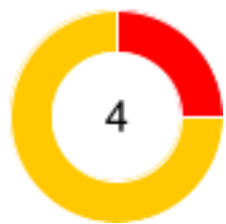
**(S)- Contact Us scenario with different set of data**

<b>FAILED</b>	<b>DURATION - 0.022 s</b>		<b>Steps</b> Total - 4 Pass - 0 Fail - 1 Skip - 3	
/ 5:23:05.068 PM // 5:23:05.090 PM /				
Contact Us Feature				

#	Step / Hook Details	Status	Duration
1	Given - Given user navigates to contact us page	FAILED	0.008 s

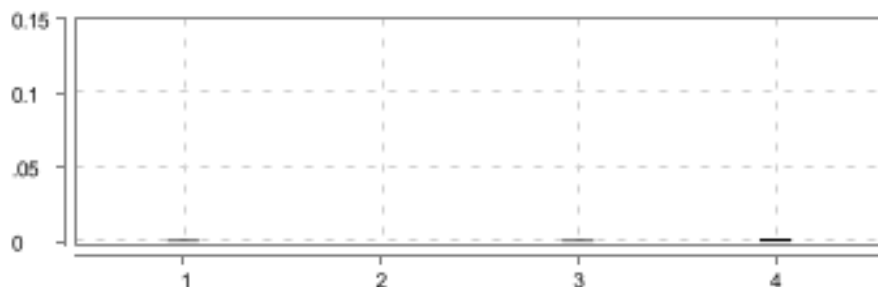
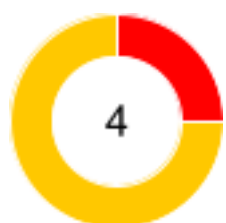
#	Step / Hook Details	Status	Duration
	Step undefined		
2	When - When user fills the form from given sheetname "contactus" and rownumber 3	SKIPPED	0.001 s
3	And - And user clicks on send button	SKIPPED	0.006 s
4	Then - Then it shows a successful message "Your message has been successfully sent to our team."	SKIPPED	0.002 s

### (S)- Contact Us scenario with different set of data

<b>FAILED</b>	DURATION - 0.017 s		<b>Steps</b> Total - 4 Pass - 0 Fail - 1 Skip - 3	
/ 5:23:05.112 PM // 5:23:05.129 PM /				
Contact Us Feature				

#	Step / Hook Details	Status	Duration
1	Given - Given user navigates to contact us page	FAILED	0.002 s
	Step undefined		
2	When - When user fills the form from given sheetname "contactus" and rownumber 4	SKIPPED	0.001 s
3	And - And user clicks on send button	SKIPPED	0.005 s
4	Then - Then it shows a successful message "Your message has been successfully sent to our team."	SKIPPED	0.001 s



### (S)- Contact Us scenario with different set of data

<b>FAILED</b>	DURATION - 0.009 s		<b>Steps</b> Total - 4 Pass - 0 Fail - 1 Skip - 3	
/ 5:23:05.161 PM // 5:23:05.170 PM /				
Contact Us Feature				

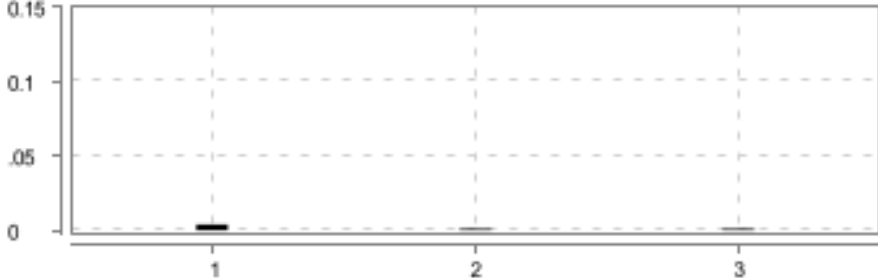

#	Step / Hook Details	Status	Duration
1	Given - Given user navigates to contact us page	FAILED	0.001 s

#	Step / Hook Details	Status	Duration
	Step undefined		
2	When - When user fills the form from given sheetname "contactus" and rownumber 5	SKIPPED	0.000 s
3	And - And user clicks on send button	SKIPPED	0.001 s
4	Then - Then it shows a successful message "Your message has been successfully sent to our team."	SKIPPED	0.002 s

**(F)- Login page feature**



<b>FAILED</b>	<b>DURATION - 0.071 s</b>	Scenarios Total - 3 Pass - 0 Fail - 3 Skip - 0		Steps Total - 11 Pass - 0 Fail - 3 Skip - 8	
/ 5:23:05.187 PM // 5:23:05.258 PM /					

**(S)- Login page title**

<b>FAILED</b>	<b>DURATION - 0.008 s</b>		Steps Total - 3 Pass - 0 Fail - 1 Skip - 2	
/ 5:23:05.189 PM // 5:23:05.197 PM /				
Login page feature				

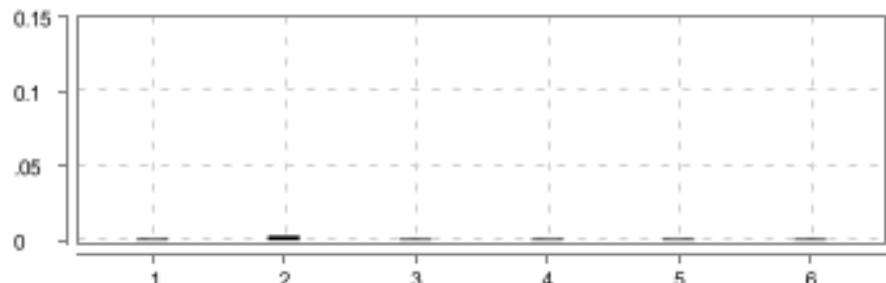
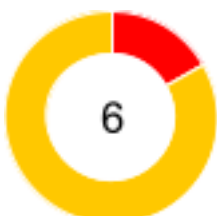
#	Step / Hook Details	Status	Duration
1	Given - Given user is on login page	FAILED	0.004 s
	Step undefined		
2	When - When user gets the title of the page	SKIPPED	0.001 s
3	Then - Then page title should be "Login - My Store"	SKIPPED	0.001 s

**(S)- Forgot Password link**

<div>FAILED</div> <div>DURATION - 0.005 s</div>		<div></div>	<div>Steps</div> <div>Total - 2</div> <div>Pass - 0</div> <div>Fail - 1</div> <div>Skip - 1</div>	<div></div>
<div>/ 5:23:05.205 PM // 5:23:05.210 PM /</div>				
<div>Login page feature</div>				

#	Step / Hook Details	Status	Duration
1	Given - Given user is on login page Step undefined	FAILED	0.002 s
2	Then - Then forgot your password link should be displayed	SKIPPED	0.001 s

**(S)- Login with correct credentials**

<div>FAILED</div> <div>DURATION - 0.012 s</div>			<div>Steps</div> <div>Total - 6</div> <div>Pass - 0</div> <div>Fail - 1</div> <div>Skip - 5</div>	
/ 5:23:05.246 PM // 5:23:05.258 PM /				
Login page feature				

#	Step / Hook Details	Status	Duration
1	Given - Given user is on login page Step undefined	FAILED	0.001 s
2	When - When user enters username "dec2020secondbatch@gmail.com"	SKIPPED	0.003 s
3	And - And user enters password "Selenium@12345"	SKIPPED	0.001 s
4	And - And user clicks on Login button	SKIPPED	0.001 s
5	Then - Then user gets the title of the page	SKIPPED	0.001 s
6	And - And page title should be "My account - My Store"	SKIPPED	0.001 s